

Swordfish NVMe Model Overview and Mapping Guide

Version: 1.2.8

ABSTRACT:

The Swordfish NVMe Model Overview and Mapping Guide defines the model to manage NVMe and NVMeoF storage systems with Redfish and Swordfish. It provides the detailed mapping information between the NVMe, NVMeoF specifications and the Redfish and Swordfish specifications.

This document has been released and approved by SNIA. The SNIA believes that the ideas, methodologies, and technologies described in this document accurately represent SNIA goals and are appropriate for widespread distribution. Suggestion for revision should be directed to http://www.snia.org/feedback.

SNIA Approved Publication

Table of Contents

USAGE	10
About SNIA	15
Acknowledgements	_
1 Abstract	
2 Scope	
2.1 Document Goals	
2.2 Audience Assumptions	18
3 Normative References	19
3.1 Overview	19
3.2 Approved references.	
3.3 References under development	
3.4 Other references	20
4 NVMe Model Overview	2
4.1 Introduction	2
4.2 Overall NVMe Subsystem Model	22
5 Example Instances.	26
5.1 Introduction.	
5.2 Simple SSD	
5.3 Complex SSD.	
5.4 Simple SSD with IP (NVMe-oF) Attach	
5.5 JBOF	
5.6 EBOF	
5.7 Opaque Array / NVMe Front End Device	
5.8 Subsystem (Fabric) Model - NVMe-oF: Fabric Attach Subsystem	38
5.9 NVMe Domain Model	40
6 Property Mapping	
6.1 Introduction.	
6.2 Property Mapping Template	
6.3 NVM subsystem	
6.4 NVM Controllers	
6.5 Admin Controller	
6.6 Discovery Controller	
6.7 IO Controller	125
6.8 Namespace	164
6.9 Endurance Group	213
6.10 NVM Set	24
6.11 Drive	27
7 Other Feature Mapping.	318
7.1 Introduction	
7.2 Firmware Update	
7.3 Security Management Protocols	
7.4 Reporting Redfish/Swordfish Service URI to NVMe Subsystem	
7.5 Mapping NVMe Command and Feature Lockdown to "ConfigurationLocked"	
7.6 Namespaces	325
7.7 Managing a Single Namespace	326

7.8 Multiple Namespace Management. 7.9 Configuring Connections.	
Appendix A: Objects without a direct mapping to the NVMe model	 330
A.1: Overview.	 330
A.2: Related Use Cases	 . 331
Appendix B: Bibliography	 . 332
B.1 Overview	 . 332
P. o. Informational references	000

List of Tables

Table 1: Revision History	13
Table 2: Contributors	16
Table 3: Approved normative references	19
Table 4: Other reference documents	. 20
Table 5: Property Mapping Template and Example	44
Table 6: Actions.#StorageController.SetEncryptionKey mapping	46
Table 7: ConfigurationLock mapping	47
Table 8: Controllers mapping	48
Table 9: Description mapping	49
Table 10: Drives mapping	50
Table 11: Identifiers mapping	50
Table 12: Identifiers.DurableNameFormat mapping	51
Table 13: Identifiers.DurableName mapping	52
Table 14: Links.Enclosures mapping	52
Table 15: Links.Enclosures@odata.count mapping	
Table 16: Links.HostingStorageSystems mapping	54
Table 17: Links.NVMeoFDiscoverySubsystems mapping	54
Table 18: Links.SimpleStorage mapping	55
Table 19: NVMeSubsystemProperties.NVMeConfigurationLockState mapping	56
Table 20: NVMeSubsystemProperties.NVMeConfigurationLockState.FirmwareCommit mapping	56
Table 21: NVMeSubsystemProperties.NVMeConfigurationLockState.FirmwareImageDownload mapping	58
Table 22: NVMeSubsystemProperties.NVMeConfigurationLockState.Lockdown mapping	. 60
Table 23: NVMeSubsystemProperties.NVMeConfigurationLockState.SecuritySend mapping	62
Table 24: NVMeSubsystemProperties.NVMeConfigurationLockState.VPDWrite mapping	63
Table 25: NVMeSubsystemProperties.MaxNamespacesSupported mapping	65
Table 26: NVMeSubsystemProperties.SharedNamespaceControllerAttachmentSupported mapping	67
Table 27: Name mapping	68
Table 28: Status.State mapping	69
Table 29: Status.Health mapping	70
Table 30: Status. Health Rollup mapping	71
Table 31: StorageControllers mapping	
Table 32: StorageGroups mapping	
Table 33: StoragePools mapping	
Table 34: TargetConfigurationLockLevel mapping	
Table 35: Volumes mapping	
Table 36: Actions.#StorageController.RunSelfTest mapping	
Table 37: Assembly mapping	
Table 38: Assembly mapping	
Table 39: CacheSummary mapping	
Table 40: ControllerRates mapping	
Table 41: Description mapping	
Table 42: FirmwareVersion mapping	
Table 43: Identifiers mapping	
Table 44: Identifiers.DurableName mapping	
Table 45: Identifiers.DurableNameFormat mapping	
Table 46: Links.AttachedVolumes mapping	
Table 47: Links.NetworkDeviceFunctions mapping	82

Table 48: Location mapping	
Table 49: Manufacturer mapping	83
Table 50: Model mapping	
Table 51: Name mapping	
Table 52: NVMeControllerProperties.ControllerType mapping	
Table 53: NVMeControllerProperties.NVMeVersion mapping	
${\bf Table~54:~NVMeController Properties. NVMeController Attributes.~Reports Name space Granularity~mapping~\dots}$	
$Table\ 55:\ NVMe Controller Properties. NVMe Controller Attributes.\ Supports SQAssociations\ Mapping\ \dots\dots\dots$	
${\bf Table~56:~NVMeController Attributes. Supports Traffic Based Keep A live~mapping~}$	
$Table\ 57:\ NVMe Controller Properties. NVMe Controller Attributes.\ Supports Exceeding Power Of Non Operational Controller Properties and Control$	State
mapping	
Table 58: NVMeControllerProperties.NVMeControllerAttributes. Supports128BitHostId mapping	
Table 59: NVMeControllerProperties.ANACharacteristics mapping	_
Table 60: NNVMeControllerProperties.ANACharacteristics mapping	93
$Table\ 61:\ NVMe Controller Properties. NVMe SMART Critical Warnings. Over all System Degraded\ mapping\ \dots .$	
Table 62: NVMeControllerProperties.NVMeSMARTCriticalWarnings.PowerBackupFailed mapping	96
Table 63: SKU mapping	96
Table 64: SpeedGbps mapping	97
Table 65: Status.Health mapping	
Table 66: Status.State mapping	
Table 67: SupportedControllerProtocols mapping	100
Table 68: SupportedDeviceProtocols mapping	
Table 69: Assembly mapping	103
Table 70: AssetTag mapping	103
Table 71: CacheSummary mapping	104
Table 72: ControllerRates mapping	104
Table 73: Description mapping	105
Table 74: FirmwareVersion mapping	105
Table 75: Identifiers mapping	106
Table 76: Identifiers.DurableName mapping	107
Table 77: Identifiers.DurableNameFormat mapping	107
Table 78: Links.AttachedVolumes mapping	108
Table 79: Links.Endpoints mapping	108
Table 80: Links.Connections mapping	
Table 81: Links.NetworkDeviceFunctions mapping	109
Table 82: Links.NVMeDiscoveredSubsystems mapping	110
Table 83: Location mapping	110
Table 84: Manufacturer mapping	111
Table 85: Model mapping	112
Table 86: Name mapping	112
Table 87: NVMeControllerProperties.ControllerType mapping	113
Table 88: NVMeControllerProperties.DiscoveryTransportServiceId mapping	114
Table 89: NVMeControllerProperties.NVMeVersion mapping	114
Table~90: NV Me Controller Properties. NV Me Controller Attributes.~Supports Traffic Based Keep Alive~mapping~.~	116
Table~91:~NVMe Controller Properties. NVMe Controller Attributes.~Supports Exceeding Power Of Non Operational Controller Properties. The properties of the	State
SupportsExceedingPowerOfNonOperationalState mapping	116
Table 92: NVMeControllerProperties.NVMeControllerAttributes. Supports128BitHostId mapping	117
Table 93: NVMeControllerProperties.MaxQueueSize mapping	117
Table 94: NVMeControllerProperties.NVMeSMARTCriticalWarnings. OverallSubsystemsDegraded mapping	118
Table 95: NVMeControllerProperties.NVMeSMARTCriticalWarnings. SpareCapacityWornOut mapping	119
Table 66. NVMcController Proporties NVMcSMAPTCritical Warnings Dower Redun Foiled mapping	100

Table 97: Status. Health mapping	120
Table 98: Status.State mapping	121
Table 99: SupportedControllerProtocols mapping	122
Table 100: SupportedDeviceProtocols mapping	122
Table 101: Actions.#StorageController.RunSelfTest mapping	124
Table 102: Assembly mapping	125
Table 103: Assembly mapping	126
Table 104: CacheSummary mapping	126
Table 105: ControllerRates mapping	127
Table 106: Description mapping	127
Table 107: FirmwareVersion mapping	128
Table 108: Identifiers mapping	129
Table 109: Identifiers.DurableName mapping	129
Table 110: Identifiers.DurableNameFormat mapping	130
Table 111: Links.AttachedVolumes mapping	
Table 112: Links.Endpoints mapping	
Table 113: Links.Connections mapping	132
Table 114: Links.NetworkDeviceFunctions mapping	132
Table 115: Location mapping	133
Table 116: Manufacturer mapping	133
Table 117: Model mapping	134
Table 118: Name mapping	135
Table 119: NVMeControllerProperties.ControllerType mapping	
Table 120: NVMeControllerProperties.NVMeVersion mapping	136
Table 121: NVMeControllerProperties.NVMeControllerAttributes.ReportsUUIDList mapping	
Table 122: SupportsSQAssociations mapping	138
Table 123: NVMeControllerProperties.NVMeControllerAttributes	
Table 124: NVMeControllerProperties.NVMeControllerAttributes	
Table 125: SupportsTrafficBasedKeepAlive mapping	140
Table 126: NVMeControllerProperties.NVMeControllerAttributes	141
Table 127: NVMeControllerProperties.NVMeControllerAttributes	
$Table\ {\tt 128: NVMeController Properties. NVMeController Attributes. Supports Read Recovery Levels \ \dots $	
Table 129: NVMeControllerProperties.NVMeControllerAttributes.SupportsNVMSets	143
Table 130: SupportsExceedingPowerOfNonOperationalState	
Table 131: Supports128BitHostId	
Table 132: NVMeControllerProperties.MaxQueueSize mapping	
Table 133: NNVMeControllerProperties.ANACharacteristics mapping	
Table 134: NNVMeControllerProperties.ANACharacteristics.AccessState mapping	
Table 135: NNVMeControllerProperties.ANACharacteristics.Volume mapping	
$Table\ 136:\ NNVMeController Properties. NVMeSMART Critical Warnings. PRM unreliable\ mapping\ \dots\dots\dots\dots$	152
Table 137: NVMeSMARTCriticalWarnings.PowerBackupFailed	
$Table~138:~NVMeController Properties. NVMeSMART Critical Warnings. Media In Read Only~mapping~\dots \dots $	154
Table 139: OverallSystemDegraded mapping	
$Table\ 140:\ NVMe Controller Properties. NVMe SMART Critical Warnings.\ Spare Capacity Worn Out\\ \dots \dots$	
Table 141: PCIeInterface.PCIeType mapping	
Table 142: PCIeInterface.MaxPCIeType mapping	
Table 143: PCIeInterface.LanesInUse mapping	
Table 144: PCIeInterface.MaxLanes mapping	
Table 145: Ports mapping	
Table 146: SKU mapping	159
Table 147: SpeedGhps mapping	160

	. 160
Table 149: SupportedControllerProtocols mapping	. 161
Table 150: SupportedDeviceProtocols mapping	. 163
Table 151: BlockSizeBytes mapping	. 163
Table 152: ALUA.ANAGroupID mapping	. 165
Table 153: BlockSizeBytes mapping	. 166
Table 154: Capacity.Data.ConsumedBytes mapping	. 167
Table 155: Capacity.Data.ProvisionedBytes mapping	. 169
Table 156: Capacity.Data.AllocatedBytes mapping	. 170
Table 157: Capacity.Metadata.AllocatedBytes mapping	. 171
Table 158: CapacitySources mapping	. 173
Table 159: Description mapping	. 173
Table 160: DisplayName mapping	. 174
Table 161: Identifiers mapping	. 175
Table 162: Identifiers.DurableName mapping	. 176
Table 163: Identifiers.DurableNameFormat mapping	
Table 164: InitializeMethod mapping	. 178
Table 165: Links.Controllers	. 179
Table 166: Links.Drives mapping	. 179
Table 167: LogicalUnitNumber mapping	
Table 168: MaxBlockSizeBytes mapping	. 181
Table 169: Name mapping	
Table 170: NVMeNamespaceProperties.NamespaceId mapping	
Table 171: NVMeNamespaceProperties.IsBootCapable mapping	
Table 172: NVMeNamespaceProperties.IsShareable mapping	. 185
Table 173: NVMeNamespaceProperties.NamespaceFeatures.Table:	
NI/MaNayaanaaa Duun asti ay Nassaanaa Eastanaa Talla.	
NVMeNamespaceProperties.NamespaceFeatures.Table:	
NVMeNamespaceProperties.NamespaceFeatures.SupportsNGUIDReuse mapping	
NVMeNamespaceProperties.NamespaceFeatures.SupportsNGUIDReuse mapping	. 187
NVMeNamespaceProperties.NamespaceFeatures.SupportsNGUIDReuse mapping	. 187 . 188
NVMeNamespaceProperties.NamespaceFeatures.SupportsNGUIDReuse mapping	. 187 . 188 . 189
NVMeNamespaceProperties.NamespaceFeatures.SupportsNGUIDReuse mapping	. 187 . 188 . 189 . 190
NVMeNamespaceProperties.NamespaceFeatures.SupportsNGUIDReuse mapping	. 187. 188. 189. 190. 192
NVMeNamespaceProperties.NamespaceFeatures.SupportsNGUIDReuse mapping	. 187 . 188 . 189 . 190 . 192 . 193
NVMeNamespaceProperties.NamespaceFeatures.SupportsNGUIDReuse mapping	. 187 . 188 . 189 . 190 . 192 . 193 . 195
NVMeNamespaceProperties.NamespaceFeatures.SupportsNGUIDReuse mapping Table 174: NVMeNamespaceProperties.NamespaceFeatures. SupportsAtomicTransactionSize Table 175: NVMeNamespaceProperties.NamespaceFeatures. SupportsIOPerformanceHints Table 176: NVMeNamespaceProperties.LBAFormat.LBAFormatType mapping Table 177: TBL_nn: NVMeNamespaceProperties.LBAFormat.RelativePerformance mapping Table 178: TBL_nn: NVMeNamespaceProperties.LBAFormat.LBADataSizeBytes mapping Table 179: TBL_nn: NVMeNamespaceProperties.LBAFormat.LBAMetaDataSizeBytes mapping Table 180: NVMeNamespaceProperties.MetadataTransferredAtEndOfDataLBA mapping Table 181: NVMeNamespaceProperties.NVMeVersion mapping	. 187 . 188 . 189 . 190 . 192 . 193 . 195 . 197
NVMeNamespaceProperties.NamespaceFeatures.SupportsNGUIDReuse mapping Table 174: NVMeNamespaceProperties.NamespaceFeatures. SupportsAtomicTransactionSize Table 175: NVMeNamespaceProperties.NamespaceFeatures. SupportsIOPerformanceHints Table 176: NVMeNamespaceProperties.LBAFormat.LBAFormatType mapping Table 177: TBL_nn: NVMeNamespaceProperties.LBAFormat.RelativePerformance mapping Table 178: TBL_nn: NVMeNamespaceProperties.LBAFormat.LBADataSizeBytes mapping Table 179: TBL_nn: NVMeNamespaceProperties.LBAFormat.LBAMetaDataSizeBytes mapping Table 180: NVMeNamespaceProperties.MetadataTransferredAtEndOfDataLBA mapping Table 181: NVMeNamespaceProperties.NVMeVersion mapping Table 182: OptimumIOSizeBytes mapping	. 187 . 188 . 189 . 190 . 192 . 193 . 195 . 197
NVMeNamespaceProperties.NamespaceFeatures.SupportsNGUIDReuse mapping Table 174: NVMeNamespaceProperties.NamespaceFeatures. SupportsAtomicTransactionSize Table 175: NVMeNamespaceProperties.NamespaceFeatures. SupportsIOPerformanceHints Table 176: NVMeNamespaceProperties.LBAFormat.LBAFormatType mapping Table 177: TBL_nn: NVMeNamespaceProperties.LBAFormat.RelativePerformance mapping Table 178: TBL_nn: NVMeNamespaceProperties.LBAFormat.LBADataSizeBytes mapping Table 179: TBL_nn: NVMeNamespaceProperties.LBAFormat.LBAMetaDataSizeBytes mapping Table 180: NVMeNamespaceProperties.MetadataTransferredAtEndOfDataLBA mapping Table 181: NVMeNamespaceProperties.NVMeVersion mapping Table 182: OptimumIOSizeBytes mapping Table 183: OptimumIOSizeBytes mapping	. 187 . 188 . 189 . 190 . 192 . 193 . 195 . 197 200
NVMeNamespaceProperties.NamespaceFeatures.SupportsNGUIDReuse mapping Table 174: NVMeNamespaceProperties.NamespaceFeatures. SupportsAtomicTransactionSize Table 175: NVMeNamespaceProperties.NamespaceFeatures. SupportsIOPerformanceHints Table 176: NVMeNamespaceProperties.LBAFormat.LBAFormatType mapping Table 177: TBL_nn: NVMeNamespaceProperties.LBAFormat.RelativePerformance mapping Table 178: TBL_nn: NVMeNamespaceProperties.LBAFormat.LBADataSizeBytes mapping Table 179: TBL_nn: NVMeNamespaceProperties.LBAFormat.LBAMetaDataSizeBytes mapping Table 180: NVMeNamespaceProperties.MetadataTransferredAtEndOfDataLBA mapping Table 181: NVMeNamespaceProperties.NVMeVersion mapping Table 182: OptimumIOSizeBytes mapping Table 183: OptimumIOSizeBytes mapping Table 184: Status.State mapping	. 187 . 188 . 189 . 190 . 192 . 193 . 195 . 197 200 203 205
NVMeNamespaceProperties.NamespaceFeatures.SupportsNGUIDReuse mapping Table 174: NVMeNamespaceProperties.NamespaceFeatures. SupportsAtomicTransactionSize Table 175: NVMeNamespaceProperties.NamespaceFeatures. SupportsIOPerformanceHints Table 176: NVMeNamespaceProperties.LBAFormat.LBAFormatType mapping Table 177: TBL_nn: NVMeNamespaceProperties.LBAFormat.RelativePerformance mapping Table 178: TBL_nn: NVMeNamespaceProperties.LBAFormat.LBADataSizeBytes mapping Table 179: TBL_nn: NVMeNamespaceProperties.LBAFormat.LBAMetaDataSizeBytes mapping Table 180: NVMeNamespaceProperties.MetadataTransferredAtEndOfDataLBA mapping Table 181: NVMeNamespaceProperties.NVMeVersion mapping Table 182: OptimumIOSizeBytes mapping Table 183: OptimumIOSizeBytes mapping Table 184: Status.State mapping Table 185: Status.Health mapping	. 187 . 188 . 189 . 190 . 193 . 195 . 197 200 203 205 206
NVMeNamespaceProperties.NamespaceFeatures.SupportsNGUIDReuse mapping Table 174: NVMeNamespaceProperties.NamespaceFeatures. SupportsAtomicTransactionSize Table 175: NVMeNamespaceProperties.NamespaceFeatures. SupportsIOPerformanceHints Table 176: NVMeNamespaceProperties.LBAFormat.LBAFormatType mapping Table 177: TBL_nn: NVMeNamespaceProperties.LBAFormat.RelativePerformance mapping Table 178: TBL_nn: NVMeNamespaceProperties.LBAFormat.LBADataSizeBytes mapping Table 179: TBL_nn: NVMeNamespaceProperties.LBAFormat.LBAMetaDataSizeBytes mapping Table 180: NVMeNamespaceProperties.MetadataTransferredAtEndOfDataLBA mapping Table 181: NVMeNamespaceProperties.NVMeVersion mapping Table 182: OptimumIOSizeBytes mapping Table 183: OptimumIOSizeBytes mapping Table 184: Status.State mapping Table 185: Status.Health mapping Table 186: Status.HealthRollup mapping	. 187 . 188 . 189 . 190 . 192 . 193 . 195 . 197 200 203 205 206 208
NVMeNamespaceProperties.NamespaceFeatures.SupportsNGUIDReuse mapping Table 174: NVMeNamespaceProperties.NamespaceFeatures. SupportsIOPerformanceHints Table 175: NVMeNamespaceProperties.NamespaceFeatures. SupportsIOPerformanceHints Table 176: NVMeNamespaceProperties.LBAFormat.LBAFormatType mapping Table 177: TBL_nn: NVMeNamespaceProperties.LBAFormat.RelativePerformance mapping Table 178: TBL_nn: NVMeNamespaceProperties.LBAFormat.LBADataSizeBytes mapping Table 179: TBL_nn: NVMeNamespaceProperties.LBAFormat.LBAMetaDataSizeBytes mapping Table 180: NVMeNamespaceProperties.MetadataTransferredAtEndOfDataLBA mapping Table 181: NVMeNamespaceProperties.NVMeVersion mapping Table 182: OptimumIOSizeBytes mapping Table 183: OptimumIOSizeBytes mapping Table 184: Status.State mapping Table 185: Status.Health mapping Table 186: Status.Health mapping Table 187: StorageGroups mapping	. 187 . 188 . 189 . 190 . 192 . 193 . 195 . 197 200 203 205 206 208
NVMeNamespaceProperties.NamespaceFeatures.SupportsNGUIDReuse mapping Table 174: NVMeNamespaceProperties.NamespaceFeatures. SupportsAtomicTransactionSize Table 175: NVMeNamespaceProperties.NamespaceFeatures. SupportsIOPerformanceHints Table 176: NVMeNamespaceProperties.LBAFormat.LBAFormatType mapping Table 177: TBL_nn: NVMeNamespaceProperties.LBAFormat.RelativePerformance mapping Table 178: TBL_nn: NVMeNamespaceProperties.LBAFormat.LBADataSizeBytes mapping Table 179: TBL_nn: NVMeNamespaceProperties.LBAFormat.LBAMetaDataSizeBytes mapping Table 180: NVMeNamespaceProperties.MetadataTransferredAtEndOfDataLBA mapping Table 181: NVMeNamespaceProperties.NVMeVersion mapping Table 182: OptimumIOSizeBytes mapping Table 183: OptimumIOSizeBytes mapping Table 184: Status.State mapping Table 185: Status.Health mapping Table 186: Status.HealthRollup mapping Table 187: StorageGroups mapping Table 188: WriteCachePolicy mapping	. 187 . 188 . 189 . 190 . 193 . 195 . 197 200 203 205 206 208 209
NVMeNamespaceProperties.NamespaceFeatures.SupportsNGUIDReuse mapping Table 174: NVMeNamespaceProperties.NamespaceFeatures. SupportsAtomicTransactionSize Table 175: NVMeNamespaceProperties.NamespaceFeatures. SupportsIOPerformanceHints Table 176: NVMeNamespaceProperties.LBAFormat.LBAFormatType mapping Table 177: TBL_nn: NVMeNamespaceProperties.LBAFormat.RelativePerformance mapping Table 178: TBL_nn: NVMeNamespaceProperties.LBAFormat.LBADataSizeBytes mapping Table 179: TBL_nn: NVMeNamespaceProperties.LBAFormat.LBAMetaDataSizeBytes mapping Table 180: NVMeNamespaceProperties.MetadataTransferredAtEndOfDataLBA mapping Table 181: NVMeNamespaceProperties.NVMeVersion mapping Table 182: OptimumIOSizeBytes mapping Table 183: OptimumIOSizeBytes mapping Table 184: Status.State mapping Table 185: Status.Health mapping Table 186: Status.HealthRollup mapping Table 187: StorageGroups mapping Table 188: WriteCachePolicy mapping Table 189: AllocatedPools mapping	. 187 . 188 . 189 . 190 . 193 . 195 . 197 200 203 205 206 208 209 . 210
NVMeNamespaceProperties.NamespaceFeatures.SupportsNGUIDReuse mapping Table 174: NVMeNamespaceProperties.NamespaceFeatures. SupportsAtomicTransactionSize Table 175: NVMeNamespaceProperties.NamespaceFeatures. SupportsIOPerformanceHints Table 176: NVMeNamespaceProperties.LBAFormat.LBAFormatType mapping Table 177: TBL_nn: NVMeNamespaceProperties.LBAFormat.RelativePerformance mapping Table 178: TBL_nn: NVMeNamespaceProperties.LBAFormat.LBADataSizeBytes mapping Table 179: TBL_nn: NVMeNamespaceProperties.LBAFormat.LBAMetaDataSizeBytes mapping Table 180: NVMeNamespaceProperties.MetadataTransferredAtEndOfDataLBA mapping Table 181: NVMeNamespaceProperties.NVMeVersion mapping Table 182: OptimumIOSizeBytes mapping Table 183: OptimumIOSizeBytes mapping Table 184: Status.State mapping Table 185: Status.Health mapping Table 186: Status.Health mapping Table 187: StorageGroups mapping Table 188: WriteCachePolicy mapping Table 189: AllocatedPools mapping Table 190: Capacity.Data.AllocatedBytes mapping	. 187 . 188 . 190 . 192 . 193 . 195 . 197 200 203 205 206 208 209 . 210 . 211
NVMeNamespaceProperties.NamespaceFeatures.SupportsNGUIDReuse mapping Table 174: NVMeNamespaceProperties.NamespaceFeatures. SupportsAtomicTransactionSize Table 175: NVMeNamespaceProperties.NamespaceFeatures. SupportsIOPerformanceHints Table 176: NVMeNamespaceProperties.LBAFormat.LBAFormatType mapping Table 177: TBL_nn: NVMeNamespaceProperties.LBAFormat.RelativePerformance mapping Table 178: TBL_nn: NVMeNamespaceProperties.LBAFormat.LBADataSizeBytes mapping Table 179: TBL_nn: NVMeNamespaceProperties.LBAFormat.LBAMetaDataSizeBytes mapping Table 180: NVMeNamespaceProperties.MetadataTransferredAtEndOfDataLBA mapping Table 181: NVMeNamespaceProperties.NVMeVersion mapping Table 182: OptimumIOSizeBytes mapping Table 183: OptimumIOSizeBytes mapping Table 184: Status.State mapping Table 185: Status.Health mapping Table 186: Status.Health mapping Table 187: StorageGroups mapping Table 188: WriteCachePolicy mapping Table 189: AllocatedPools mapping Table 190: Capacity.Data.AllocatedBytes mapping Table 191: Capacity.Data.ConsumedBytes mapping	. 187 . 188 . 189 . 190 . 193 . 195 . 197 200 203 205 206 208 209 . 210 . 211 . 212
NVMeNamespaceProperties.NamespaceFeatures.SupportsNGUIDReuse mapping Table 174: NVMeNamespaceProperties.NamespaceFeatures. SupportsAtomicTransactionSize Table 175: NVMeNamespaceProperties.NamespaceFeatures. SupportsIOPerformanceHints Table 176: NVMeNamespaceProperties.LBAFormat.LBAFormatType mapping Table 177: TBL_nn: NVMeNamespaceProperties.LBAFormat.RelativePerformance mapping Table 178: TBL_nn: NVMeNamespaceProperties.LBAFormat.LBADataSizeBytes mapping Table 179: TBL_nn: NVMeNamespaceProperties.LBAFormat.LBAMetaDataSizeBytes mapping Table 180: NVMeNamespaceProperties.MetadataTransferredAtEndOfDataLBA mapping Table 181: NVMeNamespaceProperties.NVMeVersion mapping Table 182: OptimumIOSizeBytes mapping Table 183: OptimumIOSizeBytes mapping Table 184: Status.State mapping Table 185: Status.Health mapping Table 186: Status.Health mapping Table 187: StorageGroups mapping Table 189: AllocatedPools mapping Table 190: Capacity.Data.AllocatedBytes mapping Table 191: Capacity.Data.ConsumedBytes mapping Table 192: CapacitySources mapping	. 187 . 188 . 189 . 190 . 192 . 193 . 195 . 197 200 203 205 206 208 209 . 210 . 211 . 212 . 212
NVMeNamespaceProperties.NamespaceFeatures.SupportsNGUIDReuse mapping Table 174: NVMeNamespaceProperties.NamespaceFeatures. SupportsAtomicTransactionSize Table 175: NVMeNamespaceProperties.NamespaceFeatures. SupportsIOPerformanceHints Table 176: NVMeNamespaceProperties.LBAFormat.LBAFormatType mapping Table 177: TBL_nn: NVMeNamespaceProperties.LBAFormat.RelativePerformance mapping Table 178: TBL_nn: NVMeNamespaceProperties.LBAFormat.LBADataSizeBytes mapping Table 179: TBL_nn: NVMeNamespaceProperties.LBAFormat.LBAMetaDataSizeBytes mapping Table 180: NVMeNamespaceProperties.MetadataTransferredAtEndOfDataLBA mapping Table 181: NVMeNamespaceProperties.NVMeVersion mapping Table 182: OptimumIOSizeBytes mapping Table 183: OptimumIOSizeBytes mapping Table 184: Status.State mapping Table 185: Status.Health mapping Table 186: Status.Health mapping Table 187: StorageGroups mapping Table 189: AllocatedPools mapping Table 190: Capacity.Data.AllocatedBytes mapping Table 191: Capacity.Data.ConsumedBytes mapping Table 192: CapacitySources mapping Table 193: CapacitySources mapping	. 187 . 188 . 189 . 190 . 192 . 193 . 195 . 197 200 203 205 206 208 209 . 210 . 211 . 212 . 214 . 215
NVMeNamespaceProperties.NamespaceFeatures.SupportsNGUIDReuse mapping Table 174: NVMeNamespaceProperties.NamespaceFeatures. SupportsAtomicTransactionSize Table 175: NVMeNamespaceProperties.NamespaceFeatures. SupportsIOPerformanceHints Table 176: NVMeNamespaceProperties.LBAFormat.LBAFormatType mapping Table 177: TBL_nn: NVMeNamespaceProperties.LBAFormat.RelativePerformance mapping Table 178: TBL_nn: NVMeNamespaceProperties.LBAFormat.LBADataSizeBytes mapping Table 179: TBL_nn: NVMeNamespaceProperties.LBAFormat.LBAMetaDataSizeBytes mapping Table 180: NVMeNamespaceProperties.MetadataTransferredAtEndOfDataLBA mapping Table 181: NVMeNamespaceProperties.NVMeVersion mapping Table 182: OptimumIOSizeBytes mapping Table 183: OptimumIOSizeBytes mapping Table 184: Status.State mapping Table 185: Status.Health mapping Table 186: Status.Health mapping Table 187: StorageGroups mapping Table 188: WriteCachePolicy mapping Table 189: AllocatedPools mapping Table 190: Capacity.Data.AllocatedBytes mapping Table 191: Capacity.Data.ConsumedBytes mapping Table 192: CapacitySources mapping Table 193: CapacitySources mapping Table 194: Description mapping	. 187 . 188 . 189 . 190 . 193 . 195 . 197 200 203 205 206 208 209 . 210 . 211 . 212 . 214 . 215 . 216
NVMeNamespaceProperties.NamespaceFeatures.SupportsNGUIDReuse mapping Table 174: NVMeNamespaceProperties.NamespaceFeatures. SupportsAtomicTransactionSize Table 175: NVMeNamespaceProperties.NamespaceFeatures. SupportsIOPerformanceHints Table 176: NVMeNamespaceProperties.LBAFormat.LBAFormatType mapping Table 177: TBL_nn: NVMeNamespaceProperties.LBAFormat.RelativePerformance mapping Table 178: TBL_nn: NVMeNamespaceProperties.LBAFormat.LBADataSizeBytes mapping Table 179: TBL_nn: NVMeNamespaceProperties.LBAFormat.LBAMetaDataSizeBytes mapping Table 180: NVMeNamespaceProperties.MetadataTransferredAtEndOfDataLBA mapping Table 181: NVMeNamespaceProperties.NVMeVersion mapping Table 182: OptimumIOSizeBytes mapping Table 183: OptimumIOSizeBytes mapping Table 184: Status.State mapping Table 185: Status.Health mapping Table 186: Status.Health mapping Table 187: StorageGroups mapping Table 189: AllocatedPools mapping Table 190: Capacity.Data.AllocatedBytes mapping Table 191: Capacity.Data.ConsumedBytes mapping Table 192: CapacitySources mapping Table 193: CapacitySources mapping	. 187 . 188 . 189 . 190 . 192 . 193 . 195 . 197 200 203 205 206 208 209 . 210 . 211 . 212 . 212 . 214 . 215 . 217

Table 197: NVMeProperties.NVMePoolType	. 219
$Table\ 198:\ NVMe Endurance Group Properties. Predicted Media Life Left Percent\ mapping\ \dots \dots$. 219
$Table\ 199:\ NVMe Endurance Group Properties. End Grp Lifetime. Percent Used\ mapping\$	
$Table\ {\bf 200:}\ NVMe Endurance Group Properties. End Grp Lifetime. Endurance Estimate\ mapping\ \dots \dots$	
Table 201: NVMeEnduranceGroupProperties.EndGrpLifetime.DataUnitsRead mapping	
$Table \ {\tt 202:} \ NVMe Endurance Group Properties. End Grp Lifetime. Data Units Written \ mapping \ \dots $. 223
$Table~ \textbf{203:}~NVMe Endurance Group Properties. End Grp Lifetime. Media Units Written~ mapping~ \dots \dots$	
$Table~ \textbf{204:}~NVMe Endurance Group Properties. End Grp Lifetime. Host Read Command Count~ mapping~ \dots \dots \dots \dots \\$	228
$Table~{\bf 205: NVMeEnduranceGroupProperties. EndGrpLifetime. HostWriteCommandCount~mapping~\dots$	230
$Table~{\bf 206:}~NV Me Endurance Group Properties. End GrpLifetime~Media And Data Integrity Error Count~mapping~.~.$	
$Table~{\bf 207}: NVMe Endurance Group Properties. End Grp Lifetime.~Error Information Log Entry Count~mapping~\dots~$. 233
Table 208: NVMeSetProperties.SetIdentifier	
Table 209: NVMeSetProperties.OptimalWriteSizeBytes mapping	. 235
Table 210: NVMeSetProperties.EnduranceGroupIdentifier mapping	. 236
Table 211: NVMeSetProperties.Random4kReadTypicalNanoSeconds mapping	. 236
Table 212: Status. Health mapping	. 237
Table 213: Status.State mapping	238
Table 214: AllocatedVolumes mapping	. 239
Table 215: Capacity.Data.AllocatedBytes mapping	. 239
Table 216: Capacity.Data.ConsumedBytes mapping	240
Table 217: CapacitySources mapping	
Table 218: CapacitySources@odata.count mapping	
Table 219: Description mapping	244
Table 220: Links.OwningStorageResource mapping	
Table 221: Name mapping	
Table 222: NVMeProperties.NVMePoolType	
$Table~ {\bf 223: NVMeEndurance Group Properties. Predicted Media Life Left Percent~ mapping~$	
Table 224: NVMeEnduranceGroupProperties.EndGrpLifetime.PercentUsed mapping	
Table 225: NVMeEnduranceGroupProperties.EndGrpLifetime.EnduranceEstimate mapping	
Table 226: NVMeEnduranceGroupProperties.EndGrpLifetime.DataUnitsRead mapping	
Table 227: NVMeEnduranceGroupProperties.EndGrpLifetime.DataUnitsWritten mapping	
Table 228: NVMeEnduranceGroupProperties.EndGrpLifetime.MediaUnitsWritten mapping	
$Table~ \textbf{229:}~NVMe Endurance Group Properties. End Grp Lifetime. Host Read Command Count~mapping~\dots\\\dots\\\dots$	_
Table 230: NVMeEnduranceGroupProperties.EndGrpLifetime.HostWriteCommandCount mapping	
$Table\ {\bf 231:}\ NVMe Endurance Group Properties. End Grp Lifetime.\ Media And Data Integrity Error Count\ mapping\ .\ .$	
$Table~{\bf 232:}~NVMe Endurance Group Properties. End Grp Lifetime.~Error Information Log Entry Count~~$	
Table 233: NVMeSetProperties.SetIdentifier	
Table 234: NVMeSetProperties.OptimalWriteSizeBytes mapping	
Table 235: NVMeSetProperties.EnduranceGroupIdentifier mapping	
Table 236: NVMeSetProperties.Random4kReadTypicalNanoSeconds mapping	
Table 237: NVMeSetProperties.UnallocatedNVMNamespaceCapacityBytes mapping	
Table 238: Status.State mapping	
Table 239: Status. Health mapping	
Table 240: ANAGroupID mapping	
Table 241: FirmwareImages mapping	
Table 242: TotalDomainCapacityBytesmapping	
Table 243: UnallocatedDomainCapacityBytes	
Table 244: MaximumCapacityPerEnduranceGroupBytes	
Table 245: MaxNamespacesSupportedPerController	
Table 246: Actions.#Drive.Reset mapping	
Table 247: Actions #Drive SecureFree mapping	260

Table 248: Assembly.BinaryDataURI mapping	270
Table 249: BlockSizeBytes mapping	272
Table 250: CapableSpeedGpbs mapping	274
Table 251: CapacityBytes for single namespace mapping	275
Table 252: CapacityBytes for multiple namespace mapping	276
Table 253: ConfigurationLock mapping	277
Table 254: Description mapping	278
Table 255: EncryptionAbility mapping	279
Table 256: EncryptionStatus mapping	279
Table 257: FailurePredicted mapping	281
Table 258: Identifiers mapping	282
Table 259: Identifiers.DurableNameFormat mapping	282
Table 260: Identifiers.DurableName mapping	283
Table 261: IndicatorLED mapping	284
Table 262: Links.Volume mapping	284
Table 263: Links.Volumes@odata.count mapping	285
Table 264: Location mapping	286
Table 265: LocationIndicatorActive mapping	286
Table 266: Manufacturer mapping	287
Table 267: MediaType mapping	287
Table 268: Metrics mapping	288
Table 269: Model mapping	288
Table 270: Multipath mapping	289
Table 271: Name mapping	290
Table 272: NegotiatedSpeedGbps mapping	290
Table 273: NVMe.NVMeConfigurationLockState mapping	291
Table 274: NVMe.NVMeConfigurationLockState.FirmwareCommit mapping	292
Table 275: NVMe.NVMeConfigurationLockState.FirmwareImageDownload mapping	293
Table 276: NVMe.NVMeConfigurationLockState.Lockdown mapping	294
Table 277: NVMe.NVMeConfigurationLockState.SecuritySend mapping	
Table 278: NVMe.NVMeConfigurationLockState.VPDWrite mapping	
Table 279: PhysicalLocation.Info mapping	
Table 280: PhysicalLocation.InfoFormat mapping	
Table 281: PhysicalLocation.PartLocation mapping	
Table 282: PredictedMediaLifetLeftPercent mapping	306
Table 283: Protocol mapping	
Table 284: Revision mapping	
Table 285: RotationSpeedRPM mapping	307
Table 286: SKU mapping	308
Table 287: SerialNumber mapping	
Table 288: Status.State mapping	310
Table 289: Status.Health mapping	
Table 290: StatusIndicator mapping	
Table 291: TargetConfigurationLockLevel mapping	
Table 292: WriteCacheEnabled mapping	313
Table 202: Additional parameters	215

Table of Figures

Figure 1: Subsystem model	. 24
Figure 2: NVMe-oF Subsystem Model	. 25
Figure 3: Simple SSD instance diagram	
Figure 4: Simple SSD mockup example	. 28
Figure 5: Complex SSD Model	
Figure 6: Complex SSD Model	
Figure 7: Simple IP-attached SSD	. 31
Figure 8: Simple IP-attached SSD mockup	. 32
Figure 9: JBOF configuration controller object	. 33
Figure 10: Full JBOF system	. 33
Figure 11: JBOF system instance	. 34
Figure 12: Full EBOF system	. 35
Figure 13: EBOF system instance	. 36
Figure 14: Opaque array example	. 37
Figure 15: Sample opque system instance	. 38
Figure 16: NVMe-OF subsystem example	. 39
Figure 17: NVMe-oF system instance	40
Figure 18: NVMe Domains example	. 41
Figure 19: NVMe-oF system instance	
Figure 20: Domain Members	262

USAGE

Copyright (c) 2016 - 2025 Storage Networking Industry Association. All rights reserved. All other trademarks or registered trademarks are the property of their respective owners.

Storage Networking Industry Association (SNIA) hereby grants permission for individuals to use this document for personal use only, and for corporations and other business entities to use this document for internal use only (including internal copying, distribution, and display) provided that:

- 1. Any text, diagram, chart, table or definition reproduced must be reproduced in its entirety with no alteration, and,
- 2. Any document, printed or electronic, in which material from this document (or any portion hereof) is reproduced must acknowledge SNIA copyright on that material, and must credit SNIA for granting permission for its reuse.

Other than as explicitly provided above, you may not make any commercial use of this document, or any portion thereof, or distribute this document to third parties. All rights not explicitly granted are expressly

reserved to SNIA.

Permission to use this document for purposes other than those enumerated above may be requested by emailing tcmd@snia.org. Please include the identity of the requesting individual and/or company and a brief description of the purpose, nature, and scope of the requested use.

All code fragments, scripts, data tables, and sample code in this SNIA document are made available under the following license:

BSD 3-Clause Software License

Copyright (c) 2025, Storage Networking Industry Association.

Redistribution and use in source and binary forms, with or without modification, are permitted provided that the following conditions are met:

- Redistributions of source code must retain the above copyright notice, this list of conditions and the following disclaimer.
- Redistributions in binary form must reproduce the above copyright notice, this list of conditions
 and the following disclaimer in the documentation and/or other materials provided with the
 distribution.
- Neither the name of Storage Networking Industry Association nor the names of its contributors
 may be used to endorse or promote products derived from this software without specific prior
 written permission.

THIS SOFTWARE IS PROVIDED BY THE COPYRIGHT HOLDERS AND CONTRIBUTORS "AS IS" AND ANY EXPRESS OR IMPLIED WARRANTIES, INCLUDING, BUT NOT LIMITED TO, THE IMPLIED WARRANTIES OF MERCHANTABILITY AND FITNESS FOR A PARTICULAR PURPOSE ARE DISCLAIMED. IN NO EVENT SHALL THE COPYRIGHT OWNER OR CONTRIBUTORS BE LIABLE FOR ANY DIRECT, INDIRECT, INCIDENTAL, SPECIAL, EXEMPLARY, OR CONSEQUENTIAL DAMAGES (INCLUDING, BUT NOT LIMITED TO, PROCUREMENT OF SUBSTITUTE GOODS OR SERVICES; LOSS OF USE, DATA, OR PROFITS; OR BUSINESS INTERRUPTION) HOWEVER CAUSED AND ON ANY THEORY OF LIABILITY, WHETHER IN CONTRACT, STRICT LIABILITY, OR TORT (INCLUDING NEGLIGENCE OR OTHERWISE) ARISING IN ANY WAY OUT OF THE USE OF THIS SOFTWARE, EVEN IF ADVISED OF THE POSSIBILITY OF SUCH DAMAGE.

DISCLAIMER

The information contained in this publication is subject to change without notice. SNIA makes no warranty of any kind with regard to this publication, including, but not limited to, the implied warranties of merchantability and fitness for a particular purpose. The SNIA shall not be liable for errors contained herein or for incidental or consequential damages in connection with the furnishing, performance, or use.

Suggestions for revisions should be directed to http://www.snia.org/feedback/.

Current Revision

SNIA is actively engaged in expanding and refining the Swordfish documentation. The most current revision can be found on the SNIA web site at https://www.snia.org/tech_activities/standards/curr_standards/swordfish.

Contact SNIA

Current SNIA practice is to make updates and other information available through their web site at http://www.snia.org.

FEEDBACK AND INTERPRETATIONS

Requests for interpretation, suggestions for improvement and addenda, or defect reports are welcome. They should be sent via the SNIA Feedback Portal at http://www.snia.org/feedback/ or by mail to SNIA, 5201 Great America Parkway, Suite 320, Santa Clara, CA 95054, USA.

INTENDED AUDIENCE

This document is intended for use by individuals and companies engaged in storage management.

VERSIONING POLICY

This document is versioned material. Versioned material shall have a three-level revision identifier, comprised of a version number 'v', a release number 'r' and an errata number 'e'. Future publications of this document are subject to specific constraints on the scope of change that is permissible from one revision to the next and the degree of interoperability and backward compatibility that should be assumed between products designed to this standard. This versioning policy applies to all SNIA Swordfish versioned materials.

Version Number: Versioned material having version number 'v' shall be backwards compatible with all of revisions of that material that have the same version number 'v'. There is no assurance of interoperability or backward compatibility between revisions of a versioned material with different version numbers.

Release Number: Versioned material with a version number 'v' and release number 'r' shall be backwards compatible with previous revisions of the material with the same version number, and a lower release number. A minor revision represents a technical change to existing content or an adjustment to the scope of the versioned material. Each minor revision causes the release number to be increased by one.

Errata Number: Versioned material having version number 'v', a release number 'r', and an errata number 'e' should be backwards compatible with previous revisions of the material with the same version number

and release number ("errata versions"). An errata revision of versioned material is limited to minor corrections or clarifications of existing versioned material. An errata revision may be backwards incompatible, if the incompatibility is necessary for correct operation of implementations of the versioned material.

Revision History

Revisions to this document are summarized in Table 1.

Table 1: Revision History

Date	Rev	Notes
18 August 2020	1.2.1	Initial Release
31 October 2020	1.2.1c	Released as SNIA Approved Publication
2 March 2021	1.2.2	Added detailed mapping information to match information in NVMe drive profiles for many new referenced properties, and included guidance for mandatory/recommended implementation as reflected in the profiles.
		Added sections for firmware update, with details for NVMe Drive implementation requirements.
		Added cross-references to User's Guide NVMe-specific use cases.
		Errata fixes – correct diagram, correct table headers.
30 August 2021	1.2.3	Update Mapping Guide with new mapping guidance, corresponding to the Swordfish NVMe Front End profile.
5 December 2021	1.2.3	Release as SNIA Approved Publication
12 April 2022	1.2.4	Release as SNIA Working Draft. Errata fixes throughout. Added section for EBOF configuration, and additions to appendix A to correspond to EBOF, JBOF, and NVMe-oF configurations.
12 July 2022	1.2.4a	Release as SNIA Standard.
16 March 2023	1.2.5	Updated all references from NVMe 1.4 Specification to the NVM Express Base Specification 2.0c throughout. Update references to figures in NVMe 2.0 Base Specification as well as the NVM Express NVM Command Set Specification 1.0c, NVMe over PCIe Transport Specification 1.0c, and NVMe-MI 1.2c Specification.
		Document usage of SecuritySend and SecurityReceive Actions on StorageController
		Define usage for Links.Controllers in Namespace (volume)

Date	Rev	Notes
		Errata Fixes:
		&nbps Clarify references to CapacitySource collection vs instance
		Standardize nomenclature for Mandatory instances throughout
20 June 2023	1.2.5a	Release as SNIA Standard
22 January 2024	1.2.6	Release as Working Draft
		Updated cross-references.
		Copyrights updated to 2024.
		Updates to SNIA Front Matter.
		Updated Contributing members.
		Added NVMeDomains Object, and updated corresponding mockups.
		Added missing reference to Drives and EBOFs in HTML version of document.
		Updated NVMeNamespaceProperties to new guidance for LBAFormats representation (in both mockups and mapping properties). Removed/deprecated NVMeNamespaceProperties.NumberLBAFormats.
		Added new section Namespace Capabilities.
		Errata fixes - corrected references to PredictedMediaLifetLeftPercent and NVMeoFDiscoverySubsystems properties.
9 April 2024	1.2.6	Release as SNIA Standard
		Errata fix - include missing NVMeDomainds section in doc from build error.
21 May 2024	1.2.7	Release as Working Draft
		- Added ConfigurationLock, TargetConfigurationLockLevel, and
		ConfigurationLockState definitions, mappings, and guidance.
		- Added Domain and Implicit Domain examples and guidance.
		- Added NVMeDomains Object, and updated corresponding mockups.
		- Added guidance for StoragePools in Subsystem

Date	Rev	Notes
		- Added new NVMeSubsystemProperties for Namespace Management:
		MaxNamespacesSupported and
		SharedNamespaceControllerAttachmentSupported
		- Add updated mapping guidance for DisplayName to use Namespace Admin Label
		- Errata Fixes:
		- corrected references to Predicted MediaLifetLeftPercent and
		NVMeoFDiscoverySubsystems properties.
8/13/24	1.2.7	Release as SNIA Publication
		NVMe Mapping Guide:
		- Updated ConfigurationLock, TargetConfigurationLockLevel, and
		ConfigurationLockState definitions, mappings, and guidance.
28 January 2025	1.2.8	Release as Working Draft
		- Added mapping for MaxAttachedNamespaces to controllers.
		- Add Transport Service IDs to StorageController for NVMe / NVMe-oF
22 May 2025	1.2.8	Release as SNIA Standard

About SNIA

SNIA is a not-for-profit global organization made up of corporations, universities, startups, and individuals. The members collaborate to develop and promote vendor-neutral architectures, standards, and education for management, movement, and security for technologies related to handling and optimizing data. SNIA focuses on the transport, storage, acceleration, format, protection, and optimization of infrastructure for data. Learn more at www.snia.org.

Acknowledgements

The SNIA Scalable Storage Management Technical Work Group, which developed and reviewed this work in progress, would like to recognize the significant contributions made by the members listed in Table 2.

Table 2: Contributors

Member	Representatives (+ – prior employer)		
Broadcom Inc.	Richelle Ahlvers+		
Celestica	Krishnakumar Gowravaram		
Cisco Systems, Inc.	Krishnakumar Gowravaram+		
Code Construct	Jeremy Kerr		
Dell Inc.	David Black		
	Jim Pendergraft		
	Michael Raineri		
Hewlett Packard Enterprise	Curtis Ballard		
	Jeff Hilland		
	Chris Lionetti		
Intel Corporation	Richelle Ahlvers		
	Rajalaxmi Angadi		
	Phil Cayton		
	Slawek Putyrski		
Kioxia	Mark Carlson		
Lenovo	Keith Campbell		
NetApp, Inc.	Don Deel		
	Fred Knight		
Samsung Corporation	Lu Fan		
	Bill Martin		
	Tom Rainey		
VMware, Inc.	Murali Rajagopal		

1 Abstract

The Swordfish NVMe Model Overview and Mapping Guide defines the model to manage NVMe and NVMe-oF storage systems with Redfish and Swordfish. It provides the detailed mapping information between the NVMe, NVMe-oF specifications and the Redfish and Swordfish specifications.

2 Scope

2.1 Document Goals

This document describes how both the NVMe Subsystem model and the NVMe-oF fabric system model should be mapped consistently to Redfish and Swordfish constructs for implementations to be managed within Redfish and Swordfish management environments.

This model and mapping information does not describe or assert any specific implementation recommendation technologies.

This document also provides the mapping information for properties recommended to be implemented in Redfish/Swordfish for NVMe and NVMe-oF devices and the corresponding reference information from the NVMe and NVMe-oF specifications.

2.2 Audience Assumptions

This document assumes that the reader of this document is familiar with NVMe and NVMe-oF technologies and concepts. It also assumes the reader has knowledge of the Redfish and Swordfish concepts.

3 Normative References

3.1 Overview

The documents listed in Table 3 are indispensable for the application of this document. For dated references, only the edition cited applies. For undated references, the latest edition of the referenced document (including any amendments) applies.

3.2 Approved references

Table 3: Approved normative references

Tag	Title (Version)	Author	URL
ISO-8601	Data elements and interchange formats – Information interchange – Representation of dates and times – Part 1: Basic rules	ISO / IEC	http://www.iso.org/iso/ home/store/ catalogu e_ics/catalogue_detai l_ics.htm? csnumber=7 0907
ISO-Direct	ISO/IEC Directives, Part 2 Principles and rules for the structure and drafting of ISO and IEC documents (Eigth Edition, 2018)	ISO / IEC	https://www.iso.org/sit es/directives/current/pa rt2/index.xhtml
Redfish	Redfish Scalable Platforms Management API Specification (v1.21.0)	DMTF	http://www.dmtf.org/si tes/default/files/standar ds/documents/DSP026 6_1.21.0.pdf
Swordfish	Swordfish Scalable Storage Management API Specification	SNIA	https://snia.org/swordfi sh-specification/releas e/latest
NVMe- Base	NVM Express Base Specification	NVM Express	https://nvmexpress.or g/developers/nvme-spe cification/
NVMe- Command	NVM Express NVM Command Set Specification	NVM Express	https://nvmexpress.or g/developers/nvme-com mand-set-specification s/

Tag	Title (Version)	Author	URL
NVMe- Transport	NVMe over PCIe Transport Specification	NVM Express	https://nvmexpress.or g/developers/nvme-tran sport-specifications/
NVMe-MI	NVMe-MI 1.2c Specification	NVM Express	https://nvmexpress.or g/developers/nvme-mi- specification/
SPC-5	SCSI Primary Commands - 5	INCITS	https://webstore.ansi.or g/standards/incits/incit s5022019
URI	Uniform Resource Identifier (URI): Generic Syntax	IETF	https://datatracker.iet f.org/doc/html/rfc3986

3.3 References under development

None defined in this document.

3.4 Other references

Table 4: Other reference documents

Tag	Title (Version)	Author	URL
NVMe WhitePaper	NVMe-oF and Swordfish	SNIA	https://www.snia.org/s wordfish/release/sword fish-NVMeoF-whitePap er/latest
Users Guide	Swordfish Scalable Storage Management API Users Guide	SNIA	https://www.snia.org/s wordfish-users-guide/re lease/latest

4 NVMe Model Overview

4.1 Introduction

In order to manage NVMe and NVMe-oF devices and systems in a large scale environment, a higher level management ecosystem is needed. The Redfish/Swordfish management specifications are designed to manage multi-system environments, including multiple types of fabrics, covering not only multiple technologies, but also inclusive of system management, storage management and fabric management, making it the ideal ecosystem in which to add not only the integration of NVMe devices for system and storage management, but NVMe-oF for fabric management.

This document describes how both the NVMe Subsystem model and the NVMe-oF fabric system model should be mapped consistently to Redfish and Swordfish constructs for implementations to be managed within Redfish and Swordfish management environments. This model and mapping information does not describe or assert any specific implementation recommendation technologies.

Similar implementations will have similar Redfish and Swordfish constructs. Mockups are used to show static examples of sample representations. Requirements and recommendations for implementations are provided separately through the Swordfish NVMe and NVMe-oF profiles. The profiles use the Redfish interoperability profile schema to specify the required, recommended and optional properties and schema for specific configurations and functionality that correspond to classes of implementations.

4.1.1 Fundamental Model Design Assertions

- There shall be a unified model across all types of NVMe devices.
- There shall not be a different model for "drives" vs other types of NVMe devices
- The model will cover an appropriate level of abstraction for all types of NVMe devices based on modeling and mockups reflected in the documented permutations (e.g., from simple drives through to complex fabric virtual systems)
 - Simple NVMe drives; complex NVMe drives; JBOFs/EBOFs; Arrays/RBOFs
- The logical model for NVMe-oF shall leverage the NVMe Subsystem model
- Logical subsystems, controllers, and namespaces are the same objects with the same relationships as in the NVMe Subystem Model. Unneeded objects are not instantiated (e.g., Endurance Groups,

sets)

- The NVMe native model should map to the existing Redfish and Swordfish constructs when and where possible
 - Mapping future NVMe / NVMe-oF functionality should follow this principle when and where possible (e.g., firmware update mapping to the RF update service)

4.2 Overall NVMe Subsystem Model

Key Tenets:

- Model reflects a unified view of all NVMe device types.
- Devices will instantiate an appropriate subset of the model
- The model diagrams do not reflect all available schema elements.
- Model leverages and coarsely maps to existing (Redfish and) Swordfish storage model

4.2.1 Major NVM Objects Mapped to RF/SF

4.2.1.1 NVM Subsystem

An NVM subsystem includes one or more controllers, zero or more namespaces, and one or more ports. Examples of NVM subsystems include Enterprise and Client systems that utilize PCI Express based solid state drives and/or fabric connectivity.

4.2.1.2 NVM Controller (IO, Admin and Discovery)

The interface between a host and an NVM subsystem

Admin controller: controller that exposes capabilities that allow a host to manage an NVM subsystem

Discovery: controller that exposes capabilities that allow a host to retrieve a Discovery Log Page

I/O: controller that implements I/O queues and is intended to be used to access a non-volatile memory storage medium

4.2.1.3 Namespace

A quantity of non-volatile memory that may be formatted into logical blocks. When formatted, a namespace of size n is a collection of logical blocks with logical block addresses from 0 to (n-1).

4.2.1.4 Endurance Group

A portion of NVM in the NVM subsystem whose endurance is managed as a group

4.2.1.5 NVM Set

An NVM Set is a collection of NVM that is separate (logically and potentially physically) from NVM in other NVM Sets.

4.2.1.6 NVM Domain

A domain is the smallest indivisible unit that shares state (e.g., power state, capacity information). Domain members can be NVM controllers, endurance groups, sets or namespaces.

4.2.2 Unmapped objects

There are a number of objects that are required for the proper integration of NVMe support within Redfish and Swordfish, but which are not supported by an entity that can be mapped directly from the various NVM Specifications. Information about these related but un-mapped objects are defined elsewhere in the documentation provided with each Swordfish release.

They are summarized in Appendix A.

4.2.3 NVM Subsystem Model

The following diagram reflects the high level mapping of the key NVM objects into Redfish / Swordfish schema objects. These largely follow existing relationships used by the Swordfish storage specification for non-NVMe implementations as well, which provides a great deal of consistency for storage clients, as well as for implementations such as NVMe arrays that may be delivering solutions that combine NVMe and other technologies.

This model covers a wide range of instantiations ranging from individual SSDs, to multi-rack storage systems. All of these can be represented by this NVM Subsystem model, shown in Figure 1.

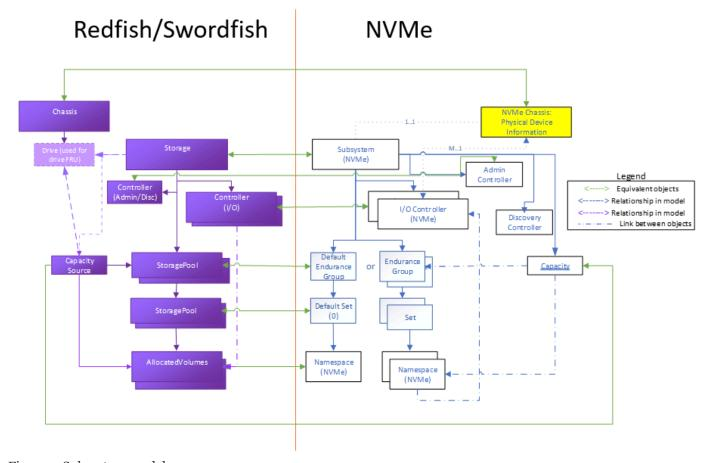


Figure 1: Subsystem model

4.2.4 NVMe-oF Subsystem Model

Figure 2 shows the high level mapping of the key NVMe-oF objects to Redfish / Swordfish schema objects. Following the tenets described in the model overview section, these extend the mapping used in the NVM Subsystem for the logical versions of the objects.

This model also includes the use of the Redfish Fabric model to cover the connectivity aspects of the fabric.

The grey shaded portion of this diagram reflects the logical / exported portion of the NVMe-oF environment represented in Redfish / Swordfish.

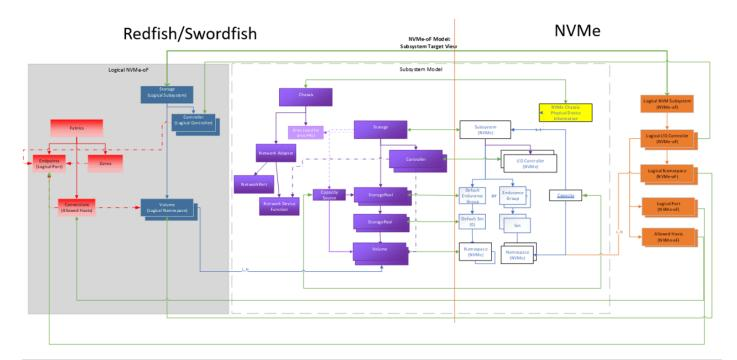


Figure 2: NVMe-oF Subsystem Model

5 Example Instances

5.1 Introduction

This section of the document provides a series of example usages of the model that represent common instantiations of NVMe devices, and how those devices may use the various NVMe, and correspondingly, Redfish and Swordfish objects and schema. This section will not provide comprehensive representations of all potential device types; rather, a representation of several common device types, in order to provide an illustration of the application of the model for those that are unfamiliar with either the NVMe or Redfish / Swordfish ecosystems.

Further, the following sections describe the examples and do not attempt to cover all potential permutations for alternate representations of each device class or possible implementations.

5.2 Simple SSD

5.2.1 Overview

Figure 3 shows a sample representation of a simple NVMe SSD, with a PCIe interface. It is implemented with no endurance group or NVM set functionality; it has only a single namespace capability, and a single IO controller.

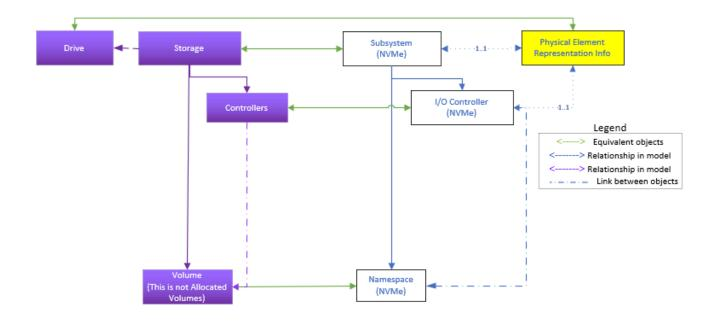


Figure 3: Simple SSD instance diagram

5.2.2 Explanation of Object use

Simple SSDs are SSDs that do not use Endurance Groups or sets. Correspondingly, they only use Storage, Controllers, Volumes (Namespaces), and the Drive schema to represent the fundamental components.

Many SSD implementations support exactly one namespace. These are described by this model, and the mockups reflect this configuration.

This model can also support extensions to cover dual-ported configurations, as well as support for multiple IO controllers per port.

5.2.3 Redfish / Swordfish Object Representation

Figure 4 shows the representation, as expressed in the mockup indicated below, of a sample instantiation using Redfish / Swordfish objects.

Note that this mockup does not represent a complete service instantiation; it contains only objects of interest for this context.

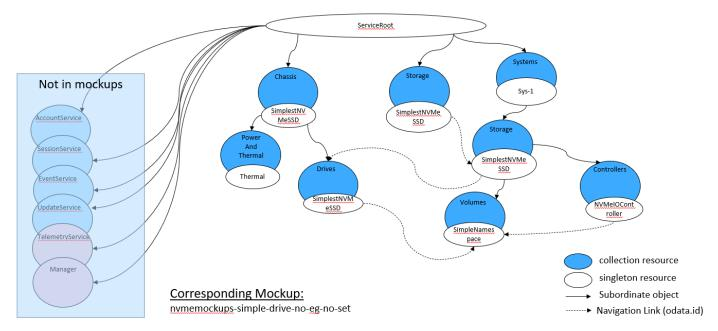


Figure 4: Simple SSD mockup example

5.2.4 Mockup

A corresponding mockup for this configuration can be found at http://simple-ssd-mockups.swordfishmockups.com/redfish/v1/.

5.3 Complex SSD

5.3.1 Overview

Figure 5 shows a sample representation of a complex NVMe SSD, with a PCIe interface. This example shares many similarities to the simple device model, but adds the representation of NVMe Endurance Groups and NVM Sets using the Swordfish StoragePool schema, with additional NVMe specific properties.

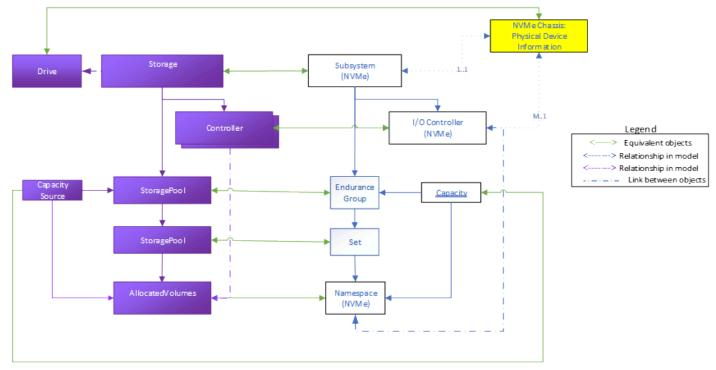


Figure 5: Complex SSD Model

5.3.2 Explanation of Object use

Complex SSDs are SSDs that use Endurance Groups and NVM sets. They also use Storage, Controllers, Volumes (Namespaces), and the Drive schema to represent the fundamental components.

This model can also support extensions to cover dual-ported configurations, as well as support for multiple IO controllers per port.

Endurance Groups divide the media into distinct wear-leveling domains. How this happens is implementation specific.

NVM Sets further subdivide an endurance group in order to limit performance interference within and across these domains.

When this type of device supports dynamic namespace allocation and NVM Sets, the management of the namespaces is done within an NVM Set as the underlying capacity source (e.g., the storage pool).

5.3.3 Redfish / Swordfish Object Representation

Figure 6 shows the representation, as expressed in the mockup indicated below, of a sample instantiation using Redfish / Swordfish objects.

Note that this mockup does not represent a complete service instantiation; it contains only objects of interest for this context.

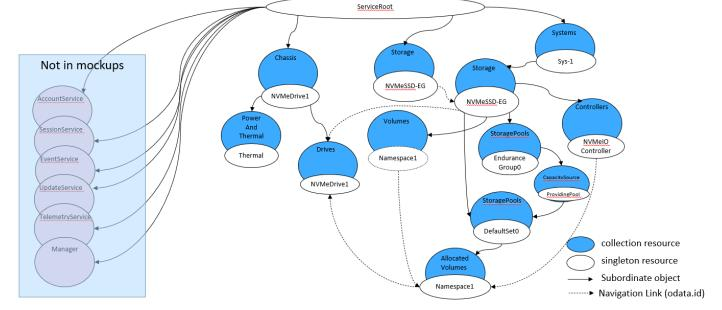


Figure 6: Complex SSD Model

5.3.3.1 Mockup

A corresponding mockup for this configuration can be found at http://simple-ssd-eg-set-mockups.swordfishmockups.com/redfish/v1/.

5.4 Simple SSD with IP (NVMe-oF) Attach

5.4.1 Overview

This example reflects an IP-attached drive configuration, with a single ethernet port configured, as illustrated in +@Figure_7. It includes a drive configured with a default endurance group and NVM Set, and is instantiated in the Storage Collection off the Service Root. The network configuration is modeled in the Chassis.

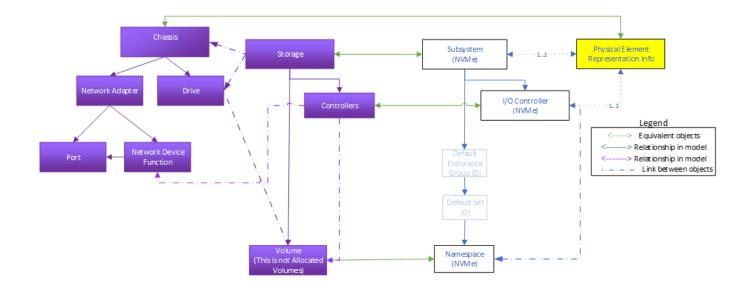


Figure 7: Simple IP-attached SSD

5.4.2 Explanation of Object use

Simple SSDs with IP attach are also SSDs that do not use Endurance Groups or sets, but that have IP-based network interfaces. Correspondingly, they only use Storage, Controllers, Volumes (Namespaces), and the Drive schema to represent the fundamental components. In addition, they use the Redfish Network Adapter, Port and Network Device Function to model the configuration of the IP interface port(s).

As with the Simple SSD configuration, Many SSD with IP-attach implementations support exactly one namespace. These are described by this model, and the mockups reflect this configuration.

This model can also support extensions to cover multi-ported configurations, as well as support for multiple IO controllers per port.

5.4.3 Redfish / Swordfish Object Representation

Figure 8 shows the representation, as expressed in the mockup indicated below, of a sample instantiation using Redfish / Swordfish objects.

Note that this mockup does not represent a complete service instantiation; it contains only objects of interest for this context.

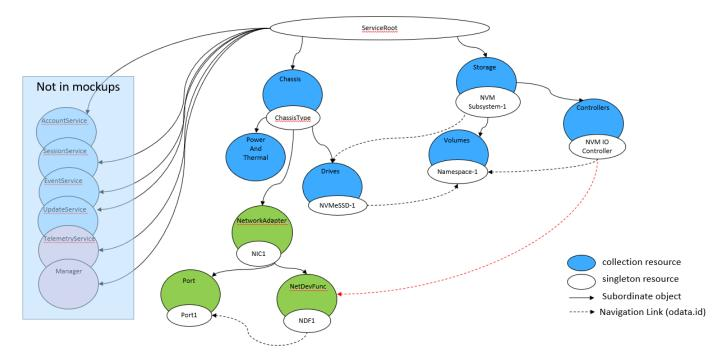


Figure 8: Simple IP-attached SSD mockup

5.4.4 Mockup

A corresponding mockup for this configuration can be found at http://ethernet-attach-drive-mockups.swordfishmockups.com/redfish/v1/.

5.5 JBOF

5.5.1 Overview

This example covers a representation of a JBOF ("just a bunch of flash") enclosure and contained drives. This mockup reflects a PCIe front-end attach configuration with a set of drives.

Figure 9 shows only the controller object representation for this JBOF configuration. This includes the admin controller function for enclosure management.

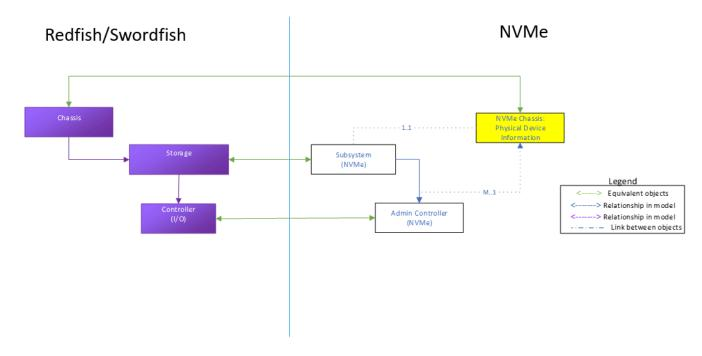


Figure 9: JBOF configuration controller object

Figure 10 shows the combined object representations for the JBOF system, with both the JBOF controller and NVMe drives (using the Simple SSD style drives) represented in the system. Note that the full mockup represented has 7 drives, while this diagram only represents two for the sake of visual clarity.

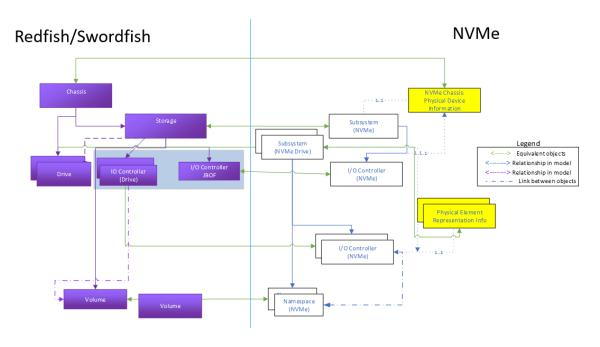


Figure 10: Full JBOF system

5.5.2 Explanation of Object use

This type of JBOF system uses the Chassis, Storage and Controller objects to reflect physical component modeling, Subsystem and Admin Controller functionality.

The Chassis model and Admin controller represent NVM's SES (SCSI enclosure services) usage.

5.5.3 Redfish / Swordfish Object Representation

Figure 11 shows the representation, as expressed in the mockup indicated below, of a sample instantiation using Redfish / Swordfish objects.

Note that this mockup does not represent a complete service instantiation; it contains only objects of interest for this context.

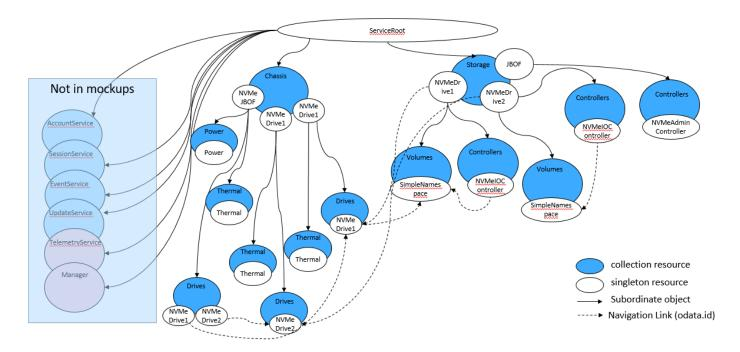


Figure 11: JBOF system instance

5.5.4 Mockup

A corresponding mockup for this configuration can be found at http://nvme-jbof-mockups.swordfishmockups.com/redfish/v1/

5.6 EBOF

5.6.1 Overview

This example covers a representation of a EBOF ("Ethernet bunch of flash") enclosure and contained drives. This mockup reflects a Ethernet front-end attach enclosure configuration containing a set of Ethernet-attach drives.

Figure 12 shows the combined object representations for the EBOF system, with both the EBOF controller and Ethernet-attach drives (using the Simple SSD with IP drives) represented in the system. Note that the full mockup represented has multiple drives, while this diagram only represents one for the sake of visual clarity.

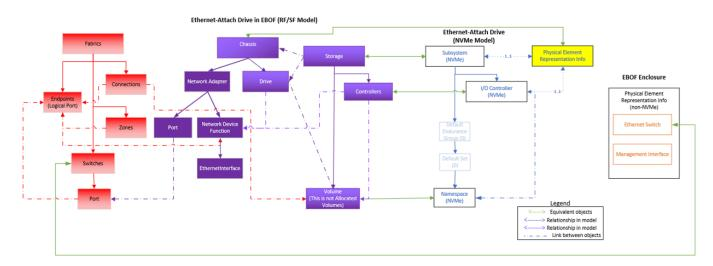


Figure 12: Full EBOF system

5.6.2 Explanation of Object use

This type of EBOF system uses the Storage and Controller objects to reflect component modeling of the NVMe Subsystem and controller functionality.

Connectivity is represented through the Chassis model's NetworkAdapter, NetworkPort, NetworkDeviceFunction and EthernetInterface objects, the Fabric model's Switch and Port objects, as well as the Manager model's EthernetInterface and ManagerProtocol. In-band management capability is also modeled via Admin controllers, consistent with other NVMe devices.

5.6.3 Redfish / Swordfish Object Representation

Figure 13 shows the representation, as expressed in the mockup indicated below, of a sample instantiation using Redfish / Swordfish objects.

Note that this mockup does not represent a complete service instantiation; it contains only objects of interest for this context.

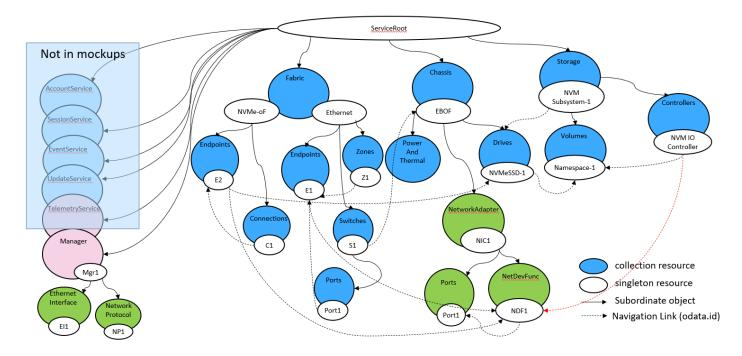


Figure 13: EBOF system instance

5.6.4 Mockup

A corresponding mockup for this configuration can be found at http://nvme-ebof-mockups.swordfishmockups.com/redfish/v1/

5.7 Opaque Array / NVMe Front End Device

5.7.1 Overview

The "opaque" array reflects a system with an NVMe front end, but the internal implementation is vendor specific, and not necessarily presented by the vendor (aka "opaque"). Figure 14 shows a system that presents an NVMe front-end but also exposes a SATA drive backend. This could be done to support both FRU management and volume/namespace creation.

Requirements for the NVMe portion of this type of configuration is documented in the SwordfishNVMeFrontEnd profile; opaque arrays should implement both traditional Swordfish block profiles, in addition to the SwordfishNVMeFrontEnd profile.

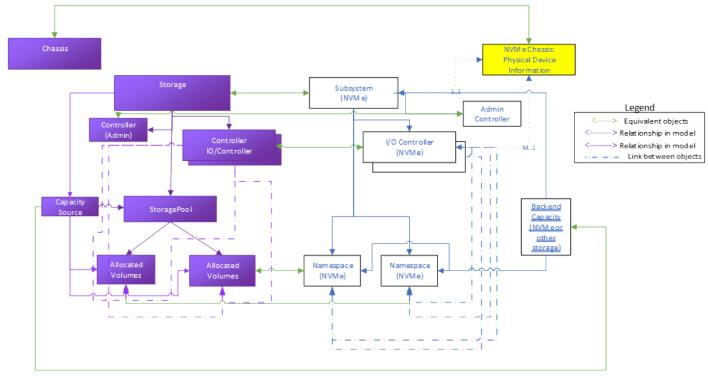


Figure 14: Opaque array example

5.7.2 Explanation of Object use

The opaque array example presents NVMe specific information in Redfish/Swordfish objects, using the Storage, Controller, and Volume objects.

In addition, device management information is presented through StoragePool and Drive objects, providing internal, non-NVMe implementation specific information to the user, for configuration, diagnosis and other storage management functions. (This set of objects is subject to the standard Swordfish specification and profiles.)

5.7.3 Redfish / Swordfish Object Representation

Figure 15 shows the representation, as expressed in the mockup indicated below, of a sample instantiation using Redfish / Swordfish objects.

Note that this mockup does not represent a complete service instantiation; it contains only objects of interest for this context.

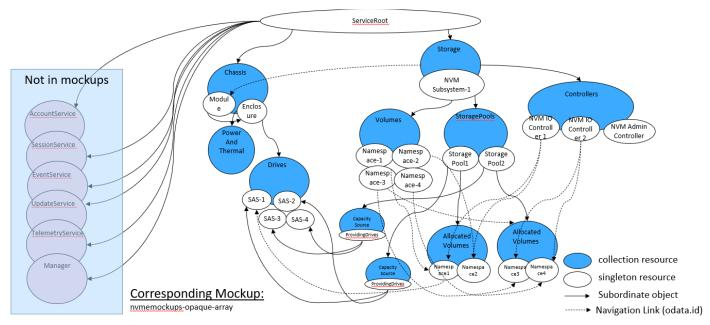


Figure 15: Sample opque system instance

5.7.4 Mockup

A corresponding mockup for this configuration can be found at http://nvme-opaque-array-mockups.swordfishmockups.com/redfish/v1/.

5.8 Subsystem (Fabric) Model - NVMe-oF: Fabric Attach Subsystem

5.8.1 Overview

Figure 16 shows a logical/exported NVMe-oF subsystem presenting one logical subsystem, one I/O controller, one namespace, one port and representing one allowed host, using the Redfish Fabric model. The fabric model uses the Connection schema to characterize the allowed host information, and Endpoints and Zones to show the network connectivity from the device's perspective.

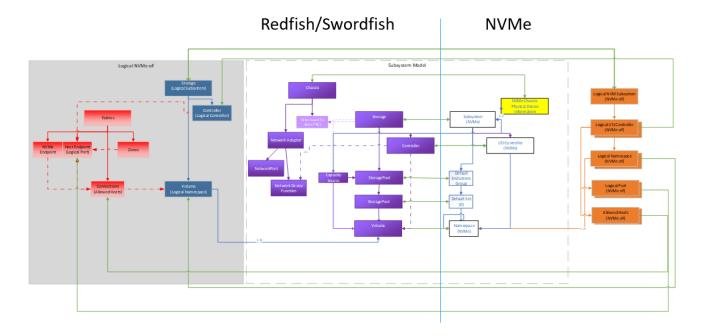


Figure 16: NVMe-OF subsystem example

5.8.2 Explanation of Object use

The fabric attach subsystem example shows the representation of logical, or exported, subsystems, controllers, and namespaces using the Storage, Controller and Volume objects respectively.

It also uses portions of the Redfish fabric model to represent the host attachment information - allowed hosts and logical port - using the Connections and Endpoints objects respectively.

5.8.3 Redfish / Swordfish Object Representation

Figure 17 shows the representation, as expressed in the mockup indicated below, of a sample instantiation using Redfish / Swordfish objects.

Note that this mockup does not represent a complete service instantiation; it contains only objects of interest for this context.

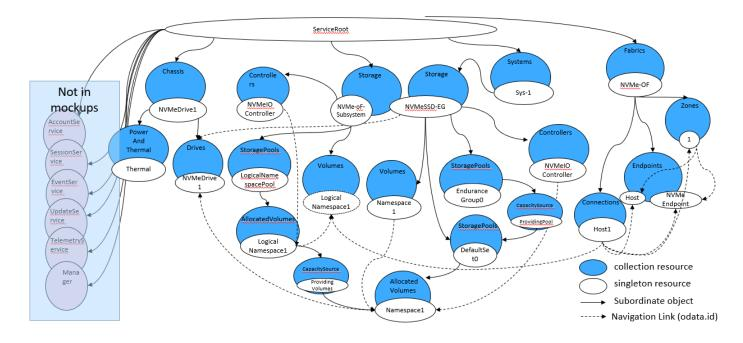


Figure 17: NVMe-oF system instance

5.8.4 Mockup

There are multiple mockups that show the representation for this configuration:

- A mockup for this configuration using an Ethernet attach front-end can be found at http://nvmeof-mockups.swordfishmockups.com/redfish/v1/.
- A mockup for this configuration using an RDMA attach front-end can be found at http://nvmeof-RDMA-mockup.swordfishmockups.com/redfish/v1.

5.9 NVMe Domain Model

5.9.1 Overview

Figure 18 shows a representation of a simple domain representation, with a single IO controller and namespace in a domain.

Note that as this configuration only has a single domain, it could be represented as an implicit domain.

NVMe Domains

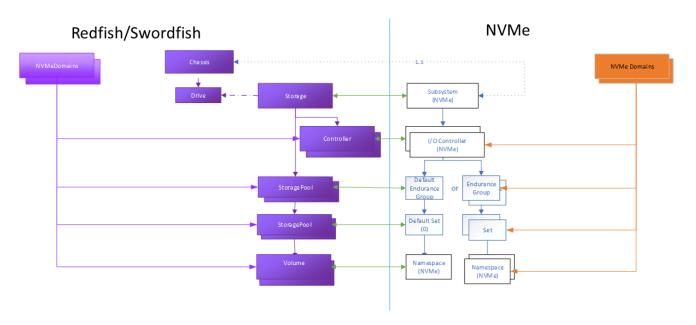


Figure 18: NVMe Domains example

5.9.2 Explanation of Object use

NVMeDomains contain a collection of domain members; these can be NVM controllers, endurance groups, NVM sets, or namespaces. Domains can constrain the set of firmware images available to apply to like members. Other domain-level properties include ALUA (asymmetric logical unit access) group definitions, indicating common access characteristics and path prioritization behaviors across the namespaces in the domain.

5.9.2.1 Implicit or Default Domains

In an NVM subsystem that does not support multiple domains, there is, by definition, a single domain. For single domain configurations, it is up to the Swordfish service implementer to determine whether or not to instrument the NVMe Domain objects.

5.9.3 Redfish / Swordfish Object Representation

Figure 19 shows the representation, as expressed in the mockup indicated below, of a sample instantiation using Redfish / Swordfish objects.

Note that this mockup does not represent a complete service instantiation; it contains only objects of interest for this context.

NVMe Domains

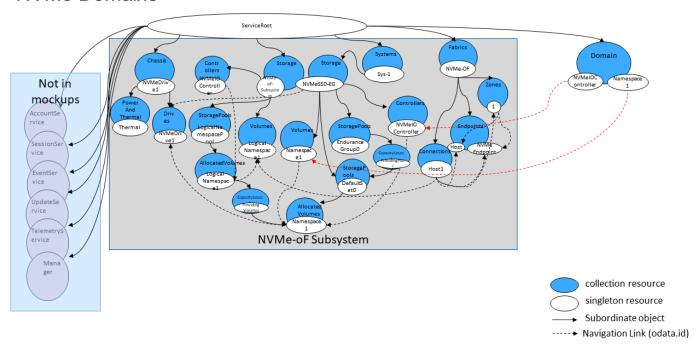


Figure 19: NVMe-oF system instance

Note that as this configuration only has a single domain, it could be represented as an implicit domain.

5.9.4 Mockup

A mockup for this configuration using NVMe Domains can be found at http://nvme-domains-mockups.swordfishmockups.com/redfish/v1/.

6 Property Mapping

6.1 Introduction

The property mapping provided defines the preferred translation between the Redfish/Swordfish schema objects and properties, and the corresponding NVMe and NVMe-oF specification properties. The information is ordered within the Redfish/Swordfish objects; each cross-referenced property within the Redfish/Swordfish structure therefore contains a detailed reference to its mapped property in the NVMe ecosystem.

Each section also includes a sample Redfish/Swordfish mockup presenting an example usage for that object.

6.2 Property Mapping Template

Table 5 provides the template and an example for the property mapping provided in the following sections of this document.

For each property (whether a reference, collection, complex type or actual property), there is a comparison between the property in Redfish/Swordfish to the corresponding property in either the NVMe or NVMe-oF specification. The RF/SF property is provided within its schema context; the NVMe/NVMe-oF specification reference is provided within the table, showing both which specification, as well as the section and, if appropriate, the figure in which the property is specified.

Similarly, the type of each property is correspondingly specified. The RF/SF type is specified, and the NVM Spec property type is shown, as well as, where appropriate, any additional identifying information, such as byte offset and data structure.

The Mandatory field is used to specify whether properties are Mandatory or Optional on the NVMe specification side, and in the rare instance where properties are Mandatory in the Redfish/Swordfish schema. (Recommended / required properties for specific implementation types in Redfish/Swordfish will be done separately, through the use of profiles.)

The Notes field can / will be used to include any relevant information about either the purpose of the property, additional context, or other useful information to implementers, such as inter-relationships with other properties.

Table 5: Property Mapping Template and Example

	Redfish/Swordfish	NVMe / NVMe-oF
Property	Redfish / Swordfish Schema Property: RecommendedArbitrationBurstSize	NVM Spec Property / Field: Identify Command / Identify Controller (CNS 01h) / RecommendedArbitrationBurst(RAB) NVM Spec: Section:Figure NVMe 2.0: Section 5.17.2.1, Figure 275 (Identify Controller Data Structure, I/O Command Set Independent) / RecommendedArbitrationBurst(RAB): Bytes 72
Туре	Redfish / Swordfish Schema Type: String	Power of 2^n
Description	The Recommended Arbitration Burst Size indicates the maximum number of commands that the controller may launch at one time from a particular Submission Queue.	This is the recommended Arbitration Burst size.
LongDescription	This property shall contain the Recommended Arbitration Burst Size indicates the maximum number of commands that the controller may launch at one time from a particular Submission Queue. The value is expressed as a power of two (e.g., ooob indicates one, 011b indicates eight). A value of 111b indicates no limit.	This is the recommended Arbitration Burst size. The value is in commands and is reported as a power of two (2^n). This is the same units as the Arbitration Burst size.
Mandatory	Mandatory	I/O Controller: Mandatory Admin Controller: Mandatory
		Discovery Controller: Restricted
Notes		

6.3 NVM subsystem

The Redfish/Swordfish Storage schema is used to represent an NVM Subsystem.

6.3.1 Mockup

The following mockup shows a sample representation of the Storage schema used to represent an NVM Subysystem.

```
{
    "@odata.type": "#Storage.v1 16 0.Storage",
    "Id": "1",
    "Name": "NVMe Simple SSD Configuration",
    "Description": "An NVM Express Subsystem is an NVMe device that contains one or
        more NVM Express controllers and may contain one or more namespaces.",
    "Status": {
        "State": "Enabled",
        "Health": "OK",
        "HealthRollup": "OK"
    "Identifiers": [
       {
            "DurableNameFormat": "NQN",
            "DurableName":
        "nqn.2014-08.orq.nvmexpress:uuid:6c5fe566-10e6-4fb6-aad4-8b4159f50245"
    "ConfigurationLock": "Partial",
    "TargetConfigurationLockLevel": "Baseline",
    "NVMeSubsystemProperties": {
        "ConfigurationLockState": {
            "FirmwareCommit": "Unlocked",
            "Lockdown": "Locked",
            "SecureSend": "LockdownUnsupported",
            "FirmwareImageDownload": "LockdownUnsupported",
            "VPDWrite": "CommandUnsupported"
        },
        "MaxNamespacesSupported": 2,
        "SharedNamespaceControllerAttachmentSupported": true
    },
    "Controllers": {
        "@odata.id": "/redfish/v1/Systems/Sys-1/Storage/NVMeSSD-EG/Controllers"
    },
    "Drives": [
            "@odata.id": "/redfish/v1/Chassis/Sys-1Chassis/Drives/NVMeDrive1"
    ],
    "Volumes": {
        "@odata.id": "/redfish/v1/Systems/Sys-1/Storage/NVMeSSD-EG/Volumes"
    "StoragePools": {
```

6.3.2 Property Mapping

6.3.2.1 Actions. #StorageController. SetEncryptionKey

The mapping for Actions. #StorageController.SetEncryptionKey is summarized in Table 6.

Table 6: Actions.#StorageController.SetEncryptionKey mapping

	Redfish/Swordfish	NVMe / NVMe-oF
Property	Actions.#StorageController.SetEncryptionKey	N/A
Type	Action (Special form of POST)	N/A
Description	The available OEM-specific actions for this resource.	N/A
LongDescription	This property shall contain the available OEM-specific actions for this resource.	N/A
Mandatory	Optional Do Not Implement for NVMe Drives, or for devices with an NVMe front end interface, e.g., opaque arrays.	DNI
Notes		N/A for NVMe (drives or for devices with an NVMe front end interface). Drives will generate their own key for CryptoErase, this requires passing a new key.

6.3.2.2 ConfigurationLock

The mapping for ConfigurationLock is summarized in Table 7.

Table 7: ConfigurationLock mapping

	Redfish/Swordfish	NVMe / NVMe-oF
Property	ConfigurationLock	NVM Spec: Property / Field: NVMe 2.od: Identify Command / Identify Controller data structure (CNS 01h) - Optional Admin Command Support (OACS) NVM Spec: Section:Figure NVMe 2.od: Section 5.17.2.1: Figure 275 - 257:256, Bit 10)
		Get log page specifying the Command and Feature Lockdown (Log Page Identifier 14h) NVM Spec: Section:Figure NVMe 2.od: Section 5.16.1.20
Туре	enum (ConfigurationLock)	Log Page
Description	The ConfigurationLock, TargetConfigurationLockLevel, and ConfigurationLockState properties are jointly used to manage lockdown of NVMe devices.	The Lockdown command is used to control the Command and Feature Lockdown capability which configures the prohibition or allowance of execution of the specified command or Set Features command targeting a specific Feature Identifier. After a successful completion of a Lockdown command prohibiting a command or Feature Identifier, all controllers, if applicable, and all management endpoints, if applicable, in the NVM subsystem behave as requested.
LongDescription	This has three states: Enabled, Disabled, and Partial. • Enabled: All supported properties, as reported in the ConfigurationLockState, that are part of the TargetConfigurationLockLevel are locked. • Disabled: All supported properties, as reported in the ConfigurationLockState, that	Command and Feature Lockdown is used to prohibit the execution of commands submitted to NVM Express controllers and/or Management Endpoints in an NVM subsystem. Commands and Feature Identifiers are defined with the following scopes: • Admin Command Set commands defined by the Opcode field; • Set Features command features

	Redfish/Swordfish	NVMe / NVMe-oF
	are part of the TargetConfigurationLockLevel are unlocked. • Partial: The properties, as reported in the ConfigurationLockState, that are part of the TargetConfigurationLockLevel are not consistently locked or unlocked. Services shall reject modification requests that contain the value Partial.	defined by the Feature Identifier field; • Management Interface Command Set commands defined by the Opcode field; and • PCIe Command Set commands defined by the Opcode field (refer to the NVM Express Management Interface Specification).
Mandatory	Optional	Mandatory to implement OACS; Lockdown feature is optional.
Notes	See section Mapping NVMe Command and Feature Lockdown to "ConfigurationLocked" for detailed behavior and mapping description.	

6.3.2.3 Controllers

The mapping for ${\tt Controllers}$ is summarized in Table 8.

Table 8: Controllers mapping

	Redfish/Swordfish	NVMe / NVMe-oF
Property	Controllers	NVM Spec Property / Field: Identify Command / Controller List (CNS 13h) NVM Spec: Section:Figure NVMe 2.0: Section 5.17.2.12
Type	StorageControllerCollection.	Controller list.
Description	The set of controllers instantiated by this storage subsystem.	A List of controllers that exist in the NVM subsystem.
LongDescription	This property shall contain a link to a Resource of type StorageControllerCollection that contains the set of storage controllers allocated to this instance of an storage subsystem.	A Controller List of up to 2,047 controller identifiers is returned containing a controller identifier greater than or equal to the value specified in the Controller Identifier (CDW10.CNTID) field. The list

	Redfish/Swordfish	NVMe / NVMe-oF
		contains controller identifiers in the NVM subsystem that may or may not be attached to namespace(s). Reference Section 4.4.1, Figure 134 (Controller List Format)
Mandatory	Mandatory.	No (see note)
Notes	This is a collection of StorageControllers. Refer to the StorageController schema for details of the instance information. These are used to provide information on NVM IO, Admin and Discovery controllers.	This property is only mandatory for controllers that support the Namespace Management capability.

6.3.2.4 Description

The mapping for Description is summarized in Table 9.

Table 9: Description mapping

	Redfish/Swordfish	NVMe / NVMe-oF
Property	Description	N/A
Type	String	N/A
Description	The description of this resource.	N/A
LongDescription	This object represents the description of this resource. The resource values shall comply with the Redfish Specification-described requirements.	N/A
Mandatory	Mandatory	
Notes	In Redfish, Description is a read- only field.	Return the common description: "An NVM Express Subsystem is an NVMe device that contains one or more NVM Express controllers and may contain one or more namespaces."

6.3.2.5 Drives

The mapping for Drives is summarized in Table 10.

Table 10: Drives mapping

	Redfish/Swordfish	NVMe / NVMe-oF
Property	Drives	N/A
Type	Collection(Drive.Drive)	N/A
Description	The set of drives attached to the storage controllers that this resource represents.	N/A
LongDescription	This property shall contain a set of the drives attached to the storage controllers that this resource represents.	N/A
Mandatory	Optional Mandatory for NVMe Drives.	
Notes	For NVMe Drive implementation, this links to "Drive" object, which contains the physical representation of NVMe Drive information.	

6.3.2.6 Identifiers

The mapping for Identifiers is summarized in Table 11.

Table 11: Identifiers mapping

	Redfish/Swordfish	NVMe / NVMe-oF
Property	Identifiers	N/A
Type	Collection(Resource.Identifier)	N/A
Description	The Durable names for the subsystem.	N/A
LongDescription	This property shall contain a list of all known durable names for the associated subsystem.	N/A
Mandatory	Mandatory	
Notes	This is an array of unique identifiers for the NVM Subsystem. There will only be one instance in this array for Subsystem. Refer to the Identify Controller data structure (CNS 01h) bits 1023:768 in figure 275 (Identify – Identify Controller Data Structure,	

Redfish/Swordfish	NVMe / NVMe-oF
I/O Command Set Independent) of	
the NVMe Base Specification.	

${\bf 6.3.2.7}\ Identifiers. Durable Name Format$

The mapping for Identifiers.DurableNameFormat is summarized in Table 12.

Table 12: Identifiers.DurableNameFormat mapping

	Redfish/Swordfish	NVMe / NVMe-oF
Property	Identifiers.DurableNameFormat	NVM Spec Property / Field: NVMe Qualified Names NVM Spec: Section:Figure NVMe 2.0: Section 4.5
Type	Resource.v1_1_0.DurableNameFormat	UTF-8 null-terminated string
Description	The format of the Durable names for the subsystem.	This specifies the NVM Subsystem NVMe Qualified Name as a UTF-8 null-terminated string.
LongDescription	This specifies the format of the associated NVM Subsystem NVMe Qualified Name of type NQN. Support for this field is mandatory if the controller supports revision 1.2.1 or later as indicated in the Version register (refer to section 3.1.2).	This specifies the NVM Subsystem NVMe Qualified Name as a UTF-8 null-terminated string.
Mandatory	Optional	Yes if the controller supports revision 1.2.1 or later as indicated in the Version register.
Notes	This is an enum with multiple potential values. For this particular usage in Subsystem, there will only be one instance populated, of type NQN which is a UTF-8 null-terminated string.	

6.3.2.8 Identifiers.DurableName

The mapping for Identifiers. Durable Name is summarized in Table 13.

Table 13: Identifiers.DurableName mapping

	Redfish/Swordfish	NVMe / NVMe-oF
Property	Identifiers.DurableName	NVM Spec Property / Field: Identify Command / Identify Controller (CNS 01h) NVM Spec: Section:Figure NVMe 2.0: Section 5.17.2.1, Figure 275 (Identify Controller Data Structure, I/O Command Set Independent), Bits 768-1023 - NVM Subsystem NVMe Qualified Name (SUBNQN)
Type	Edm.String	UTF-8 null-terminated string
Description	The format of the Durable names for the subsystem.	This field specifies the NVM Subsystem NVMe Qualified Name (SUBNQN)
LongDescription	This specifies the NVM Subsystem NVMe Qualified Name as a UTF-8 null-terminated string.	This field specifies the NVM Subsystem NVMe Qualified Name as a UTF-8 null-terminated string. Refer to NVMe Base Specification, section 4.5, for the definition of NVMe Qualified Name.
Mandatory	Optional	Yes if the controller supports revision 1.2.1 or later as indicated in the Version register (refer to section 3.1.3.2).
Notes	For this particular usage in Subsystem, there will only be one instance populated in the identifiers array.	

6.3.2.9 Links.Enclosures

The mapping for Links. Enclosures is summarized in Table 14.

Table 14: Links.Enclosures mapping

	Redfish/Swordfish	NVMe / NVMe-oF
Property	Links.Enclosures	N/A
Туре	Collection(Chassis.Chassis)	N/A
Description	An array of links to the chassis to	N/A

	Redfish/Swordfish	NVMe / NVMe-oF
	which this storage subsystem is attached.	
LongDescription	This property shall contain an array of links to resources of type Chassis that represent the physical containers attached to this resource.	N/A
Mandatory	Mandatory	
Notes	For NVMe Drive implementation, this links to a chassis collection that contains the subsystem's "Drive" object, which contains the physical representation of NVMe Drive information. For devices with an NVMe front end interface, e.g., opaque arrays), this refers to the appropriate chassis instance for the device/system; there may be multiple chassis instances, reflecting different physical entities in the system, such as controllers, drive enclosures, racks, etc).	The functionality comes from the underlying implementation and does not originate in the NVMe specs

${\bf 6.3.2.10\ Links. Enclosures@odata. count}$

The mapping for Links. Enclosures@odata.count is summarized in Table 15.

Table 15: Links.Enclosures@odata.count mapping

	Redfish/Swordfish	NVMe / NVMe-oF
Property	Links.Enclosures@odata.count	N/A
Type	(odata property)int64	N/A
Description	Count of the number of items in the Links.Enclosures array.	N/A
LongDescription		N/A
Mandatory	Mandatory	
Notes		The functionality comes from the underlying implementation and does not originate in the NVMe specs

6.3.2.11 Links. Hosting Storage Systems

The mapping for Links. HostingStorageSystems is summarized in Table 16.

Table 16: Links. Hosting Storage Systems mapping

	Redfish/Swordfish	NVMe / NVMe-oF
Property	Links.HostingStorageSystems	N/A
Type	Collection(ComputerSystem.ComputerSystem)	N/A
Description	The storage systems that host this storage subsystem.	N/A
LongDescription	This property shall contain an array of links to resources of type ComputerSystem that represent the storage systems that host this storage subsystem. The members of this array shall be in the StorageSystems resource collection off the service root.	N/A
Mandatory	Optional Recommended for devices with an NVMe front end interface such as opaque arrays.	
Notes	For devices with an NVMe front end interface, e.g., opaque arrays), this refers to the ComputerSystem instances providing the NVMe front end, modeling the device's controller(s).	The functionality comes from the underlying implementation and does not originate in the NVMe specs

${\bf 6.3.2.12\; Links. NVMeoFD is covery Subsystems}$

The mapping for Links. NVMeoFDiscoverySubsystems is summarized in +@tbl: Table 17.

Table 17: Links.NVMeoFDiscoverySubsystems mapping

	Redfish/Swordfish	NVMe / NVMe-oF
Property	Links.NVMeoFDiscoverySubsystems	N/A
Type	Collection(Storage.Storage)	N/A
Description	An array of links to the discovery subsystems that discovered this subsystem in an NVMe-oF environment.	N/A
LongDescription	This property shall contain an array of links to resources of type Storage	N/A

	Redfish/Swordfish	NVMe / NVMe-oF
	that represent the discovery subsystems that discovered this subsystem in an NVMe-oF environment.	
Mandatory	Optional Recommended for devices with an NVMe front end interface such as opaque arrays; required for use in NVMe-oF environments and environments using discovery controllers.	
Notes	This information should be constructed from the Swordfish service. There is not a known mapping to NVMe-oF information at this time.	

6.3.2.13 Links.SimpleStorage

The mapping for Links.SimpleStorage is summarized in Table 18.

Table 18: Links.SimpleStorage mapping

	Redfish/Swordfish	NVMe / NVMe-oF
Property	Links.SimpleStorage	N/A
Type	SimpleStorage.SimpleStorage	N/A
Description	The link to the simple storage instance that corresponds to this storage.	N/A
LongDescription	This property shall contain a link to a resource of type SimpleStorage that represents the same storage subsystem as this resource.	N/A
Mandatory	Do Not Implement	
Notes		

${\bf 6.3.2.14\ NVMeSubsystem Properties. NVMeConfiguration Lock State}$

The mapping for NVMeSubsystemProperties.NVMeConfigurationLockState is summarized in Table 19.

Table 19: NVMeSubsystemProperties.NVMeConfigurationLockState mapping

	Redfish/Swordfish	NVMe / NVMe-oF
Property	NVMeSubsystemProperties.NVMeConfigurationLockState	N/A (Sub- properties map to NVMe Command and Feature Lockdown)
Туре	ComplexType	N/A
Description	Set of configurable features that are able to be locked on an NVMe Subsystem, and their current lock state.	
LongDescription		
Mandatory	Optional	
Notes	See section Mapping NVMe Command and Feature Lockdown to "ConfigurationLocked" for detailed behavior and mapping description.	

$6.3.2.15\ NV Me Subsystem Properties. NV Me Configuration Lock State. Firmware Commit$

The mapping for NVMeSubsystemProperties.NVMeConfigurationLockState.FirmwareCommit is summarized in Table 20.

Table 20: NVMeSubsystemProperties.NVMeConfigurationLockState.FirmwareCommit mapping

	Redfish/Swordfish	NVMe / NVMe-oF
Property	NVMeSubsystemProperties.NVMeC onfigurationLockState.FirmwareCo mmit	NVM Spec: Property / Field: NVMe 2.od: Identify Command / Identify Controller data structure (CNS 01h) - Optional Admin Command Support (OACS) NVM Spec: Section:Figure NVMe 2.od: Section 5.17.2.1: Figure 275 - 257:256, Bytes 13:08) Get log page specifying the Command and Feature Lockdown (Log Page Identifier 14h) NVM Spec: Section:Figure NVMe 2.od: Section 5.16.1.20 (Figure 260)
Type	Storage.v1_17_o.ConfigLockOptions	Log Page

	Redfish/Swordfish	NVMe / NVMe-oF
	 Unlocked: Command is supported, able to be locked, and the current state is unlocked. Locked: Command is supported, able to be locked, and the current state is locked. LockdownUnsupported: Command is supported, able to be locked, and the current state is locked. CommandUnsupported: Command is not supported, therefore lockdown does not apply. 	
Description	Ability to perform the NVMe defined FirmwareCommit command.	If the FirmwareCommit feature is able to be locked down, it's corresponding opcode, 10h, will be reported in the command and feature lockdown log page (bytes 13:08).
LongDescription	This has three states: Enabled, Disab led, and Partial. • Enabled: All supported propertie s, as reported in the Configuratio nLockState, that are part of the TargetConfigurationLockLevel are locked. • Disabled: All supported properties, as reported in the ConfigurationLockState, that are part of the TargetConfigurationLockLevel are unlocked. • Partial: The properties, as reported in the ConfigurationLockState, that are part of the TargetConfigurationLockState, that are part of the TargetConfigurationLockState, that are part of the TargetConfigurationLockLevel are not consistently locked or unlocked. Service s shall reject modification requests that contain the value Partial.	Command and Feature Lockdown is used to prohibit the execution of commands submitted to NVM Express controllers and/or Management Endpoints in an NVM subsystem. Commands and Feature Identifiers are defined with the following scopes: • Admin Command Set commands defined by the Opcode field; • Set Features command features defined by the Feature Identifier field; • Management Interface Command Set commands defined by the Opcode field yield the Opcode field; and • PCIe Command Set commands defined by the Opcode field (refer to the NVM Express Management Interface Specification).
Mandatory	Optional	Mandatory to implement OACS; FirmwareCommit feature lockdown support is optional. If able to be supported (in log page 14), use the

	Redfish/Swordfish	NVMe / NVMe-oF
		lockdown command to lock and unlock correspond to client requests.
Notes	See section Mapping NVMe Comma	
	nd and Feature Lockdown to	
	"ConfigurationLocked" for deta	
	iled behavior and mapping descripti	
	on.	

$6.3.2.16\\NVMe Subsystem Properties. NVMe Configuration Lock State. Firmware Image Download$

The mapping for

 $\label{lockState.FirmwareImageDownload} is summarized in Table~{\bf 21}.$

Table 21: NVMeSubsystemProperties.NVMeConfigurationLockState.FirmwareImageDownload mapping

	Redfish/Swordfish	NVMe / NVMe-oF
Property	NVMeSubsystemProperties.NVMeC onfigurationLockState.FirmwareIma geDownload	NVM Spec: Property / Field: NVMe 2.0d: Lockdown - NVM Spec: Section:Figure NVMe 2.0d: Section 5.19: Figure 292 - 06:00) Get log page specifying and controlling the Command and Feature Lockdown (Log Page Identifier 14h) NVM Spec: Section:Figure NVMe 2.0d: Section 5.16.1.20 (Figure 260), bytes 13:08 Log page indicating which commands and features are supported and currently set.
Туре	Storage.v1_17_o.ConfigLockOptions • Unlocked: Command is supporte d, able to be locked, and the current state is unlocked. • Locked: Command is supported, a ble to be locked, and the current stat e is locked.	Log Page

	Redfish/Swordfish	NVMe / NVMe-oF
	 LockdownUnsupported: Comma nd is supported, able to be locked, a nd the current state is locked. CommandUnsupported: Comman d is not supported, therefore lockdo wn does not apply. 	
Description	Ability to perform the NVMe defined FirmwareImageDownload comman d.	If the FirmwareImageDownload feature is able to be locked down, it's corresponding opcode, 11h, will be reported in the command and feature lockdown log page (bytes 13:08).
LongDescription	This has three states: Enabled, Disab led, and Partial. • Enabled: All supported propertie s, as reported in the Configuratio nLockState, that are part of the TargetConfigurationLockLevel are locked. • Disabled: All supported properties, as reported in the ConfigurationLockState, that are part of the TargetConfigurationLockLevel are unlocked. • Partial: The properties, as reported in the ConfigurationLockState, that are part of the TargetConfigurationLockState, that are part of the TargetConfigurationLockState, that are part of the TargetConfigurationLockLevel are not consistently locked or unlocked. Service shall reject modification requests that contain the value Partial.	Command and Feature Lockdown is used to prohibit the execution of commands submitted to NVM Express controllers and/or Management Endpoints in an NVM subsystem. Commands and Feature Identifiers are defined with the following scopes: • Admin Command Set commands defined by the Opcode field; • Set Features command features defined by the Feature Identifier field; • Management Interface Command Set commands defined by the Opcode field yethe Opcode field; and • PCIe Command Set commands defined by the Opcode field (refer to the NVM Express Management Interface Specification).
Mandatory	Optional	Mandatory to implement OACS; FirmwareImageDownload feature lockdown support is optional. If able to be supported (in log page 14), use the lockdown command to lock and unlock correspond to client requests.
Notes	See section Mapping NVMe Comma nd and Feature Lockdown to "ConfigurationLocked" for deta	

Redfish/Swordfish	NVMe / NVMe-oF
iled behavior and mapping descripti	
on.	

${\bf 6.3.2.17\ NVMeSubsystem Properties. NVMeConfiguration LockState. Lockdown}$

The mapping for NVMeSubsystemProperties.NVMeConfigurationLockState.Lockdown is summarized in Table 22.

Table 22: NVMeSubsystemProperties.NVMeConfigurationLockState.Lockdown mapping

	Redfish/Swordfish	NVMe / NVMe-oF
Property	NVMeSubsystemProperties.NVMeC onfigurationLockState.Lockdown	NVM Spec: Property / Field: NVMe 2.0d: Identify Command / Identify Controller data structure (CNS 01h) - Optional Admin Command Support (OACS) NVM Spec: Section:Figure NVMe 2.0d: Section 5.17.2.1: Figure 275 - 257:256, Bit 10) Get log page specifying the Command and Feature Lockdown (Log Page Identifier 14h) NVM Spec: Section:Figure NVMe 2.0d: Section 5.16.1.20
Туре	Storage.v1_17_o.ConfigLockOptions • Unlocked: Command is supporte d, able to be locked, and the current state is unlocked. • Locked: Command is supported, a ble to be locked, and the current stat e is locked. • LockdownUnsupported: Comma nd is supported, able to be locked, a nd the current state is locked. • CommandUnsupported: Comman d is not supported, therefore lockdo wn does not apply.	Log Page
Description	Ability to perform the NVMe defined Lockdown command.	The Lockdown command is used to control the Command and Feature Lockdown capability which configures the prohibition or

	Redfish/Swordfish	NVMe / NVMe-oF
		allowance of execution of the specified command or Set Features command targeting a specific Feature Identifier. After a successful completion of a Lockdown command prohibiting a command or Feature Identifier, all controllers, if applicable, and all management endpoints, if applicable, in the NVM subsystem behave as requested.
LongDescription	This has three states: Enabled, Disab led, and Partial. • Enabled: All supported propertie s, as reported in the Configuratio nLockState, that are part of the TargetConfigurationLockLevel are locked. • Disabled: All supported properties, as reported in the ConfigurationLockState, that are part of the TargetConfigurationLockLevel are unlocked. • Partial: The properties, as reported in the ConfigurationLockState, that are part of the TargetConfigurationLockState, that are part of the TargetConfigurationLockState, that are part of the TargetConfigurationLockLevel are not consistently locked or unlocked. Service s shall reject modification requests that contain the value Partial.	Command and Feature Lockdown is used to prohibit the execution of commands submitted to NVM Express controllers and/or Management Endpoints in an NVM subsystem. Commands and Feature Identifiers are defined with the following scopes: • Admin Command Set commands defined by the Opcode field; • Set Features command features defined by the Feature Identifier field; • Management Interface Command Set commands defined by the Opcode field; and • PCIe Command Set commands defined by the Opcode field (refer to the NVM Express Management Interface Specification).
Mandatory	Optional	Mandatory to implement OACS; Lockdown feature is optional. If able to be supported (in log page 14), use the lockdown command to lock and unlock correspond to client requests.
Notes	See section Mapping NVMe Comma nd and Feature Lockdown to "ConfigurationLocked" for deta iled behavior and mapping descripti on.	

${\bf 6.3.2.18\ NVMeSubsystem Properties. NVMeConfiguration Lock State. Security Send}$

The mapping for NVMeSubsystemProperties.NVMeConfigurationLockState.SecuritySend is summarized in Table 23.

Table 23: NVMeSubsystemProperties.NVMeConfigurationLockState.SecuritySend mapping

	Redfish/Swordfish	NVMe / NVMe-oF
Property	NVMeSubsystemProperties.NVMeC onfigurationLockState.SecuritySend	NVM Spec: Property / Field: NVMe 2.od: Identify Command / Identify Controller data structure (CNS 01h) - Optional Admin Command Support (OACS) NVM Spec: Section:Figure NVMe 2.od: Section 5.17.2.1: Figure 275 - 257:256, Bytes 13:08) Get log page specifying the Command and Feature Lockdown (Log Page Identifier 14h) NVM Spec: Section:Figure NVMe 2.od: Section 5.16.1.20 (Figure 260)
Type	Storage.v1_17_o.ConfigLockOptions • Unlocked: Command is supporte d, able to be locked, and the current state is unlocked. • Locked: Command is supported, a ble to be locked, and the current stat e is locked. • LockdownUnsupported: Comma nd is supported, able to be locked, a nd the current state is locked. • CommandUnsupported: Comman d is not supported, therefore lockdo wn does not apply.	Log Page
Description	Ability to perform the NVMe defined SecuritySend command.	If the SecuritySend feature is able to be locked down, it's corresponding opcode, 81h, will be reported in the command and feature lockdown log page (bytes 13:08).
LongDescription	This has three states: Enabled, Disab led, and Partial.	Command and Feature Lockdown is used to prohibit the execution of

	Redfish/Swordfish	NVMe / NVMe-oF
	 Enabled: All supported properties, as reported in the Configuration nLockState, that are part of the TargetConfigurationLockLevel are locked. Disabled: All supported properties, as reported in the ConfigurationLockState, that are part of the TargetConfigurationLockLevel are unlocked. Partial: The properties, as reported in the ConfigurationLockState, that are part of the TargetConfigurationLockState, that are part of the TargetConfigurationLockState, that are part of the TargetConfigurationLockLevel are not consistently locked or unlocked. Service shall reject modification requests that contain the value Partial. 	commands submitted to NVM Express controllers and/or Management Endpoints in an NVM subsystem. Commands and Feature Identifiers are defined with the following scopes: • Admin Command Set commands defined by the Opcode field; • Set Features command features defined by the Feature Identifier field; • Management Interface Command Set commands defined by the Opcode field; and • PCIe Command Set commands defined by the Opcode field (refer to the NVM Express Management Interface Specification).
Mandatory	Optional	Mandatory to implement OACS; SecuritySend feature lockdown support is optional. If able to be supported (in log page 14), use the lockdown command to lock and unlock correspond to client requests.
Notes	See section Mapping NVMe Comma nd and Feature Lockdown to "ConfigurationLocked" for deta iled behavior and mapping descripti on.	

6.3.2.19 NVMeSubsystemProperties.NVMeConfigurationLockState.VPDWrite

The mapping for NVMeSubsystemProperties.NVMeConfigurationLockState.VPDWrite is summarized in Table 24.

Table 24: NVMeSubsystemProperties.NVMeConfigurationLockState.VPDWrite mapping

	Redfish/Swordfish	NVMe / NVMe-oF
Property	NVMeSubsystemProperties.NVMeC onfigurationLockState.VPDWrite	NVM Spec: Property / Field: NVMe 2.0d: Identify Command / Identify Controller data structure (CNS 01h) - Optional Admin

	Redfish/Swordfish	NVMe / NVMe-oF
		Command Support (OACS) NVM Spec: Section:Figure NVMe 2.od: Section 5.17.2.1: Figure 275 - 257:256) Get log page specifying the Command and Feature Lockdown (Log Page Identifier 14h) NVM Spec: Section:Figure NVMe 2.od: Section 5.16.1.20 (Figure 260)
Туре	Storage.v1_17_o.ConfigLockOptions • Unlocked: Command is supporte d, able to be locked, and the current state is unlocked. • Locked: Command is supported, a ble to be locked, and the current stat e is locked. • LockdownUnsupported: Comma nd is supported, able to be locked, a nd the current state is locked. • CommandUnsupported: Comman d is not supported, therefore lockdo wn does not apply.	Log Page
Description	Ability to perform the NVMe defined VPDWrite command.	If the VPDWrite feature is able to be locked down, it's corresponding opcode, 81h, will be reported in the command and feature lockdown log page (bytes 13:08).
LongDescription	This has three states: Enabled, Disab led, and Partial. • Enabled: All supported propertie s, as reported in the Configuratio nLockState, that are part of the TargetConfigurationLockLevel are locked. • Disabled: All supported properties, as reported in the ConfigurationLockState, that are part of the TargetConfigurationLockState, that are part of the TargetConfigurationLockLevel are unlocked.	Command and Feature Lockdown is used to prohibit the execution of commands submitted to NVM Express controllers and/or Management Endpoints in an NVM subsystem. Commands and Feature Identifiers are defined with the following scopes: • Admin Command Set commands defined by the Opcode field; • Set Features command features defined by the Feature Identifier field;

	Redfish/Swordfish	NVMe / NVMe-oF
	• Partial: The properties, as report ed in the ConfigurationLockSta te, that are part of the TargetConf igurationLockLevel are not con sistently locked or unlocked. Service s shall reject modification requests t hat contain the value Partial.	 Management Interface Command Set commands defined by the Opcode field; and PCIe Command Set commands defined by the Opcode field (refer to the NVM Express Management Interface Specification).
Mandatory	Optional	Mandatory to implement OACS; VPDWrite feature lockdown support is optional. If able to be supported (in log page 14), use the lockdown command to lock and unlock correspond to client requests.
Notes	See section Mapping NVMe Comma nd and Feature Lockdown to "ConfigurationLocked" for deta iled behavior and mapping description.	

6.3.2.20 NVMeSubsystemProperties.MaxNamespacesSupported

The mapping for NVMeSubsystemProperties.MaxNamespacesSupported is summarized in Table 25.

Table 25: NVMeSubsystemProperties.MaxNamespacesSupported mapping

	Redfish/Swordfish	NVMe / NVMe- oF
Property	NVMeSubsystemProperties.MaxNamespacesSupported	NVM Spec
		Property /
		Field: Identify
		Controller Data
		Structure (CNS
		01h)
		NVM Spec:
		Section:Figure
		NVMe 2.0:
		Section 5.17.2.1,
		Figure 276
		(Identify
		Controller Data
		Structure, I/O

	Redfish/Swordfish	NVMe / NVMe- oF
		Command Set Independent), Bytes 543:540 - Maximum Number of Allowed Namespaces (MNAN)
Туре	Edm.Decimal	Integer
Description	The maximum number of namespace attachments supported by this NVMe Subsystem.	This field indicates the maximum number of namespaces supported by the NVM subsystem.
LongDescription	This property shall contain the maximum number of namespace attachments supported by this NVMe Subsystem. If there are no limits imposed, this property should not be implemented.	This field indicates the maximum number of namespaces supported by the NVM subsystem. If this field is cleared to oh, then the maximum number of namespaces supported by the NVM subsystem is less than or equal to the value in the NN field. If the controller supports Asymmetric Namespace Access Reporting, then this field shall be set to a

	Redfish/Swordfish	NVMe / NVMe- oF
		non-zero value that is less than or equal to the NN value.
Mandatory	Optional Used when Namespace Management is implemented.	Optional
Notes	If MNAN is oh, the NVMeSubsystemProperties.MaxNamespacesSupported property should not be implemented.	

$6.3.2.21\\NVMe Subsystem Properties. Shared Names pace Controller Attachment Supported$

The mapping for

 ${\tt NVMeSubsystemProperties.SharedNamespaceControllerAttachmentSupported}\ is summarized\ in\ Table\ 26.$

Table 26: NVMeSubsystemProperties.SharedNamespaceControllerAttachmentSupported mapping

	Redfish/Swordfish	NVMe / NVMe-oF
Property	NVMeSubsystemProperties.Shared NamespaceControllerAttachmentSu pported	NVM Spec Property / Field: I/O Command Set Independent Identify Namespace data structure (CNS 08h) NVM Spec: Section:Figure NVMe 2.0: Section 5.17.2.8, Figure 281 (Identify Controller Data Structure, I/O Command Set Independent), Byte 01, bit 0 - Namespace Multi-path I/O and Namespace Sharing Capabilities (NMIC)
Type	Edm.Boolean	Bool
Description	Indicates whether the subsystem sup ports shared namespace controller a ttachment.	If set to '1', then the namespace may be attached to two or more controllers in the NVM subsystem concurrently (i.e., may be a shared namespace). If cleared to '0', then the namespace is a private namespace and is able to be attached

	Redfish/Swordfish	NVMe / NVMe-oF
		to only one controller at a time.
LongDescription	This property shall indicate whether the subsystem supports shared nam espace controller attachment. A shar ed namespace may be attached to two or more controllers in a Subsystem concurrently.	If set to '1', then the namespace may be attached to two or more controllers in the NVM subsystem concurrently (i.e., may be a shared namespace). If cleared to '0', then the namespace is a private namespace and is able to be attached to only one controller at a time.
Mandatory	Optional Used when Namespace Management is implemented.	Optional
Notes		

6.3.2.22 Name

The mapping for Name is summarized in Table 27.

Table 27: Name mapping

	Redfish/Swordfish	NVMe / NVMe-oF
Property	Name	N/A
Type	String	N/A
Description	The name of the resource or array member.	N/A
LongDescription	This object represents the name of this resource or array member. The resource values shall comply with the Redfish Specification-described requirements. This string value shall be of the 'Name' reserved word format.	N/A
Mandatory	Mandatory	
Notes	In Redfish, Name is a read-only field.	

6.3.2.23 Status.State

The mapping for Status. State is summarized in Table 28.

Table 28: Status. State mapping

	Redfish/Swordfish	NVMe / NVMe-oF
Property	Status.State	N/A
Type	Resource.State (enum)	N/A
Description	The known state of the resource, such as, enabled.	N/A
LongDescription	This property shall indicate whether and why this component is available. Enabled indicates the resource is available. Disabled indicates the resource has been intentionally made unavailable but it can be enabled. Offline indicates the resource is unavailable intentionally and requires action to make it available. InTest indicates that the component is undergoing testing. Starting indicates that the resource is becoming available. Absent indicates the resource is physically unavailable.	N/A
Mandatory	Optional Recommended to implement for NVMe front end devices such as opaque arrays.	
Notes	Possible values: Enabled / Disabled / StandbyOffline / StandbySpare / InTest / Starting / Absent / UnavaialableOffline / Deferring / Quiesced / Updating / Qualified	In general, there is no simple corresponding property or mappable set of information at this time from the NVMe Specifications. Current guidance for NVMe drives: do not implement this property. Guidance will be added in a future version of this document as this is an important concept for clients and for consistency with traditional storage devices. For opaque arrays and other similar devices with an NVMe front end, support and map these properties to the device's concepts of Enabled/Disabled/etc.

6.3.2.24 Status.Health

The mapping for Status. Health is summarized in Table 29.

Table 29: Status. Health mapping

	Redfish/Swordfish	NVMe / NVMe-oF
Property	Status.Health	NVM Spec Property / Field: Smart / Health Information Log (Log Identifier 02h) / Critical Warning / the NVM subsystem reliability has been degraded due to significant media related errors or any internal error that degrades NVM subsystem reliability NVM Spec: Section:Figure NVMe 2.0: Section 5.16.1.3, Figure 207 (Get Log Page – SMART / Health Information Log), Byte 00 (Critical Warning), Bit 02
Type	Resource.Health	8 Bit value
Description	The health state of this resource in the absence of its dependent resources.	Indicates if the NVM subsystem reliability has been degraded due to significant media related errors or any internal error that degrades NVM subsystem reliability
LongDescription	This property shall represent the health state of the resource without considering its dependent resources. The values shall conform to those defined in the Redfish Specification.	Indicates if the NVM subsystem reliability has been degraded due to significant media related errors or any internal error that degrades NVM subsystem reliability
Mandatory	Mandatory	Yes
Notes	Possible Values: OK / Warning / Critical	Implementations of more complex systems, such as opaque arrays and other similar devices with an NVMe front end, may also map this property to the device's concepts of OK/Warning/Critical.

6.3.2.25 Status.HealthRollup

The mapping for ${\tt Status.HealthRollup}$ is summarized in Table 30.

Table 30: Status. Health Rollup mapping

	Redfish/Swordfish	NVMe / NVMe-oF
Property	Status.HealthRollup	N/A
Type	Resource.Health	N/A
Description	The overall health state from the view of this resource.	N/A
LongDescription	This property shall represent the health state of the resource and its dependent resources. The values shall conform to those defined in the Redfish Specification.	N/A
Mandatory	Mandatory	
Notes	Possible Values: OK / Warning / Critical See Swordfish Specification for more information regarding Status.HealthRollup	

6.3.2.26 StorageControllers

The mapping for StorageControllers is summarized in Table 31.

Table 31: StorageControllers mapping

	Redfish/Swordfish	NVMe / NVMe-oF
Property	StorageControllers	N/A
Type	Storage.StorageControllers	N/A
Description	The set of storage controllers that this resource represents.	N/A
LongDescription	This property shall contain a set of the storage controllers that this resource represents.	N/A
Mandatory	Do Not Implement	
Notes	Deprecated for NVMe use - replaced by Controllers (type StorageController.StorageController).	

6.3.2.27 StorageGroups

The mapping for StorageGroups is summarized in Table 32.

Table 32: StorageGroups mapping

	Redfish/Swordfish	NVMe / NVMe-oF
Property	StorageGroups	N/A
Type	StorageGroup.StorageGroup	N/A
Description	All of the storage groups, each of which contains a set of volumes and endpoints that are managed as a group for mapping and masking, that belong to this storage subsystem.	N/A
LongDescription	This property shall contain a link to a resource collection of type StorageGroupsCollection. This property shall be used when implementing mapping and masking.	N/A
Mandatory	Do Not Implement	
Notes	N/A for NVMe use cases. Deprecated by Connections.	

6.3.2.28 StoragePools

The mapping for StoragePools is summarized in Table 33.

Table 33: StoragePools mapping

	Redfish/Swordfish	NVMe / NVMe-oF
Property	StoragePools	N/A
Type	Storage Pool Collection. Storage Pool Collection	N/A
Description	The set of all storage pools that are allocated by this storage subsystem. A storage pool is the set of storage capacity that can be used to produce volumes or other storage pools.	N/A
LongDescription	This property shall contain a link to a resource collection of type StoragePoolCollection. This property shall be used when an abstraction of media, rather than references to individual media, are used as the storage data source.	N/A
Mandatory	Optional; Use when the subsystem contains endurance groups and sets, represented by	

	Redfish/Swordfish	NVMe / NVMe-oF
	StoragePool resources.	
Notes	This collection contains a pointer to the resources in the StoragePool collection, including all defined endurance groups and sets in the subsystem.	

${\bf 6.3.2.29}\ Target Configuration Lock Level$

The mapping for TargetConfigurationLockLevel is summarized in Table 34.

Table 34: TargetConfigurationLockLevel mapping

	Redfish/Swordfish	NVMe / NVMe-oF
Property	TargetConfigurationLockLevel	N/A
Туре	enum (TargetConfigurationLockLevel)	N/A
Description	Indicates the target configuration lock level for the drive resource. This corresponds to the ConfigurationLock and ConfigurationLockState for the storage subsystem type.	N/A
LongDescription	This property shall indicate the target configuration lock level for the drive resource. This corresponds to the ConfigurationLock and ConfigurationLockState for the storage subsystem type.	N/A
Mandatory	Optional; Use when the subsystem contains endurance groups and sets, represented by StoragePool resources.	
Notes	The Standard enum is defined as the standard configuration lock level, corresponding to applying firmware, and updating security keys. See section Mapping NVMe Command and Feature Lockdown to "ConfigurationLocked" for	

Redfish/Swordfish	NVMe / NVMe-oF
detailed behavior and mapping description.	

6.3.2.30 Volumes

The mapping for Volumes is summarized in Table 35.

Table 35: Volumes mapping

	Redfish/Swordfish	NVMe / NVMe-oF
Property	Volumes	N/A
Type	VolumeCollection.VolumeCollection	N/A
Description	The set of volumes instantiated by this storage subsystem.	N/A
LongDescription	This property shall contain a link to a Resource of type VolumeCollection that contains the set of storage volumes allocated to this instance of an storage subsystem.	N/A
Mandatory	Optional Required for NVMe drives, as well as opaque arrays and other similar devices with an NVMe front end.	
Notes	This is a collection of Namespaces that belong to this NVM Subsystem. Refer to the Volume schema for details of the instance information.	

6.4 NVM Controllers

The Redfish/Swordfish StorageControllers schema is used to represent an NVM Controller.

There are three different types of NVM Controllers: Admin, Discovery, and IO.

6.5 Admin Controller

6.5.1 Mockup

The following mockup shows a sample representation of the StorageController schema used to represent an Admin Controller.

```
"@odata.type": "#StorageController.v1 3 0.StorageController",
"Name": "NVMe Admin Controller",
"Description": "Single NVMe Admin Controller for in-band admin command access.",
"Status": {
    "State": "Enabled",
    "Health": "OK"
"Id": "NVMeAdminController",
"Model": "NVMe Connect Array",
"SerialNumber": "NVME123456",
"PartNumber": "NVM44",
"FirmwareVersion": "1.0.0",
"SupportedControllerProtocols": [
    "PCIe"
],
"NVMeControllerProperties": {
    "ControllerType": "Admin",
    "NVMeVersion": "1.3",
    "NVMeControllerAttributes": {
        "SupportsSQAssociations": false,
        "SupportsTrafficBasedKeepAlive": false,
        "SupportsExceedingPowerOfNonOperationalState": false,
        "Supports128BitHostId": false,
        "SupportsReservations": false
  "NVMeSMARTCriticalWarnings": {
    "MediaInReadOnly": false,
    "OverallSubsystemDegraded": false,
    "SpareCapacityWornOut": false
  "MaxQueueSize": 1
},
"Links": {
    "NetworkDeviceFunctions": [
            "@odata.id": "/redfish/v1/Chassis/NVMeOpaqueArray/NetworkAdapters/
    OpaqueArrayNetworkAdapter/NetworkDeviceFunctions/11100"
       },
            "@odata.id": "/redfish/v1/Chassis/NVMeOpaqueArray/NetworkAdapters/
    OpaqueArrayNetworkAdapter/NetworkDeviceFunctions/11101"
       },
            "@odata.id": "/redfish/v1/Chassis/NVMeOpaqueArray/NetworkAdapters/
    OpaqueArrayNetworkAdapter/NetworkDeviceFunctions/11102"
       },
        {
```

6.5.2 Property Mapping

6.5.2.1 Actions.#StorageController.RunSelfTest

The mapping for Actions. #StorageController.RunSelfTest is summarized in Table 36.

Table 36: Actions.#StorageController.RunSelfTest mapping

	Redfish/Swordfish	NVMe / NVMe-oF
Property	Actions.#StorageController.RunSelfTest	NVM Spec Property / Field: Device Self-test Command
		NVM Spec: Section:Figure NVM Base Specification 2.0: Section 5.9
Type	Action (Special form of POST)	NVMe Administrative command
Description	This action is used to initiate a self-test against this controller. This action should return either the ResourceSelfTestFailed or ResourceSelfTestCompleted event.	The Device Self-test command is used to start a device self-test operation or abort a device self-test operation
LongDescription	This action is used to initiate a self-test against this controller. This action should return either the ResourceSelfTestFailed or ResourceSelfTestCompleted event.	The Device Self-test command is used to start a device self-test operation or abort a device self-test operation (refer to NVMe 2.0 Base Specification section 8.6).
Mandatory	Optional	Optional
Notes		The Device Self-test command is used specifically to: a) start a short device self-test

Redfish/Swordfish	NVMe / NVMe-oF
	operation; b) start an extended device selftest operation; c) start a vendor specific device self-test operation; or d) abort a device self-test operation already in process.

6.5.2.2 Assembly

The mapping for Assembly is summarized in Table 37.

Table 37: Assembly mapping

	Redfish/Swordfish	NVMe / NVMe-oF
Description	The Assembly schema defines an assembly. Assembly information contains details about a device, such as part number, serial number, manufacturer, and production date. It also provides access to the original data for the assembly.	N/A
LongDescription	This Resource shall represent an assembly for a Redfish implementation. Assembly information contains details about a device, such as part number, serial number, manufacturer, and production date. It also provides access to the original data for the assembly.	N/A
Mandatory	Optional Do Not Implement for NVMe drives, or devices with NVMe front ends, such as opaque arrays.	
Notes		

6.5.2.3 AssetTag

The mapping for AssetTag is summarized in Table 38.

Table 38: Assembly mapping

	Redfish/Swordfish	NVMe / NVMe-oF
Property	AssetTag	N/A
Type	Edm.String	N/A
Description	The user-assigned asset tag for this storage controller.	N/A
LongDescription	This property shall track the storage controller for inventory purposes.	N/A
Mandatory	Opitonal Do Not Implement for NVMe Drives, or devices with NVMe front ends, such as opaque arrays.	
Notes		

6.5.2.4 CacheSummary

The mapping for CacheSummary is summarized in Table 39.

Table 39: CacheSummary mapping

	Redfish/Swordfish	NVMe / NVMe-oF
Property	CacheSummary	N/A
Type	ComplexType	N/A
Description	The cache memory of the storage controller in general detail.	N/A
LongDescription	This property shall contain properties that describe the cache memory for this resource.	N/A
Mandatory	Do Not Implement	
Notes		This property exists for hw cache reporting in other RF/SF use cases. Not used in NVMe controllers.

6.5.2.5 ControllerRates

The mapping for ControllerRates is summarized in Table 40.

Table 40: ControllerRates mapping

	Redfish/Swordfish	NVMe / NVMe-oF
Property	ControllerRates	N/A
Type	ComplexType	N/A
Description	This property describes the various controller rates used for processes such as volume rebuild or consistency checks.	N/A
LongDescription	This object shall contain all the rate settings available on the controller.	N/A
Mandatory	Do Not Implement	
Notes		

6.5.2.6 Description

The mapping for $\mbox{Description}$ is summarized in Table 41.

Table 41: Description mapping

	Redfish/Swordfish	NVMe / NVMe-oF
Property	Description	N/A
Type	String	N/A
Description	The description of this resource.	N/A
LongDescription	This object represents the description of this resource. The resource values shall comply with the Redfish Specification-described requirements.	N/A
Mandatory	Optional	
Notes	In Redfish, Description is a read- only field.	Return the common description: "An NVM Admin Controller exposes capabilities that allow a host to manage an NVM subsystem. Admin controllers support commands providing management capabilities but does not provide IO access."

6.5.2.7 FirmwareVersion

The mapping for FirmwareVersion is summarized in Table 42.

Table 42: FirmwareVersion mapping

	Redfish/Swordfish	NVMe / NVMe-oF
Property	FirmwareVersion	NVM Spec Property / Field: Identify Command / Identify Controller Data structure (CNS 01h): Firmware Revision (FR)
		NVM Spec: Section:Figure
		NVMe 2.0: Section 5.17.2.1:Figure 275: Bytes 71:64
Type	String	String
Description	The firmware version of this storage controller.	The currently active firmware revision for the domain of which this controller is a part.
LongDescription	This property shall contain the firmware version as defined by the manufacturer for the associated storage controller.	The currently active firmware revision for the domain of which this controller is a part.
Mandatory	Mandatory	Mandatory
Notes		

6.5.2.8 Identifiers

The mapping for Identifiers is summarized in Table 43.

Table 43: Identifiers mapping

	Redfish/Swordfish	NVMe / NVMe-oF
Property	Identifiers	N/A
Type	Collection(Resource.Identifier)	N/A
Description	The Durable names for the storage controller.	N/A
LongDescription	This property shall contain a list of all known durable names for the associated storage controller.	N/A
Mandatory	Optional	
Notes	Recommend not implementing. There isn't a good mapping for these in the NVMe spec to a property that	

Redfish/Swordfish	NVMe / NVMe-oF
has an appropriate / mapping to a durable name format.	

6.5.2.9 Identifiers.DurableName

The mapping for Identifiers.DurableName is summarized in Table 44.

Table 44: Identifiers.DurableName mapping

	Redfish/Swordfish	NVMe / NVMe-oF
Property	Identifiers.DurableName	N/A
Type	Variable - see notes	N/A
Description	The world-wide, persistent name of the resource.	N/A
LongDescription	This property shall contain the world-wide unique identifier for the resource. The string shall be in the Identifier.DurableNameFormat property value format.	N/A
Mandatory	Optional	
Notes	Recommend not implementing. There isn't a good mapping for these in the NVMe spec to a property that has an appropriate / mapping to a durable name format.	

${\bf 6.5.2.10\ Identifiers.} Durable Name Format$

The mapping for Identifiers.DurableNameFormat is summarized in Table 45.

Table 45: Identifiers.DurableNameFormat mapping

	Redfish/Swordfish	NVMe / NVMe-oF
Property	Identifiers.DurableNameFormat	N/A
Туре	enum (DurableNameFormat)	N/A
Description	The format of the durable name property.	N/A
LongDescription	This property shall represent the format of the DurableName property.	N/A

	Redfish/Swordfish	NVMe / NVMe-oF
Mandatory	Do Not Implement.	
Notes	There isn't a good mapping for these in the NVMe spec to a property that has an appropriate / mapping to a durable name format.	

6.5.2.11 Links.AttachedVolumes

The mapping for Links. Attached Volumes is summarized in Table 46.

Table 46: Links.AttachedVolumes mapping

	Redfish/Swordfish	NVMe / NVMe-oF
Property	Links.AttachedVolumes	N/A
Type	Collection(Volume.Volume)	N/A
Description	An array of links to volumes that are attached to this controller instance.	N/A
LongDescription	This property shall contain a link to the Resources of type Volume that are attached to this instance of storage controller.	N/A
Mandatory	Optional Do Not Implement for admin controllers.	
Notes		

6.5.2.12 Links.NetworkDeviceFunctions

The mapping for Links. NetworkDeviceFunctions is summarized in Table 47.

Table 47: Links.NetworkDeviceFunctions mapping

	Redfish/Swordfish	NVMe / NVMe-oF
Property	Links.NetworkDeviceFunctions	N/A
Type	Collection(NetworkDeviceFunction.NetworkDeviceFunction)	N/A
Description	The network device functions that provide connectivity to this controller.	N/A
LongDescription	This property shall contain an array of links to resources of	N/A

	Redfish/Swordfish	NVMe / NVMe-oF
	type NetworkDeviceFunction that represent the devices that provide connectivity to this controller.	
Mandatory	Optional. Recommended for NVMe-oF configurations and more complex devices with NVMe front ends, such as opaque arrays.	
Notes		

6.5.2.13 Location

The mapping for Location is summarized in Table 48.

Table 48: Location mapping

	Redfish/Swordfish	NVMe / NVMe-oF
Property	Location	N/A
Туре	Collection(Resource.Location)	N/A
Description	The location of the storage controller.	N/A
LongDescription	This property shall contain location information of the associated storage controller.	N/A
Mandatory	Optional Do Not Implement for NVM Drives or more complex devices with an NVMe front end, such as opaque arrays.	
Notes		

6.5.2.14 Manufacturer

The mapping for Manufacturer is summarized in Table 49.

Table 49: Manufacturer mapping

	Redfish/Swordfish	NVMe / NVMe-oF
Property	Manufacturer	NVM Spec Property / Field: Identify Command / Identify Controller Datastructure (CNS 01h)

	Redfish/Swordfish	NVMe / NVMe-oF
		/ PCI Vendor ID (VID)
		NVM Spec: Section: Figure NVMe 2.0: Section 5.17.2.1: Figure 275: Bytes 00:01
Туре	String	16-bit number in little endian format.
Description	The manufacturer of this storage controller.	The company vendor identifier
LongDescription	This property shall contain the name of the organization responsible for producing the storage controller. This organization might be the entity from whom the storage controller is purchased, but this is not necessarily true.	The company vendor identifier that is assigned by the PCI SIG. This is the same value as reported in the ID register
Mandatory	Optional	NVMe: Mandatory NVMe-oF: DNI
Notes	End clients expect to see the name of the company (e.g.; Contoso, BestVendor). While the value may be filled from the IdentifyController PCI Vendor ID, it would be preferable to have this filled with the actual string value of the company name.	

6.5.2.15 Model

The mapping for Model is summarized in Table 50.

Table 50: Model mapping

	Redfish/Swordfish	NVMe / NVMe-oF
Property	Model	NVM Spec Property / Field: Identify Command / Identify Controller Datastructure (CNS 01h) / Model Number (MN) NVM Spec: Section: Figure

	Redfish/Swordfish	NVMe / NVMe-oF
		NVMe 2.0: Section 5.17.2.1: Figure 275: Bytes 24:63
Type	String	String
Description	The model number for the storage controller.	Model Number (MN)
LongDescription	This property shall contain the name by which the manufacturer generally refers to the storage controller.	Contains the model number for the NVM subsystem that is assigned by the vendor as an ASCII string. Refer to NVMe 2.0 Section 7.10 for unique identifier requirements. Refer to NVMe 2.0 Section 1.5 for ASCII string requirements
Mandatory	Recommended	Mandatory
Notes		

6.5.2.16 Name

The mapping for Name is summarized in Table 51.

Table 51: Name mapping

	Redfish/Swordfish	NVMe / NVMe-oF
Property	Name	NVM Spec Property / Field: Identify Command / Identify Controller Data Data structure (CNS o1h) / Controller ID (CNTLID) NVM Spec: Section:Figure NVMe 2.0: Section 5.17.2.1: Figure
		275: Bytes 78:79
Type	String	16-bit hex value
Description	The name of the resource or array member.	Controller ID
LongDescription	This object represents the name of this resource or array member. The resource values shall comply with the Redfish Specification-described requirements. This string value shall	The NVM subsystem unique controller identifier associated with the controller.

	Redfish/Swordfish	NVMe / NVMe-oF
	be of the 'Name' reserved word format.	
Mandatory	Mandatory	Mandatory
Notes	In Redfish, Name is a read-only field.	Map the CNTLID field to a string with the format: "oxABCD"

6.5.2.17 NVMeControllerProperties.ControllerType

The mapping for NVMeControllerProperties.ControllerType is summarized in Table 52.

Table 52: NVMeControllerProperties.ControllerType mapping

	Redfish/Swordfish	NVMe / NVMe-oF
Property	NVMeControllerProperties.ControllerType	NVM Spec Property / Field: Identify Command / Identify Controller Datastructure (CNS 01h) / Controller Type (CNTRL_TYPE) NVM Spec: Section:Figure NVMe 2.0: Section 5.17.2.1: Figure 275: Bytes 111
Type	StorageController.v1_o_o.NVMeControllerType	Hex value
Description	This property specifies the type of NVMe Controller.	Controller Type
LongDescription	This property shall specify the type of NVMe Controller.	This field specifies the controller type. Values reported: Oh Reserved (controller type not reported) 1h I/O controller 2h Discovery controller 3h Administrative controller
Mandatory	Mandatory	Mandatory
Notes	This property must be used to specify the type of NVMe Controller. For an admin controller, set to Admin.	For Admin Controller - value in Identify Controller is '03h'.

Redfish/Swordfish	NVMe / NVMe-oF
	Return "Admin"

6.5.2.18 NVMeControllerProperties.NVMeVersion

The mapping for NVMeControllerProperties.NVMeVersion is summarized in Table 53.

Table 53: NVMeControllerProperties.NVMeVersion mapping

	Redfish/Swordfish	NVMe / NVMe-oF
Property	NVMeControllerProperties.NVMeVersion	NVM Spec Property / Field: Identify Command / Identify Controller Datastructure (CNS 01h) / Version (VER)
		NVM Spec: Section:Figure
		NVMe 2.0: Section 5.17.2.1: Figure 275: Bytes 80:83
Type	String	32-bit value.
Description	The version of the NVMe Base Specification supported.	Version (VER)
LongDescription	This property shall specify the type of NVMe Controller.	Indicates the major, minor, and tertiary version of the NVM Express base specification that the controller implementation supports. bits 31:16 indicate the major version bits 15:08 indicate the minor version bits 07:00 indicate the tertiary version number
Mandatory	Optional	Mandatory
Notes		Implementations compliant to NVM Express Base Specification revision 1.2 or later shall report a non-zero value in this field. Valid versions of the specification are: 1.0, 1.1, 1.2, 1.2.1, 1.3, 1.4,

Redfish/Swordfish	NVMe / NVMe-oF
	and 2.0.

6.5.2.19 NVMeControllerProperties.NVMeControllerAttributes. ReportsNamespaceGranularity

The mapping for NVMeControllerProperties.NVMeControllerAttributes. ReportsNamespaceGranularity is summarized in Table 54.

Table 54: NVMeControllerProperties.NVMeControllerAttributes. ReportsNamespaceGranularity mapping

	Redfish/Swordfish	NVMe / NVMe-oF
Property	NVMeControllerProperties.NVMeCo ntrollerAttributes.ReportsNamespac eGranularity	NVM Spec Property / Field: Identify Command / Identify Controller Datastructure (CNS 01h) / Controller Attributes (CTRATT): Bit 07 (Namespace Granularity) NVM Spec: Section:Figure
		NVMe 2.0: Section 5.17.2.1: Figure 275: Bytes 96:99: Bit 07
Type	Boolean	Single bit (bool)
Description	Indicates whether or not the controll er supports reporting of Namespace Granularity.	Indicates whether or not the controller supports reporting of Namespace Granularity.
LongDescription	This property shall indicate whether or not the controller supports report ing of Namespace Granularity.	This property shall indicate whether or not the controller supports reporting of Namespace Granularity.
Mandatory	Optional Recommended for NVM Drives and more complex devices with NVMe fr ont ends, such as opaque arrays.	
Notes		

6.5.2.20 NVMeControllerProperties.NVMeControllerAttributes. SupportsSQAssociations

 $The \ mapping \ for \ {\tt NVMeControllerProperties.NVMeControllerAttributes.}$

SupportsSQAssociations is summarized in Table 55.

Table 55: NVMeControllerProperties.NVMeControllerAttributes. SupportsSQAssociations Mapping

	Redfish/Swordfish	NVMe / NVMe-oF
Property	NVMeControllerProperties.NVMeCo ntrollerAttributes.SupportsSQAssoci ations	NVM Spec Property / Field: Identify Command / Identify Controller Datastructure (CNS 01h) / Controller Attributes (CTRATT): Bit 08 (SQ Associations) NVM Spec: Section:Figure NVMe 2.0: Section 5.17.2.1: Figure 275: Bytes 96:99: Bit 08
Туре	Boolean	Single bit (bool)
Description	Indicates whether or not the controll er supports SQ Associations.	Indicates whether or not the controller supports SQ Associations.
LongDescription	This property shall indicate whether or not the controller supports SQ As sociations.	This property shall indicate whether or not the controller supports SQ Associations.
Mandatory	Optional	Mandatory
Notes		

$6.5.2.21\ NV Me Controller Properties. NV Me Controller Attributes.$ Supports Traffic Based Keep Alive

The mapping for

NVMeControllerProperties.NVMeControllerAttributes.SupportsTrafficBasedKeepAliv e is summarized in Table 56.

Table 56: NVMeControllerProperties.NVMeControllerAttributes.SupportsTrafficBasedKeepAlive mapping

	Redfish/Swordfish	NVMe / NVMe-oF
Property	NVMeControllerProperties.NVMeCo ntrollerAttributes.SupportsTrafficBa sedKeepAlive	NVM Spec Property / Field: Identify Command / Identify Controller Datastructure (CNS 01h) / Controller Attributes (CTRATT): Bit 06 (Traffic Based Keep Alive Support – TBKAS)

	Redfish/Swordfish	NVMe / NVMe-oF
		NVM Spec: Section:Figure
		NVMe 2.0: Section 5.17.2.1: Figure 275: Bytes 96:99: Bit 06
Туре	Boolean	Single bit (bool)
Description	Indicates whether or not the controll er supports restarting KeepAlive Ti mer if traffic is processed from an ad min command or IO during KeepAli ve Timeout interval.	Indicates if the the host and controller are allowed to restart the Traffic Based Keep Alive Timer in the presence of Admin or I/O command processing.
LongDescription	This property shall indicate whether or not the controller supports restart ing KeepAlive Timer if traffic is processed from an admin command or I O during KeepAlive Timeout interval.	This property shall indicate whether or not the the host and controller are allowed to restart the Traffic Based Keep Alive Timer in the presence of Admin or I/O command processing.
Mandatory	Optional Mandatory for Ethernet-Attach Driv es; Mandatory for more complex device s with NVMe front ends, such as opa que arrays.	Mandatory
Notes		

$6.5.2.22\ NV Me Controller Properties. NV Me Controller Attributes.$ Supports Exceeding Power Of Non Operational State

The mapping for NVMeControllerProperties.NVMeControllerAttributes. SupportsExceedingPowerOfNonOperationalState is summarized in Table 57.

Table 57: NVMeControllerProperties.NVMeControllerAttributes. SupportsExceedingPowerOfNonOperationalState mapping

	Redfish/Swordfish	NVMe / NVMe-oF
Property	NVMeControllerProperties.NVMeCo	NVM Spec Property / Field:
	ntrollerAttributes.	Identify Command / Identify
		Controller Datastructure (CNS 01h)
	SupportsExceedingPowerOfNonOpe	/ Controller Attributes (CTRATT):
	rationalState	Bit 01 (Non-Operational Power State

	Redfish/Swordfish	NVMe / NVMe-oF
		Permissive Mode)
		NVM Spec: Section:Figure
		NVMe 2.0: Section 5.17.2.1: Figure 275: Bytes 96:99: Bit 01
Туре	Boolean	Single bit (bool)
Description	Indicates whether or not the controll er supports exceeding Power of Non Operational State in order to execute controller initiated background oper ations in a non-operational power st ate.	Indicates whether or not the controller supports host control of whether the controller may temporarily exceed the power of a non-operational power state for the purpose of executing controller initiated background operations in a non-operational power state (i.e., Non-Operational Power State Permissive Mode supported).
LongDescription	This property shall indicate whether or not the controller supports exceed ing Power of NonOperational State in order to execute controller initiate d background operations in a non-operational power state.	This property indicates whether or not the controller supports host control of whether the controller may temporarily exceed the power of a non-operational power state for the purpose of executing controller initiated background operations in a non-operational power state (i.e., Non-Operational Power State Permissive Mode supported).
Mandatory	Optional	Mandatory
Notes		

$6.5.2.23\ NV Me Controller Properties. NV Me Controller Attributes.$ Supports 128 Bit Host Id

The mapping for NVMeControllerProperties.NVMeControllerAttributes. Supports128BitHostId is summarized in Table 58.

Table 58: NVMeControllerProperties.NVMeControllerAttributes. Supports128BitHostId mapping

	Redfish/Swordfish	NVMe / NVMe-oF
Property	NVMeControllerProperties.NVMeCo	NVM Spec Property / Field:
	ntrollerAttributes.Supports128BitH	Identify Command / Identify

	Redfish/Swordfish	NVMe / NVMe-oF
	ostId	Controller Datastructure (CNS 01h) / Controller Attributes (CTRATT): Bit 00
		NVM Spec: Section:Figure
		NVMe 2.0: Section 5.17.2.1: Figure 275: Bytes 96:99: Bit 00
Type	Boolean	Single bit (bool)
Description	Indicates whether or not the controll er supports a 128-bit Host Identifier.	Indicates whether or not the controller supports a 128-bit Host Identifier.
LongDescription	This property shall indicate whether or not the controller supports a 12 8-bit Host Identifier.	This property shall indicate whether or not the controller supports a 128-bit Host Identifier.
Mandatory	Mandatory	Mandatory
Notes		

6.5.2.24 NVMeControllerProperties.MaxQueueSize

The mapping for ${\tt NVMeControllerProperties.MaxQueueSize}$ is summarized in Table 59.

Table 59: NVMeControllerProperties.ANACharacteristics mapping

	Redfish/Swordfish	NVMe / NVMe-oF
Property	NVMeControllerProperties.MaxQueueSize	NVM Spec Property / Field: Property Get Command / Controller Capabilities (CAP) - Offset oh / Maximum Queue Entries Supported (MQES) NVM Spec: Section:Figure NVMe 2.0: Section 3.1.3.1: Figure 36: Bits 15:00
Туре	Int64	16-bit value
Description	Indicates the maximum individual queue size that an NVMe IO Controller supports.	Indicates the maximum individual queue size that the controller supports.
LongDescription	This property shall contain the maximum	Indicates the maximum

	Redfish/Swordfish	NVMe / NVMe-oF
	individual queue entry size supported per queue. This is a zero-based value, where the minimum value is one, indicating two entries.	individual queue size that the controller supports. This is a o's based value. The minimum value is 1h, indicating two entries.
Mandatory	Optional Mandatory for more complex devices with NVMe front ends, such as opaque arrays.	Mandatory
Notes	For PCIe, this applies to both submission and completion queues. For NVMe-oF, this applies to only submission queues.	For NVMe over PCIe implementations, this value applies to the I/O Submission Queues and I/O Completion Queues that the host creates. For NVMe over Fabrics implementations, this value applies to only the I/O Submission Queues that the host creates.

${\bf 6.5.2.25\ NVMeController Properties. ANA Characteristics}$

The mapping for ${\tt NVMeControllerProperties.ANACharacteristics} \ is \ summarized \ in \ Table \ 60.$

Table 60: NNVMeControllerProperties.ANACharacteristics mapping

	Redfish/Swordfish	NVMe / NVMe-oF
Property	NVMeControllerProperties.ANACharacteristics	NVM Spec Property / Field: Asymmetric Namespace Access Log (Log ID och) NVM Spec: Section:Figure NVMe 2.0: Section 5.16.1.13: Figures 221 and 222

	Redfish/Swordfish	NVMe / NVMe-oF
Type	Collection(StorageController.v1_o_o.ANACharacteristics)	Log Page.
Description	This property contains the combination of ANA type and volume information.	This log consists of a header describing the log and descriptors containing the asymmetric namespace access information for ANA Groups
LongDescription	This property shall contain the combination of ANA type and volume information.	This log consists of a header describing the log and descriptors containing the asymmetric namespace access information for ANA Groups that contain namespaces that are attached to the controller processing the command. ANA Group Descriptors shall be returned in ascending ANA Group Identifier order
Mandatory	Do Not Implement	Prohibited
Notes		

$6.5.2.26\\NVMe Controller Properties. NVMe SMART Critical Warnings. Over all System Degraded$

The mapping for

NVMeControllerProperties.NVMeSMARTCriticalWarnings.OverallSystemDegraded is summarized in Table 61.

Table 61: NVMeControllerProperties.NVMeSMARTCriticalWarnings.OverallSystemDegraded mapping

	Redfish/Swordfish	NVMe / NVMe-oF
Property	NVMeControllerProperties.NVMeS MARTCriticalWarnings.OverallSyste mDegraded	NVM Spec Property / Field: SMART / Health Information Log (Log ID 02h) / Critical Warning / Subsystem Reliability has been degraded
		NVM Spec: Section:Figure
		NVMe 2.0: Section 5.16.1.3: Figure 207: Bytes 00, Bits 02
Type	Boolean	Single bit (bool)
Description	Indicates that the NVM subsystem r eliability has been compromised.	Indicates that the NVM subsystem reliability has been degraded due to significant media related errors or any internal error that degrades NVM subsystem reliability.
LongDescription	This property shall indicate that the NVM subsystem reliability has been compromised.	This property Indicates that the NVM subsystem reliability has been degraded due to significant media related errors or any internal error that degrades NVM subsystem reliability.
Mandatory	Mandatory	Optional
Notes		

$6.5.2.27\\NVMe Controller Properties. NVMe SMART Critical Warnings. Power Backup Failed$

The mapping for

 $\label{lem:nvmecontroller} NVMeController Properties. NVMeSMARTCritical Warnings. Power Backup Failed is summarized in +@tbl: Table 62.$

Table 62: NVMeControllerProperties.NVMeSMARTCriticalWarnings.PowerBackupFailed mapping

	Redfish/Swordfish	NVMe / NVMe-oF
Property	NVMeControllerProperties.NVMeS MARTCriticalWarnings.PowerBacku pFailed	NVM Spec Property / Field: SMART / Health Information Log (Log ID 02h) / Critical Warning / volatile memory backup device has failed
		NVM Spec: Section:Figure
		NVMe 2.0: Section 5.16.1.3: Figure 207: Bytes 00, Bits 04
Type	Boolean	Single bit (bool)
Description	Indicates that the volatile memory b ackup device has failed.	Indicates that the volatile memory backup device has failed.
LongDescription	This property shall indicate that the volatile memory backup device has f ailed.	This warning indicates that the volatile memory backup device has failed.
Mandatory	Optional	Optional
	Recommended for NVM Drives.	
	Required for more complex devices	
	with NVMe front ends, such as opaq	
Notes	ue arrays.	This field is only valid if the
		controller has a volatile memory backup solution.

6.5.2.28 SKU

The mapping for SKU is summarized in Table 63.

Table 63: SKU mapping

	Redfish/Swordfish	NVMe / NVMe-oF
Property	SKU	N/A
Type	Edm.String	N/A
Description	The SKU for this storage controller.	N/A
LongDescription	This property shall contain the stock-keeping unit number for this	N/A

	Redfish/Swordfish	NVMe / NVMe-oF
	storage storage controller.	
Mandatory	Do Not Implement	
Notes		

6.5.2.29 SpeedGbps

The mapping for SpeedGbps is summarized in Table 64.

Table 64: SpeedGbps mapping

	Redfish/Swordfish	NVMe / NVMe-oF
Property	SpeedGbps	N/A
Type	Decimal	N/A
Description	The maximum speed of the storage controller's device interface.	N/A
LongDescription	This property shall represent the maximum supported speed of the storage bus interface, in Gbit/s. The specified interface connects the controller to the storage devices, not the controller to a host. For example, SAS bus not PCIe host bus.	N/A
Mandatory	Do Not Implement	
Notes		

6.5.2.30 Status.Health

The mapping for Status. Health is summarized in Table 65.

Table 65: Status. Health mapping

	Redfish/Swordfish	NVMe / NVMe-oF
Property	Status.Health	NVM Spec Property / Field: Property Get command / Controller Status (CSTS): - Offset 1Ch NVM Spec: Section:Figure NVMe 2.0: Section 3.1.3.6: Figure 47

	Redfish/Swordfish	NVMe / NVMe-oF
		NVM Spec Property / Field: Get Log Page command / SMART/ Health Information Log (Log Identifier 02h) NVM Spec: Section:Figure NVMe 2.0: Section 5.16.1.3: Figure 207
Туре	Resource.Health	32-bit value
Description	The health state of this resource in the absence of its dependent resources.	This field indicates critical warnings for the state of the controller from both the SMART & general health information log and the Controller Status Property
LongDescription	This property shall represent the health state of the resource without considering its dependent resources. The values shall conform to those defined in the Redfish Specification.	This field indicates critical warnings for the state of the controller from the SMART and general health information . The information provided is over the life of the controller and is retained across power cycles.
Mandatory	Mandatory	Optional
Notes	Possible Values: OK / Warning / Critical	This comes from CSTS Controller Status. Redfish/Swordfish "OK" corresponds to NVMe/NVMe-oF 'Ready' (RDY) bit set to '1' and no warnings in the CSTS or SMART/ Health information log page
		Redfish/Swordfish "Warning" corresponds to "Volatile Memory Backup Device has failed", "NVM subsystem reliability has been degraded", "Temperature greater than or equal to an over temperature threshold", "temperature less than

Redfish/Swordfish	NVMe / NVMe-oF
	or equal to an under temperature threshold", or "available spare capacity has fallen below the threshold"
	Redfish/Swordfish "Critical" corresponds to NVMe/NVMe-oF 'Controller Fatal Status' (CSTS.CFS) bit set to '1' which indicates that a serious error condition has occurred.

6.5.2.31 Status.State

The mapping for Status. State is summarized in Table 66.

Table 66: Status. State mapping

	Redfish/Swordfish	NVMe / NVMe-oF
Property	Status.State	NVM Spec Property / Field: Property Get Command / CSTS – Controller Status (Offset 1Ch) NVM Spec: Section:Figure NVMe 2.0: Section 3.1.3.6: Figure 47
Type	Resource.State (enum)	32-bit value
Description	The known state of the resource, such as, enabled.	Controller Status
LongDescription	This property shall indicate whether and why this component is available. Enabled indicates the resource is available. Disabled indicates the resource has been intentionally made unavailable but it can be enabled. Offline indicates the resource is unavailable intentionally and requires action to make it available. InTest indicates that the component is undergoing testing. Starting indicates that the resource is becoming available. Absent indicates the resource is physically	Controller Status

	Redfish/Swordfish	NVMe / NVMe-oF
	unavailable.	
Mandatory	Mandatory	Mandatory
Notes	Possible values: Enabled / Disabled / StandbyOffline / StandbySpare / InTest / Starting / ABsent / UnavaialableOffline / Deferring / Quiesced / Updating / Qualified	Ready (CSTS.RDY) maps to Enabled, Shutdown (CSTS.SHST) value will tell you if shutdown is in progress or complete (StandbyOffline), Processing Paused (CSTS.PP) maps to Deferring. If both Ready and Shutdown are indicated, then the system should indicate StandbyOffline. If both Ready and Processing Paused are indicated, then the system should indicate Deferring.

${\bf 6.5.2.32\ Supported Controller Protocols}$

The mapping for SupportedControllerProtocols is summarized in Table 67.

Table 67: SupportedControllerProtocols mapping

	Redfish/Swordfish	NVMe / NVMe-oF
Property	SupportedControllerProtocols	N/A
Type	Collection(Protocol.Protocol)	N/A
Description	The supported set of protocols for communicating to this storage controller.	N/A
LongDescription	This property shall contain the supported set of protocols for communicating to this storage controller.	N/A
Mandatory	Mandatory	
Notes	This is an array of protocols supported by the StorageController. This can be set to values including, but not limited to, PCIe, RDMA, NVMe-oF, RoCE, RoCEv2, and InfiniBand.	

6.5.2.33 SupportedDeviceProtocols

The mapping for SupportedDeviceProtocols is summarized in Table 68.

Table 68: SupportedDeviceProtocols mapping

	Redfish/Swordfish	NVMe / NVMe-oF
Property	SupportedDeviceProtocols	N/A
Type	Collection(Protocol.Protocol)	N/A
Description	The protocols that the storage controller can use to communicate with attached devices.	N/A
LongDescription	This property shall contain the set of protocols this storage controller can use to communicate with attached devices.	N/A
Mandatory	Do Not Implement	
Notes		

6.6 Discovery Controller

6.6.1 Mockup

The following mockup shows a sample representation of the StorageController schema used to represent a Discovery Controller.

```
"SupportedControllerProtocols": [
 "TCP", "RoCEv2", "FC"
],
"SupportedDeviceProtocols": [
  "NVMeOverFabrics"
],
"NVMeControllerProperties": {
  "DiscoveryTransportServiceId": 8009,
  "NVMeVersion": "20.c",
  "NVMeControllerAttributes": {
    "ReportsUUIDList": false,
    "SupportsSQAssociations": false,
    "ReportsNamespaceGranularity": false,
    "SupportsTrafficBasedKeepAlive": false,
    "SupportsPredictableLatencyMode": false,
    "SupportsEnduranceGroups": false,
    "SupportsReadRecoveryLevels": false,
    "SupportsNVMSets": false,
    "SupportsExceedingPowerOfNonOperationalState": false,
    "Supports128BitHostId": false
  }
},
"Links": {
  "Endpoints": [{
    "@odata.id": "/redfish/v1/Fabrics/NVMe-oF/Endpoints/NVMeSubsystemEndpoint1"
  }],
  "NVMeDiscoveredSubsystems": [{
    "@odata.id": "/redfish/v1/Storage/NVMeoF-SS1"
  },
    "@odata.id": "/redfish/v1/Storage/NVMeoF-SS2"
]
"@Redfish.Copyright": "Copyright 2015-2025 SNIA. All rights reserved."
```

6.6.2 Property Mapping

6.6.2.1 Assembly

The mapping for Assembly is summarized in Table 69.

Table 69: Assembly mapping

	Redfish/Swordfish	NVMe / NVMe-oF
Property	Assembly	N/A
Type	ComplexType	N/A
Description	The Assembly schema defines an assembly. Assembly information contains details about a device, such as part number, serial number, manufacturer, and production date. It also provides access to the original data for the assembly.	N/A
LongDescription	This Resource shall represent an assembly for a Redfish implementation. Assembly information contains details about a device, such as part number, serial number, manufacturer, and production date. It also provides access to the original data for the assembly.	N/A
Mandatory	Optional Do Not Implement for NVMe drives, or devices with NVMe front ends, such as opaque arrays.	
Notes		

6.6.2.2 AssetTag

The mapping for AssetTag is summarized in Table 70.

Table 70: AssetTag mapping

	Redfish/Swordfish	NVMe / NVMe-oF
Property	AssetTag	N/A
Type	Edm.String	N/A
Description	The user-assigned asset tag for this storage controller.	N/A
LongDescription	This property shall track the storage controller for inventory purposes.	N/A
Mandatory	Optional Do Not Implement for NVMe	

	Redfish/Swordfish	NVMe / NVMe-oF
	Drives, or devices with NVMe front ends, such as opaque arrays.	
Notes		

6.6.2.3 CacheSummary

The mapping for CacheSummary is summarized in Table 71.

Table 71: CacheSummary mapping

	Redfish/Swordfish	NVMe / NVMe-oF
Property	CacheSummary	N/A
Туре	ComplexType	N/A
Description	The cache memory of the storage controller in general detail.	N/A
LongDescription	This property shall contain properties that describe the cache memory for this resource.	N/A
Mandatory	Do Not Implement	
Notes		This property exists for hw cache reporting in other RF/SF use cases. Not used in NVMe controllers.

6.6.2.4 ControllerRates

The mapping for ControllerRates is summarized in Table 72.

Table 72: ControllerRates mapping

	Redfish/Swordfish	NVMe / NVMe-oF
Property	ControllerRates	N/A
Type	ComplexType	N/A
Description	This property describes the various controller rates used for processes such as volume rebuild or consistency checks.	N/A
LongDescription	This object shall contain all the rate settings available on the controller.	N/A
Mandatory	Do Not Implement	

	Redfish/Swordfish	NVMe / NVMe-oF
Notes		

6.6.2.5 Description

The mapping for Description is summarized in Table 73.

Table 73: Description mapping

	Redfish/Swordfish	NVMe / NVMe-oF
Property	Description	N/A
Туре	String	N/A
Description	The description of this resource.	N/A
LongDescription	This object represents the description of this resource. The resource values shall comply with the Redfish Specification-described requirements.	N/A
Mandatory	Optional	
Notes	In Redfish, Description is a read- only field.	Return the common description: "An NVM Discovery Controller exposes capabilities that allow a host to retrieve information required to connect to one or more NVM Subsystems. Discovery controllers only support commands providing discovery capabilities; they do not provide IO or management access."

6.6.2.6 Firmware Version

The mapping for FirmwareVersion is summarized in Table 74.

Table 74: FirmwareVersion mapping

Redfish/Swordfish	NVMe / NVMe-oF
FirmwareVersion	NVM Spec Property / Field: Identify Command / Identify Controller Datastructure (CNS 01h): Firmware Revision (FR) NVM Spec: Section:Figure NVMe 2.0: Section 5.17.2.1:Figure
-	,

	Redfish/Swordfish	NVMe / NVMe-oF
		275: Bytes 71:64
Type	String	String
Description	The firmware version of this storage controller.	The currently active firmware revision for the domain of which this controller is a part.
LongDescription	This property shall contain the firmware version as defined by the manufacturer for the associated storage controller.	The currently active firmware revision for the domain of which this controller is a part.
Mandatory	Mandatory	Mandatory
Notes		Return the currently active firmware revision information.

6.6.2.7 Identifiers

The mapping for Identifiers is summarized in Table 75.

Table 75: Identifiers mapping

	Redfish/Swordfish	NVMe / NVMe-oF
Property	Identifiers	N/A
Type	Collection(Resource.Identifier)	N/A
Description	The Durable names for the storage controller.	N/A
LongDescription	This property shall contain a list of all known durable names for the associated storage controller.	N/A
Mandatory	Optional	
Notes	Recommend not implementing. There isn't a good mapping for these in the NVMe spec to a property that has an appropriate / mapping to a durable name format.	

6.6.2.8 Identifiers.DurableName

The mapping for Identifiers.DurableName is summarized in Table 76.

Table 76: Identifiers.DurableName mapping

	Redfish/Swordfish	NVMe / NVMe-oF
Property	Identifiers.DurableName	N/A
Type	Variable - see notes	N/A
Description	The world-wide, persistent name of the resource.	N/A
LongDescription	This property shall contain the world-wide unique identifier for the resource. The string shall be in the Identifier.DurableNameFormat property value format.	N/A
Mandatory	Optional	
Notes	Recommend not implementing. There isn't a good mapping for these in the NVMe spec to a property that has an appropriate / mapping to a durable name format.	

6.6.2.9 Identifiers.DurableNameFormat

The mapping for Identifiers.DurableNameFormat is summarized in Table 77.

Table 77: Identifiers.DurableNameFormat mapping

	Redfish/Swordfish	NVMe / NVMe-oF
Property	Identifiers.DurableNameFormat	N/A
Type	enum (DurableNameFormat)	N/A
Description	The Durable names for the storage controller.	N/A
LongDescription	This property shall contain a list of the types for all known durable names for the associated storage controller. The type determines the length of the corresponding Namespace ID	N/A
Mandatory	Optional	
Notes	Recommend not implementing. There isn't a good mapping for these in the NVMe spec to a property that has an appropriate / mapping to a	

Redfish/Swordfish	NVMe / NVMe-oF
durable name format.	

6.6.2.10 Links.AttachedVolumes

The mapping for Links. Attached Volumes is summarized in Table 78.

Table 78: Links. Attached Volumes mapping

	Redfish/Swordfish	NVMe / NVMe-oF
Property	Links.AttachedVolumes	N/A
Type	Collection(Volume.Volume)	N/A
Description	An array of links to volumes that are attached to this controller instance.	N/A
LongDescription	This property shall contain a link to the Resources of type Volume that are attached to this instance of storage controller.	N/A
Mandatory	Do Not Implement	
Notes		

6.6.2.11 Links.Endpoints

The mapping for Links. Endpoints is summarized in Table 79.

Table 79: Links. Endpoints mapping

	Redfish/Swordfish	NVMe / NVMe-oF
Property	Links.Endpoints	N/A
Type	Collection(Endpoint.Endpoint)	N/A
Description	An array of links to the endpoints that connect to this controller.	N/A
LongDescription	This property shall contain an array of links to the Resources of type Endpoint associated with this controller.	N/A
Mandatory	Mandatory	
Notes		

6.6.2.12 Links.Connections

The mapping for Links.Connections is summarized in Table 80.

Table 80: Links. Connections mapping

	Redfish/Swordfish	NVMe / NVMe-oF
Property	Links.Connections	N/A
Туре	Collection(Connection.Connection)	N/A
Description	An array of links to volumes that are attached to this controller instance.	N/A
LongDescription	This property shall contain a link to the Resources of type Volume that are attached to this instance of storage controller.	N/A
Mandatory	Optional	
Notes	This contains the information used to represented the allowed hosts.	This property contains pointers to the Connections objects. The information about allowed hosts is mapped to the Connections objects for NVMe-oF configurations.

6.6.2.13 Links.NetworkDeviceFunctions

The mapping for Links. NetworkDeviceFunctions is summarized in Table 81.

Table 81: Links.NetworkDeviceFunctions mapping

	Redfish/Swordfish	NVMe / NVMe-oF
Property	Links.NetworkDeviceFunctions	N/A
Туре	Collection(NetworkDeviceFunction.NetworkDeviceFunction)	N/A
Description	The network device functions that provide connectivity to this controller.	N/A
LongDescription	This property shall contain an array of links to resources of type NetworkDeviceFunction that represent the devices that provide connectivity to this controller.	N/A
Mandatory	Optional Recommended to implement for more complex devices with NVMe front ends, such as opaque arrays.	
Notes	For NVMe-oF configurations.	

$6.6.2.14\ Links. NV Me Discovered Subsystems$

The mapping for Links.NVMeDiscoveredSubsystems is summarized in Table 82.

Table 82: Links.NVMeDiscoveredSubsystems mapping

	Redfish/Swordfish	NVMe / NVMe-oF
Property	Links.NVMeDiscoveredSubsystems	NVM Spec Property / Field: NVMe 2.0 Base Specification: 5.16.1.23 Discovery Log Page (Log Identifier 70h) GetLogPage
Type	Collection(Storage.Storage)	N/A
Description	The NVMe subsystems discovered by this discovery controller.	The Discovery Log Page provides an inventory of NVM subsystems with which a host may attempt to form an association. The Discovery Log Page may be specific to the host requesting the log.
LongDescription	This property shall contain an array of links to resources of type Storage that represent the NVMe subsystems discovered by this discovery controller. This property shall only be present if ControllerType in NVMeControllerProperties contains Discovery.	
Mandatory	Mandatory	Mandatory
Notes	This contains the list of all Subsystems discovered by this Discovery Controller.	The Discovery Log Page is persistent across power cycles.

6.6.2.15 Location

The mapping for Location is summarized in Table 83.

Table 83: Location mapping

	Redfish/Swordfish	NVMe / NVMe-oF
Property	Location	N/A
Type	Collection(Resource.Location)	N/A

	Redfish/Swordfish	NVMe / NVMe-oF
Description	The location of the storage controller.	N/A
LongDescription	This property shall contain location information of the associated storage controller.	N/A
Mandatory	Optional Do Not Implement for NVM Drives, or more complex devices with NVMe front ends, such as opaque arrays.	
Notes		

6.6.2.16 Manufacturer

The mapping for Manufacturer is summarized in Table 84.

Table 84: Manufacturer mapping

	Redfish/Swordfish	NVMe / NVMe-oF
Property	Manufacturer	N/A
Type	String	N/A
Description	The manufacturer of this storage controller.	N/A
LongDescription	This property shall contain the name of the organization responsible for producing the storage controller. This organization might be the entity from whom the storage controller is purchased, but this is not necessarily true.	N/A
Mandatory	Optional	Reserved (DNI)
Notes	End clients expect to see the name of the company (e.g.; Contoso, BestVendor). While the value may be filled from the IdentifyController PCI Vendor ID or SubsystemID field, it would be preferable to have this filled with the actual string value of the company name.	

6.6.2.17 Model

The mapping for Model is summarized in Table 85.

Table 85: Model mapping

	Redfish/Swordfish	NVMe / NVMe-oF
Property	Model	N/A
Type	String	N/A
Description	The model number for the storage controller.	N/A
LongDescription	This property shall contain the name by which the manufacturer generally refers to the storage controller.	N/A
Mandatory	Do Not Implement	Reserved (DNI) for Discovery Controllers
Notes		

6.6.2.18 Name

The mapping for Name is summarized in Table 86.

Table 86: Name mapping

		Redfish/Swordfish
Property	Name	NVM Spec Property / Field: Identify Commmand / Identify Controller Datastructure (CNS 01h) / Controller ID (CNTLID) NVM Spec: Section:Figure NVMe 2.0: Section 5.17.2.1: Figure 275: Bytes 78:79
Type	String	16-bit hex value
Description	The name of the resource or array member.	Controller ID
LongDescription	This object represents the name of this resource or array member. The resource values shall comply with the Redfish Specification-described requirements. This string value shall be of the 'Name' reserved word	The NVM subsystem unique controller identifier associated with the controller.

		Redfish/Swordfish
	format.	
Mandatory	Mandatory	Mandatory
Notes	In Redfish, Name is a read-only field.	Map the CNTLID field to a string with the format: "oxABCD"

${\bf 6.6.2.19\ NVMeController Properties. Controller Type}$

The mapping for ${\tt NVMeControllerProperties.ControllerType}\ is\ summarized\ in\ Table\ 87.$

Table 87: NVMeControllerProperties.ControllerType mapping

	Redfish/Swordfish	NVMe / NVMe-oF
Property	NVMeControllerProperties.ControllerType	NVM Spec Property / Field: Identify Command / Identify Conntroller Datastructure (CNS 01h) / Controller Type (CNTRL_TYPE) NVM Spec: Section:Figure NVMe 2.0: Section 5.17.2.1: Figure 275: Bytes 111
Type	$Storage Controller.v1_o_o.NVMe Controller Type$	Hex value
Description	This property specifies the type of NVMe Controller.	Controller Type
LongDescription	This property shall specify the type of NVMe Controller.	This field specifies the controller type. Values reported: Oh Reserved (controller type not reported) 1h I/O controller 2h Discovery controller 3h Administrative controller
Mandatory	Mandatory	Mandatory
Notes	This property must be used to specify the type of NVMe Controller. For a discovery controller, set to Discovery.	For Discovery Controller - value in Identify Controller is '02h'.

Redfish/Swordfish	NVMe / NVMe-oF
	Return "Discovery"

6.6.2.20 NVMeControllerProperties.DiscoveryTransportServiceId

The mapping for NVMeControllerProperties.DiscoveryTransportServiceId is summarized in Table 88.

Table 88: NVMeControllerProperties.DiscoveryTransportServiceId mapping

	Redfish/Swordfish	NVMe / NVMe-oF
Property	NVMeControllerProperties.Discover yTransportServiceId	NVM Spec Property / Field: Transport Service Identifier (TRSVCID) NVM Spec: Section:Figure NVMe TCP Transport Specification 1.1: Section 3.1.2 NVMe RDMA Transport Specification 1.1: Section 3.1.1: Figure 3
Type	Edm.Int64	Char
Description	The NVMe discovery transport ID fo r the discovery controller.	Transport service id of the NVMe over fabrics endpoint.
LongDescription	This property shall contain the NVM e discovery transport service identifi er for the discovery controller. This property shall only be present if Con trollerType contains Discover y. For NVMe/TCP, the default value should be 8009.	For transports which use IP addressing (e.g., TCP, RDMA), this field should be the port number. For PCIe and FC this is always a zero length string.
Mandatory	Optional	Mandatory for transports that use IP addressing
Notes		

6.6.2.21 NVMeControllerProperties.NVMeVersion

The mapping for NVMeControllerProperties.NVMeVersion is summarized in Table 89.

Table 89: NVMeControllerProperties.NVMeVersion mapping

	Redfish/Swordfish	NVMe / NVMe-oF
Property	NVMeControllerProperties.NVMeVersion	NVM Spec Property / Field:

	Redfish/Swordfish	NVMe / NVMe-oF
		Identify Command / Identify Controller Datastructure (CNS 01h) / Version (VER) NVM Spec: Section:Figure NVMe 2.0: Section 5.17.2.1: Figure 275: Bytes 80:83
Type	String	32-bit value.
Description	The version of the NVMe Base Specification supported.	Version (VER)
LongDescription	This property shall contain the version of the NVMe Base Specification supported.	Indicates the major, minor, and tertiary version of the NVM Express base specification that the controller implementation supports.
Mandatory	Recommended Mandatory if NVMe version is 1.2 or later.	Mandatory
Notes		Implementations compliant to NVM Express Base Specification revision 1.2 or later shall report a non-zero value in this field. Valid versions of the specification are: 1.0, 1.1, 1.2, 1.2.1, 1.3, 1.4, and 2.0. bits 31:16 indicate the major version bits 15:08 indicate the minor version bits 07:00 indicate the tertiare version number

$6.6.2.22\ NV Me Controller Properties. NV Me Controller Attributes.$ Supports Traffic Based Keep Alive

The mapping for NVMeControllerProperties.NVMeControllerAttributes. SupportsTrafficBasedKeepAlive is summarized in Table 90.

Table 90: NVMeControllerProperties.NVMeControllerAttributes. SupportsTrafficBasedKeepAlive mapping

	Redfish/Swordfish	NVMe / NVMe-oF
Property	NVMeControllerProperties.NVMeCo ntrollerAttributes.SupportsTrafficBa sedKeepAlive	N/A
Type	Boolean	N/A
Description	Indicates whether or not the controll er supports restarting KeepAlive Ti mer if traffic is processed from an ad min command or IO during KeepAli ve Timeout interval.	N/A
LongDescription	This property shall indicate whether or not the controller supports restart ing KeepAlive Timer if traffic is processed from an admin command or I O during KeepAlive Timeout interval.	N/A
Mandatory	Do Not Implement	DNI (Reserved)
Notes		

$6.6.2.23\ NV Me Controller Properties. NV Me Controller Attributes.$ Supports Exceeding Power Of Non Operational State

The mapping for NVMeControllerProperties.NVMeControllerAttributes. SupportsExceedingPowerOfNonOperationalState is summarized in Table 91.

 $Table~91:~NVMeController Properties. NVMeController Attributes. \\ Supports Exceeding Power Of Non Operational State~Supports Exceeding Power Of Non Operational State~mapping$

	Redfish/Swordfish	NVMe / NVMe-oF
Property	NVMeControllerProperties.NVMeCo ntrollerAttributes.SupportsExceedin gPowerOfNonOperationalState	N/A
Type	Boolean	N/A
Description	Indicates whether or not the controll er supports exceeding Power of Non Operational State in order to execute controller initiated background oper ations in a non-operational power st	N/A

	Redfish/Swordfish	NVMe / NVMe-oF
	ate.	
LongDescription	This property shall indicate whether or not the controller supports exceed ing Power of NonOperational State in order to execute controller initiate d background operations in a non-operational power state.	N/A
Mandatory	Optional	DNI (Reserved))
Notes		

6.6.2.24 NVMeControllerProperties.NVMeControllerAttributes. Supports128BitHostId

The mapping for NVMeControllerProperties.NVMeControllerAttributes. Supports128BitHostId is summarized in Table 92.

Table 92: NVMeControllerProperties.NVMeControllerAttributes. Supports128BitHostId mapping

	Redfish/Swordfish	NVMe / NVMe-oF
Property	NVMeControllerProperties.NVMeCo ntrollerAttributes.Supports128BitH ostId	N/A
Type	Boolean	N/A
Description	Indicates whether or not the controll er supports a 128-bit Host Identifier.	N/A
LongDescription	This property shall indicate whether or not the controller supports a 12 8-bit Host Identifier.	N/A
Mandatory	Do Not Implement	DNI (Reserved)
Notes		

$6.6.2.25\ NV Me Controller Properties. Max Queue Size$

The mapping for NVMeControllerProperties.MaxQueueSize is summarized in Table 93.

Table 93: NVMeControllerProperties.MaxQueueSize mapping

	1 6	11 0
	Redfish/Swordfish	NVMe / NVMe-oF
Property	NVMeControllerProperties.MaxQueueSize	NVM Spec Property /
		Field: Property Get command

	Redfish/Swordfish	NVMe / NVMe-oF
		/ Controller Capabilities (CAP) - Offset oh: Maximum Queue Entries Supported (MQES) NVM Spec: Section:Figure NVMe 2.0: Section 3.1.3.1: Figure 36: Bits 15:00
Type	Int64	16-bit value
Description	Indicates the maximum individual queue size that an NVMe IO Controller supports.	Indicates the maximum individual queue size that the controller supports.
LongDescription	This property shall contain the maximum individual queue entry size supported per queue. This is a zero-based value, where the minimum value is one, indicating two entries. For PCIe, this applies to both submission and completion queues. For NVMe-oF, this applies to only submission queues.	indicates the maximum individual queue size that the controller supports. For NVMe over PCIe implementations, this value applies to the I/O Submission Queues and I/O Completion Queues that the host creates. For NVMe over Fabrics implementations, this value applies to only the I/O Submission Queues that the host creates. This is a o's based value. The minimum value is 1h, indicating two entries.
Mandatory	Optional Mandatory for more complex devices with NVMe front ends, such as opaque arrays.	Mandatory
Notes	, , , , ,	

$6.6.2.26\ NV Me Controller Properties. NV Me SMART Critical Warnings.$ Overall Subsystem Degraded

The mapping for NVMeControllerProperties.NVMeSMARTCriticalWarnings. OverallSubsystemDegraded is summarized in Table 94.

Table 94: NVMeControllerProperties.NVMeSMARTCriticalWarnings. OverallSubsystemsDegraded mapping

	Redfish/Swordfish	NVMe / NVMe-oF
Property	NVMeControllerProperties.NVMeS MARTCriticalWarnings.OverallSubs	N/A

	Redfish/Swordfish	NVMe / NVMe-oF
	ystemDegraded	
Type	Boolean	N/A
Description	Indicates that the NVM subsystem r eliability has been compromised.	N/A
LongDescription	This property shall indicate that the NVM subsystem reliability has been compromised.	N/A
Mandatory	Do Not Implement	
Notes		

6.6.2.27 NVMeControllerProperties.NVMeSMARTCriticalWarnings. SpareCapacityWornOut

The mapping for NVMeControllerProperties.NVMeSMARTCriticalWarnings. SpareCapacityWornOut is summarized in Table 95.

Table 95: NVMeControllerProperties.NVMeSMARTCriticalWarnings. SpareCapacityWornOut mapping

	Redfish/Swordfish	NVMe / NVMe-oF
Property	NVMeControllerProperties.NVMeS MARTCriticalWarnings.SpareCapaci tyWornOut	N/A
Type	Boolean	N/A
Description	Indicates that the available spare ca pacity has fallen below the threshol d.	N/A
LongDescription	This property shall indicate that the available spare capacity has fallen be low the threshold.	N/A
Mandatory	Do Not Implement	
Notes		

6.6.2.28

NV Me Controller Properties. NV Me SMART Critical Warnings. Power Backup Failed

The mapping for

NVMeControllerProperties.NVMeSMARTCriticalWarnings.PowerBackupFailed is summarized in Table 96.

Table 96: NVMeControllerProperties.NVMeSMARTCriticalWarnings.PowerBackupFailed mapping

	Redfish/Swordfish	NVMe / NVMe-oF
Property	NVMeControllerProperties.NVMeS MARTCriticalWarnings.PowerBacku pFailed	N/A
Type	Boolean	N/A
Description	Indicates that the volatile memory b ackup device has failed.	N/A
LongDescription	This property shall indicate that the volatile memory backup device has f ailed.	N/A
Mandatory	Do Not Implement	
Notes		

6.6.2.29 Status.Health

The mapping for Status. Health is summarized in Table 97.

Table 97: Status. Health mapping

	Redfish/Swordfish	NVMe / NVMe-oF
Property	Status.Health	N/A
Type	Resource.Health	N/A
Description	The health state of this resource in the absence of its dependent resources.	N/A
LongDescription	This property shall represent the health state of the resource without considering its dependent resources. The values shall conform to those defined in the Redfish Specification.	N/A
Mandatory	Mandatory	
Notes	Possible Values: OK / Warning / Critical	

6.6.2.30 Status.State

The mapping for Status. State is summarized in Table 98.

Table 98: Status. State mapping

	Redfish/Swordfish	NVMe / NVMe-oF
Property	Status.State	NVM Spec Property / Field: Property Get Command / CSTS – Controller Status (Offset 1Ch) NVM Spec: Section:Figure NVMe 2.0: Section 3.1.3.6: Figure 47
Type	Resource.State (enum)	32-bit value
Description	The known state of the resource, such as, enabled.	Controller Status
LongDescription	This property shall indicate whether and why this component is available. Enabled indicates the resource is available. Disabled indicates the resource has been intentionally made unavailable but it can be enabled. Offline indicates the resource is unavailable intentionally and requires action to make it available. InTest indicates that the component is undergoing testing. Starting indicates that the resource is becoming available. Absent indicates the resource is physically unavailable.	Controller Status
Mandatory	Mandatory	Mandatory
Notes	Possible values: Enabled / Disabled / StandbyOffline / StandbySpare / InTest / Starting / ABsent / UnavaialableOffline / Deferring / Quiesced / Updating / Qualified	Ready (CSTS.RDY) maps to Enabled Shutdown (CSTS.SHST) value will tell you if shutdown is in progress or complete (StandbyOffline) ProcessingPaused (CSTS.PP) maps to Deferring. If both Ready and Shutdown are indicated, then the system should indicate StandbyOffline. If both Ready and ProcessingPaused are indicated, then the system should indicated, then the system should indicate Deferring.

$6.6.2.31\,Supported Controller Protocols$

The mapping for SupportedControllerProtocols is summarized in Table 99.

Table 99: SupportedControllerProtocols mapping

	Redfish/Swordfish	NVMe / NVMe-oF
Property	SupportedControllerProtocols	N/A
Type	Collection(Protocol.Protocol)	N/A
Description	The supported set of protocols for communicating to this storage controller.	N/A
LongDescription	This property shall contain the supported set of protocols for communicating to this storage controller.	N/A
Mandatory	Mandatory	
Notes	This is an array of protocols supported by the StorageController. This can be set to values including, but not limited to, PCIe, RDMA, NVMe-oF, RoCE, RoCEv2, and InfiniBand.	

6.6.2.32 SupportedDeviceProtocols

The mapping for SupportedDeviceProtocols is summarized in Table 100.

Table 100: SupportedDeviceProtocols mapping

	Redfish/Swordfish	NVMe / NVMe-oF
Property	SupportedDeviceProtocols	N/A
Type	Collection(Protocol.Protocol)	N/A
Description	The protocols that the storage controller can use to communicate with attached devices.	N/A
LongDescription	This property shall contain the set of protocols this storage controller can use to communicate with attached devices.	N/A
Mandatory	Do Not Implement	
Notes		

6.7 IO Controller

6.7.1 Mockup

The following mockup shows a sample representation of the StorageController schema used to represent an IO Controller.

```
"@odata.type": "#StorageController.v1_7_0.StorageController",
"Id": "NVMeIOController",
"Name": "NVMe I/O Controller",
"Description": "An NVM IO controller is a general-purpose controller that provides
      access to logical block data and metadata stored on an NVM subsystem's non-
      volatile storage medium. IO Controllers may also support management
      capabilities.",
"Status": {
 "State": "Enabled",
 "Health": "OK"
},
"Manufacturer": "Best NVMe Vendor",
"Model": "Simple NVMe Device",
"SerialNumber": "NVME123456",
"PartNumber": "NVM44",
"FirmwareVersion": "1.0.0",
"SupportedControllerProtocols": [
 "PCIe"
"SupportedDeviceProtocols": [
 "NVMe"
"SupportedRAIDTypes": [
 "None"
],
"NVMeControllerProperties": {
 "ControllerType": "IO",
  "NVMeVersion": "1.3",
  "NVMeControllerAttributes": {
    "ReportsUUIDList": false,
    "SupportsSQAssociations": false,
    "ReportsNamespaceGranularity": false,
    "SupportsTrafficBasedKeepAlive": false,
    "SupportsPredictableLatencyMode": false,
    "SupportsEnduranceGroups": false,
    "SupportsReadRecoveryLevels": false,
    "SupportsNVMSets": false,
    "SupportsExceedingPowerOfNonOperationalState": false,
    "Supports128BitHostId": false
```

```
},
  "NVMeSMARTCriticalWarnings": {
    "MediaInReadOnly": false,
    "OverallSubsystemDegraded": false,
    "SpareCapacityWornOut": false
 "MaxQueueSize": 1
},
"Links": {
 "AttachedVolumes": [{
    "@odata.id": "/redfish/v1/Systems/Sys-1/Storage/SimplestNVMeSSD/Volumes/
      SimpleNamespace"
 } ]
},
"Actions": {
 "#StorageController.SecuritySend": {
    "target": "/redfish/v1/Systems/Sys-1/Storage/SimplestNVMeSSD/Controllers/
      NVMeIOController/Actions/ StorageController.SecuritySend"
  "#StorageController.SecurityReceive": {
    "target": "/redfish/v1/Systems/Sys-1/Storage/SimplestNVMeSSD/Controllers/
      NVMeIOController/Actions/ StorageController.SecurityReceive"
},
"@odata.id": "/redfish/v1/Systems/Sys-1/Storage/SimplestNVMeSSD/Controllers/
      NVMeIOController",
"@Redfish.Copyright": "Copyright 2015-2025 SNIA. All rights reserved."
```

6.7.2 Property Mapping

${\bf 6.7.2.1\ Actions.\#Storage Controller.Run Self Test}$

 $The \ mapping \ for \ \texttt{Actions.\#StorageController.RunSelfTest} \ is \ summarized \ in \ Table \ \textbf{101}.$

Table 101: Actions. #StorageController. RunSelfTest mapping

	Redfish/Swordfish	NVMe / NVMe-oF
Property	Actions.#StorageController.RunSelfTest	NVM Spec Property / Field: Device Self-test Command NVM Spec: Section:Figure NVM Base Specification 2.0: 5.9 Device Self-test Command
Type	Action (Special form of POST)	NVMe Administrative command
Description	This action is used to initiate a self-test	The Device Self-test command is

	Redfish/Swordfish	NVMe / NVMe-oF
	against this controller. This action should return either the ResourceSelfTestFailed or ResourceSelfTestCompleted event.	used to start a device self-test operation or abort a device self- test operation
LongDescription	This action is used to initiate a self-test against this controller. This action should return either the ResourceSelfTestFailed or ResourceSelfTestCompleted event.	The Device Self-test command is used to start a device self-test operation or abort a device self-test operation (refer to NVMe 2.0 Base Specification section 8.6).
Mandatory	Optional	Optional
Notes		The Device Self-test command is used specifically to: a) start a short device self-test operation; b) start an extended device self-test operation; c) start a vendor specific device self-test operation; or d) abort a device self-test operation already in process.

The mapping for Assembly is summarized in Table 102.

Table 102: Assembly mapping

	Redfish/Swordfish	NVMe / NVMe-oF
Property	Assembly	N/A
Type	ComplexType	N/A
Description	The Assembly schema defines an assembly. Assembly information contains details about a device, such as part number, serial number, manufacturer, and production date. It also provides access to the original data for the assembly.	N/A
LongDescription	This Resource shall represent an assembly for a Redfish implementation. Assembly information contains details about a	N/A

	Redfish/Swordfish	NVMe / NVMe-oF
	device, such as part number, serial number, manufacturer, and production date. It also provides access to the original data for the assembly.	
Mandatory	Optional Do Not Implement for NVMe drives, or devices with NVMe front ends, such as opaque arrays.	
Notes		

6.7.2.2 AssetTag

The mapping for AssetTag is summarized in Table 103.

Table 103: Assembly mapping

	Redfish/Swordfish	NVMe / NVMe-oF
Property	AssetTag	N/A
Type	Edm.String	N/A
Description	The user-assigned asset tag for this storage controller.	N/A
LongDescription	This property shall track the storage controller for inventory purposes.	N/A
Mandatory	Optional Do Not Implement for NVMe Drives, or devices with NVMe front ends, such as opaque arrays.	
Notes		

6.7.2.3 CacheSummary

The mapping for CacheSummary is summarized in Table 104.

Table 104: CacheSummary mapping

	Redfish/Swordfish	NVMe / NVMe-oF
Property	CacheSummary	N/A
Type	ComplexType	N/A
Description	The cache memory of the storage	N/A

	Redfish/Swordfish	NVMe / NVMe-oF
	controller in general detail.	
LongDescription	This property shall contain properties that describe the cache memory for this resource.	N/A
Mandatory	Do Not Implement	
Notes		This property exists for hw cache reporting in other RF/SF use cases. Not used in NVMe controllers.

6.7.2.4 ControllerRates

The mapping for ControllerRates is summarized in Table 105.

Table 105: ControllerRates mapping

	Redfish/Swordfish	NVMe / NVMe-oF
Property	ControllerRates	N/A
Type	ComplexType	N/A
Description	This property describes the various controller rates used for processes such as volume rebuild or consistency checks.	N/A
LongDescription	This object shall contain all the rate settings available on the controller.	N/A
Mandatory	Do Not Implement	
Notes		

6.7.2.5 Description

The mapping for Description is summarized in Table 106.

Table 106: Description mapping

	Redfish/Swordfish	NVMe / NVMe-oF
Property	Description	N/A
Type	String	N/A
Description	The description of this resource.	N/A
LongDescription	This object represents the description of this resource. The	N/A

	Redfish/Swordfish	NVMe / NVMe-oF
	resource values shall comply with the Redfish Specification-described requirements.	
Mandatory	Mandatory	
Notes	In Redfish, Description is a read- only field.	Return the common description: "An NVM IO controller is a general- purpose controller that provides access to logical block data and metadata stored on an NVM subsystem's non-volatile storage medium. IO Controllers may also support management capabilities."

6.7.2.6 FirmwareVersion

The mapping for FirmwareVersion is summarized in Table 107.

Table 107: FirmwareVersion mapping

	Redfish/Swordfish	NVMe / NVMe-oF
Property	FirmwareVersion	NVM Spec Property / Field: Identify Command / Identify Controller Data structure (CNS 01h) / Firmware Revision (FR) NVM Spec: Section:Figure NVMe 2.0: Section 5.17.2.1:Figure 275: Bytes 64 - 71
Type	String	String
Description	The firmware version of this storage controller.	The currently active firmware revision for the domain of which this controller is a part.
LongDescription	This property shall contain the firmware version as defined by the manufacturer for the associated storage controller.	The currently active firmware revision for the domain of which this controller is a part.
Mandatory	Mandatory	Mandatory
Notes		Return the currently active firmware revision information.

6.7.2.7 Identifiers

The mapping for Identifiers is summarized in Table 108.

Table 108: Identifiers mapping

	Redfish/Swordfish	NVMe / NVMe-oF
Property	Identifiers	N/A
		N/A
Description	The Durable names for the storage controller.	N/A
LongDescription	This property shall contain a list of all known durable names for the associated storage controller.	N/A
Mandatory	Optional	
Notes	Recommend not implementing. There isn't a good mapping for these in the NVMe spec to a property that has an appropriate / mapping to a durable name format.	

6.7.2.8 Identifiers.DurableName

The mapping for Identifiers.DurableName is summarized in Table 109.

Table 109: Identifiers.DurableName mapping

	Redfish/Swordfish	NVMe / NVMe-oF
Property	Identifiers.DurableName	N/A
Type	Variable	N/A
Description	The Durable names for the storage controller.	N/A
LongDescription	The Durable names for the storage controller.	N/A
Mandatory	Optional	
Notes	Recommend not implementing. There isn't a good mapping for these in the NVMe spec to a property that has an appropriate / mapping to a durable name format.	

${\bf 6.7.2.9}\ Identifiers. Durable Name Format$

The mapping for Identifiers.DurableNameFormat is summarized in Table 110.

Table 110: Identifiers.DurableNameFormat mapping

	Redfish/Swordfish	NVMe / NVMe-oF
Property	Identifiers.DurableNameFormat	N/A
Type	enum (DurableNameFormat)	N/A
Description	The Durable names for the storage controller.	N/A
LongDescription	This property shall contain a list of the types for all known durable names for the associated storage controller. The type determines the length of the corresponding Namespace ID	N/A
Mandatory	Optional	
Notes	Recommend not implementing. There isn't a good mapping for these in the NVMe spec to a property that has an appropriate / mapping to a durable name format.	

6.7.2.10 Links.AttachedVolumes

The mapping for Links.AttachedVolumes is summarized in Table 111.

Table 111: Links.AttachedVolumes mapping

	Redfish/Swordfish	NVMe / NVMe-oF
Property	Links.AttachedVolumes	NVM Spec Property / Field: Identify Command / Active Namespace ID list (CNS 07h) NVM Spec: Section:Figure NVMe 2.0: Section 5.17.2.7
Type	Collection(Volume.Volume)	Namespace LIst
Description	An array of links to volumes that are attached to this controller instance.	A list of 1,024 namespace IDs is returned to the host containing active NSIDs in increasing order that are greater than the value specified in the Namespace

	Redfish/Swordfish	NVMe / NVMe-oF
		Identifier (NSID) field of the command.
LongDescription	This property shall contain a link to the Resources of type Volume that are attached to this instance of storage controller.	A list of 1,024 namespace IDs is returned to the host containing active NSIDs in increasing order that are greater than the value specified in the Namespace Identifier (NSID) field of the command. The NSID field may be cleared to 0h to retrieve a Namespace List including the namespace starting with NSID of 1h. Reference NVMe 2.0: Section 4.4.2: Figure 135 (Namespace List Format)
Mandatory	Mandatory	Required
Notes	This contains a pointer to the set of namespaces attached to this IO Controller.	

6.7.2.11 Links.Endpoints

The mapping for Links. Endpoints is summarized in Table 112.

Table 112: Links.Endpoints mapping

	Redfish/Swordfish	NVMe / NVMe-oF
Property	Links.Endpoints	N/A
Type	Collection(Endpoint.Endpoint)	N/A
Description	An array of links to the endpoints that connect to this controller.	N/A
LongDescription	This property shall contain an array of links to the Resources of type Endpoint associated with this controller.	N/A
Mandatory	Optional	
Notes	For NVMe-oF configurations.	

6.7.2.12 Links.Connections

The mapping for Links.Connections is summarized in Table 113.

Table 113: Links. Connections mapping

	Redfish/Swordfish	NVMe / NVMe-oF
Property	Links.Connections	N/A
Туре	Collection(Connection.Connection)	N/A
Description	An array of links to volumes that are attached to this controller instance.	N/A
LongDescription	This property shall contain a link to the Resources of type Volume that are attached to this instance of storage controller.	N/A
Mandatory	Optional Do Not Implement for NVMe Drives.	
Notes	This contains the information used to represented the allowed hosts.	This property contains pointers to the Connections objects. The information about allowed hosts is mapped to the Connections objects for NVMe-oF configurations.

6.7.2.13 Links.NetworkDeviceFunctions

The mapping for Links.NetworkDeviceFunctions is summarized in Table 114.

Table 114: Links.NetworkDeviceFunctions mapping

	Redfish/Swordfish	NVMe / NVMe-oF
Property	Links.NetworkDeviceFunctions	N/A
Type	${\bf Collection (Network Device Function. Network Device Function)}$	N/A
Description	The network device functions that provide connectivity to this controller.	N/A
LongDescription	This property shall contain an array of links to resources of type NetworkDeviceFunction that represent the devices that provide connectivity to this controller.	N/A
Mandatory	Optional Recommended for more complex devices with NVMe front ends, such as opaque arrays.	
Notes	For NVMe-oF configurations.	

6.7.2.14 Location

The mapping for Location is summarized in Table 115.

Table 115: Location mapping

	Redfish/Swordfish	NVMe / NVMe-oF
Property	Location	N/A
Type	Collection(Resource.Location)	N/A
Description	The location of the storage controller.	N/A
LongDescription	This property shall contain location information of the associated storage controller.	N/A
Mandatory	Optional Do Not Implement for NVM Drives, or more complex devices with NVMe front ends, such as opaque arrays.	
Notes		

6.7.2.15 Manufacturer

The mapping for Manufacturer is summarized in Table 116.

Table 116: Manufacturer mapping

	Redfish/Swordfish	NVMe / NVMe-oF
Property	Manufacturer	NVM Spec Property / Field:** Identify Command / Identify Controller Datastructure (CNS 01h) / PCI Vendor ID (VID) NVM Spec: Section: Figure NVMe 2.0: Section 5.17.2.1: Figure 275: Bytes 00:01
Туре	String	16-bit number in little endian format.
Description	The manufacturer of this storage controller.	The company vendor identifier
LongDescription	This property shall contain the name of the organization responsible for producing the storage controller.	The company vendor identifier that is assigned by the PCI SIG. This is the same value as reported in the ID

	Redfish/Swordfish	NVMe / NVMe-oF
	This organization might be the entity from whom the storage controller is purchased, but this is not necessarily true.	register
Mandatory	Optional	NVMe: Mandatory NVMe-oF: DNI
Notes		End clients expect to see the name of the company (e.g.; Contoso, BestVendor). While the value may be filled from the IdentifyController PCI Vendor ID, it would be preferable to have this filled with the actual string value of the company name.

6.7.2.16 Model

The mapping for Model is summarized in Table 117.

Table 117: Model mapping

	Redfish/Swordfish	NVMe / NVMe-oF
Property	Model	NVM Spec Property / Field: Identify Command / Identify Controller Datastructure (CNS 01h) / Model Number (MN) NVM Spec: Section: Figure NVMe 2.0: Section 5.17.2.1: Figure 275: Bytes 24:63
Type	String	String
Description	The model number for the storage controller.	Model Number (MN)
LongDescription	This property shall contain the name by which the manufacturer generally refers to the storage controller.	Contains the model number for the NVM subsystem that is assigned by the vendor as an ASCII string. Refer to section 7.10 for unique identifier requirements. Refer to section 1.5 for ASCII string requirements
Mandatory	Recommended	Mandatory
Notes		

6.7.2.17 Name

The mapping for Name is summarized in Table 118.

Table 118: Name mapping

	Redfish/Swordfish	NVMe / NVMe-oF
Property	Name	NVM Spec Property / Field: Identify Command / Identify Controller Datastructure (CNS 01h) / Controller ID (CNTLID) NVM Spec: Section:Figure NVMe 2.0: Section 5.17.2.1: Figure 275: Bytes 78:79
Type	String	16-bit hex value
Description	The name of the resource or array member.	Controller ID
LongDescription	This object represents the name of this resource or array member. The resource values shall comply with the Redfish Specification-described requirements. This string value shall be of the 'Name' reserved word format.	The NVM subsystem unique controller identifier associated with the controller.
Mandatory	Mandatory	Mandatory
Notes	In Redfish, Name is a read-only field.	Map the CNTLID field to a string with the format: "oxABCD"

${\bf 6.7.2.18\ NVMeController Properties. Controller Type}$

The mapping for NVMeControllerProperties.ControllerType is summarized in Table 119.

Table 119: NVMeControllerProperties.ControllerType mapping

Redfish/ Swordfish	NVMe / NVMe-oF	
Property	NVMeControllerProperties.ControllerType	NVM Spec Property / Field: Identify Command / Identify Controller Datastructure (CNS 01h) / Controller Type (CNTRL_TYPE)

Redfish/ Swordfish	NVMe / NVMe-oF	
		NVM Spec: Section:Figure NVMe 2.0: Section 5.17.2.1: Figure 275: Bytes 111
Type	$Storage Controller.v1_o_o.NV Me Controller Type$	Hex value
Description	This property specifies the type of NVMe Controller.	Controller Type
LongDescription	This property shall specify the type of NVMe Controller.	This field specifies the controller type. Supported values: oh Reserved (controller type not reported) 1h I/O controller 2h Discovery controller 3h Administrative controller
Mandatory	Mandatory	Mandatory
Notes	This property must be used to specify the type of NVMe Controller. For an IO controller, set to IO.	For IO Controller - value in Identify Controller is '01h'. Return "IO"

${\bf 6.7.2.19\ NVMeController Properties. NVMeVersion}$

The mapping for ${\tt NVMeControllerProperties.NVMeVersion}\ is\ summarized\ in\ Table\ {\tt 120.}$

Table 120: NVMeControllerProperties.NVMeVersion mapping

	Redfish/Swordfish	NVMe / NVMe-oF
Property	NVMeControllerProperties.NVMeVersion	NVM Spec Property / Field: Identify Command / Identify Controller Datastructure (CNS 01h) / Version (VER) NVM Spec: Section:Figure NVMe 2.0: Section 5.17.2.1: Figure 275: Bytes 80:83
Type	String	32-bit value. bits 31:16 indicate the major version bits 15:08 indicate the minor

	Redfish/Swordfish	NVMe / NVMe-oF
		version bits 07:00 indicate the tertiare version number
Description	The version of the NVMe Base Specification supported.	Version (VER)
LongDescription	This property shall specify the type of NVMe Controller.	Indicates the major, minor, and tertiary version of the NVM Express base specification that the controller implementation supports.
Mandatory	Optional	Mandatory
Notes		Implementations compliant to NVM Express Base Specification revision 1.2 or later shall report a non-zero value in this field. Valid versions of the specification are: 1.0, 1.1, 1.2, 1.2.1, 1.3, 1.4, and 2.0.

$6.7.2.20\ NV Me Controller Properties. NV Me Controller Attributes. Reports UUID List$

The mapping for NVMeControllerProperties.NVMeControllerAttributes.ReportsUUIDList is summarized in Table 121.

 $Table\ {\tt 121:}\ NVMeController Properties. NVMeController Attributes. Reports UUID List\ mapping$

	Redfish/Swordfish	NVMe / NVMe-oF
Property	NVMeControllerProperties.NVMeCo ntrollerAttributes.ReportsUUIDList	NVM Spec Property / Field: Identify Command / Identify Controller Datastructure (CNS 01h) / Controller Attributes (CTRATT): UUID List (Bit 9) NVM Spec: Section:Figure NVMe 2.0: Section 5.17.2.1: Figure 275: Bytes 99:96 (CTRATT): Bit 9 (UUID List)
Туре	Boolean	Single bit (bool)
Description	Indicates whether or not the controll er supports reporting of a UUID list.	Indicated whether or not the controller supports reporting of a UUID List.

	Redfish/Swordfish	NVMe / NVMe-oF
LongDescription	This property shall indicate whether or not the controller supports report ing of a UUID list.	Indicated whether or not the controller supports reporting of a UUID List.
Mandatory	Optional	Mandatory for IO Controllers
Notes		

6.7.2.21 NVMeControllerProperties.NVMeControllerAttributes. SupportsSQAssociations

The mapping for NVMeControllerProperties.NVMeControllerAttributes. SupportsSQAssociations is summarized in Table 122.

Table 122: SupportsSQAssociations mapping

	Redfish/Swordfish	NVMe / NVMe-oF
Property	NVMeControllerProperties.NVMeCo ntrollerAttributes.SupportsSQAssoci ations	NVM Spec Property / Field: Identify Command / Identify Controller Datastructure / Controller Attributes (CTRATT): Bit o8 (SQ Associations) NVM Spec: Section:Figure NVMe 2.0: Section 5.17.2.1: Figure 275: Bytes 96:99: Bit o8 (SQ Associations)
Type	Boolean	Single bit (bool)
Description	Indicates whether or not the controll er supports SQ Associations.	Indicates whether or not the controller supports SQ Associations.
LongDescription	This property shall indicate whether or not the controller supports SQ As sociations.	This property shall indicate whether or not the controller supports SQ Associations.
Mandatory	Optional	Mandatory
Notes		

${\bf 6.7.2.22\ NVMeController Properties. NVMeController Attributes.}$ Reports Names pace Granularity

The mapping for NVMeControllerProperties.NVMeControllerAttributes. ReportsNamespaceGranularity is summarized in Table 123.

 $Table\ {\tt 123:}\ NVMeController Properties. NVMeController Attributes.$

	Redfish/Swordfish	NVMe / NVMe-oF
Property	NVMeControllerProperties.NVMeCo ntrollerAttributes.ReportsNamespac eGranularity	NVM Spec Property / Field: Identify Comand / Identify Controller Datastructure (CNS 01h) / Controller Attributes (CTRATT): Bit 07 (Namespace Granularity) NVM Spec: Section:Figure NVMe 2.0: Section 5.17.2.1: Figure 275: Bytes 96:99: Bit 07
Туре	Boolean	Single bit (bool)
Description	Indicates whether or not the controll er supports reporting of Namespace Granularity.	Indicates whether or not the controller supports reporting of Namespace Granularity.
LongDescription	This property shall indicate whether or not the controller supports report ing of Namespace Granularity.	This property shall indicate whether or not the controller supports reporting of Namespace Granularity.
Mandatory	Optional Recommended for NVM Drives and more complex devices with NVMe fr ont ends, such as opaque arrays.	Mandatory
Notes		

6.7.2.23

NV Me Controller Properties. NV Me Controller Attributes. Supports Reservations

The mapping for

 ${\tt NVMeControllerProperties.NVMeControllerAttributes.SupportsReservations} \ is summarized in Table 124.$

 $Table\ {\tt 124:}\ NVMeController Properties. NVMeController Attributes.$

	Redfish/Swordfish	NVMe / NVMe-oF
Property	NVMeControllerProperties.NVMeCo ntrollerAttributes.SupportsReservati ons	NVM Spec Property / Field: Identify Command / Identify Controller Datastructure (CNS 01h) / Optional NVM Command Support (ONCS): Bit 05
		NVM Spec: Section:Figure NVMe 2.0: Section 5.17.2.1: Figure 275: Bytes 520: 521: Bit 05

	Redfish/Swordfish	NVMe / NVMe-oF
Type	Boolean	Single bit (bool)
Description	Indicates whether or not the controll er supports namespace reservations.	Indicates whether or not the controller supports reservations.
LongDescription	This property shall indicate whether or not the controller supports names pace reservations to enable two or m ore hosts to coordinate access to a sh ared namespace.	Indicates whether or not the controller supports reservations.
Mandatory	Optional Recommended for NVM Drives and more complex devices with NVMe fro nt ends, such as opaque arrays.	Mandatory
Notes		

$6.7. 2.24\ NV Me Controller Properties. NV Me Controller Attributes.$ Supports Traffic Based Keep Alive

The mapping for NVMeControllerProperties.NVMeControllerAttributes. SupportsTrafficBasedKeepAlive is summarized in Table 125.

Table 125: SupportsTrafficBasedKeepAlive mapping

	Redfish/Swordfish	NVMe / NVMe-oF
Property	NVMeControllerProperties.NVMeCo ntrollerAttributes.SupportsTrafficBa sedKeepAlive	NVM Spec Property / Field: Identify Command / Identify Controller Datastructure (CNS 01h) / Controller Attributes (CTRATT): Bit 06 - Traffic Based Keep Alive Support (TBKAS) NVM Spec: Section:Figure NVMe 2.0: Section 5.17.2.1: Figure 275: Bytes 96: 99: Bit 06
	Boolean	Single bit (bool)
Description	Indicates whether or not the controll er supports restarting KeepAlive Ti mer if traffic is processed from an ad min command or IO during KeepAli ve Timeout interval.	Indicates if the controller supports restarting the Keep Alive Timer if an Admin command or an I/O command is processed during the Keep Alive Timeout Interval.
LongDescription	This property shall indicate whether or not the controller supports restart	controller supports restarting the Keep Alive Timer if an Admin

	Redfish/Swordfish	NVMe / NVMe-oF
	ing KeepAlive Timer if traffic is proc essed from an admin command or I O during KeepAlive Timeout interva l.	command or an I/O command is processed during the Keep Alive Timeout Interval.
Mandatory	Optional Mandatory for Ethernet-Attach Driv es; Mandatory for more complex dev ices with NVMe front ends, such as o paque arrays.	Mandatory

6.7.2.25

NV Me Controller Properties. NV Me Controller Attributes. Supports Predictable Latency Mode

The mapping for

NVMeControllerProperties.NVMeControllerAttributes.PredictableLatencyMode is summarized in Table 126.

 ${\bf Table~126: NVMeController Properties. NVMeController Attributes.}$

	Redfish/Swordfish	NVMe / NVMe-oF
Property	NVMeControllerProperties.NVMeCo ntrollerAttributes.SupportsPredicta bleLatencyMode	NVM Spec Property / Field: Identify Command / Identify Controller Datastructure (CNS 01h) / Controller Attributes (CTRATT): Bit 05 - (Predictable Latency Mode) NVM Spec: Section:Figure NVMe 2.0: Section 5.17.2.1: Figure 275: Bytes 96:99: Bit 05
Type	Boolean	Single bit (bool)
Description	Indicates whether or not the controll er supports Predictable Latency Mod e.	Indicates if the controller supports Predictable Latency Mode.
LongDescription	This property shall indicate whether or not the controller supports Predic table Latency Mode.	Indicates if the controller supports Predictable Latency Mode
Mandatory	Optional	Mandatory
Notes		

6.7.2.26 NVMeControllerProperties.NVMeControllerAttributes.SupportsEnduranceGroups

The mapping for NVMeControllerProperties.NVMeControllerAttributes.EnduranceGroups is summarized in Table 127.

Table 127: NVMeControllerProperties.NVMeControllerAttributes.

	Redfish/Swordfish	NVMe / NVMe-oF
Property	NVMeControllerProperties.NVMeCo ntrollerAttributes.SupportsEnduran ceGroups	NVM Spec Property / Field: Identify Command / Identify Controller Datastructure (CNS 01h) / Controller Attributes (CTRATT): Bit 04 (Endurance Groups) NVM Spec: Section:Figure NVMe 2.0: Section 5.17.2.1: Figure 275: Bytes 96: 99: Bit 04
Type	Boolean	Single bit (bool)
Description	Indicates whether or not the controll er supports Endurance Groups.	Indicates if the controller supports Endurance Groups
LongDescription	This property shall indicate whether or not the controller supports Endur ance Groups.	Indicates if the controller supports Endurance Groups
Mandatory	Optional Mandatory when EnduranceGroup s/Sets are supported.	Mandatory
Notes	For NVMe SSD Drives: If "Advanced Features for NVMe Drives" feature is advertised, this is required. (This me ans EnduranceGroups and NVM Set s are supported.)	

$6.7.2.27\\NVMe Controller Properties. NVMe Controller Attributes. Supports Read Recovery Levels$

The mapping for

NVMeControllerProperties.NVMeControllerAttributes.SupportsReadRecoveryLevels is summarized in Table 128.

 $Table~{\tt 128: NVMeController Properties. NVMeController Attributes. Supports Read Recovery Levels~{\tt 128: NVMeController Properties.} \\$

	Redfish/Swordfish	NVMe / NVMe-oF
Property	NVMeControllerProperties.NVMeCo ntrollerAttributes.SupportsReadRec overyLevels	NVM Spec Property / Field: Identify Command / Identify Controller Datastructure (CNS 01h) / Controller Attributes (CTRATT): Bit 03 (Read Recovery Levels) NVM Spec: Section:Figure NVMe 2.0: Section 5.17.2.1: Figure 275: Bytes 9 6: 99: Bit 03
Type	Boolean	Single bit (bool)
Description	Indicates whether or not the controll er supports Read Recovery Levels.	Indicates whether or not the controller supports Read Recovery Levels.
LongDescription	This property shall indicate whether or not the controller supports Read Recovery Levels.	Indicates whether or not the controller supports Read Recovery Levels.
Mandatory	Optional	Mandatory
Notes		

$6.7. 2.28\ NV Me Controller Properties. NV Me Controller Attributes. Supports NV MS ets$

The mapping for NVMeControllerProperties.NVMeControllerAttributes.SupportsNVMSets is summarized in Table 129.

 $Table\ {\tt 129:}\ NVMeController Properties. NVMeController Attributes. Supports NVMS ets$

	Redfish/Swordfish	NVMe / NVMe-oF
Property	NVMeControllerProperties.NVMeCo ntrollerAttributes.SupportsNVMSets	NVM Spec Property / Field: Identify Command / Identify Controller Datastructure (CNS 01h) / Controller Attributes (CTRATT): Bit 02 (NVM Sets) NVM Spec: Section:Figure NVMe 2.0: Section 5.17.2.1: Figure 275: Bytes 96: 99: Bit 02
Type	Boolean	Single bit (bool)
Description	Indicates whether or not the controll er supports NVM Sets.	Indicates whether or not the controller supports NVM Sets.
LongDescription	This property shall indicate whether or not the controller supports NVM	This property shall indicate whether or not the controller supports NVM

	Redfish/Swordfish	NVMe / NVMe-oF
	Sets.	Sets.
Mandatory	Optional Mandatory when EnduranceGroup s/Sets are supported.	Mandatory
Notes	For NVMe SSD Drives: If "Advanced Features for NVMe Drives" feature is advertised, this is required. (This me ans EnduranceGroups and NVM Set s are supported.)	

6.7.2.29 NVMeControllerProperties.NVMeControllerAttributes. SupportsExceedingPowerOfNonOperationalState

The mapping for NVMeControllerProperties.NVMeControllerAttributes. SupportsExceedingPowerOfNonOperationalState is summarized in Table 130.

Table 130: SupportsExceedingPowerOfNonOperationalState

	Redfish/Swordfish	NVMe / NVMe-oF
Property	NVMeControllerProperties.NVMeCo ntrollerAttributes.SupportsExceedin gPowerOfNonOperationalState	NVM Spec Property / Field: Identify Command / Identify Controller Datastructure (CNS 01h) / Controller Attributes (CTRATT): Bit 01 (Non-Operational Power State Permissive Mode) NVM Spec: Section:Figure NVMe 2.0: Section 5.17.2.1: Figure 275: Bytes 96: 99: Bit 01
Type	Boolean	Single bit (bool)
Description	Indicates whether or not the controll er supports exceeding Power of Non Operational State in order to execute controller initiated background oper ations in a non-operational power st ate.	Indicates whether or not the controller supports host control of whether the controller may temporarily exceed the power of a non-operational power state for the purpose of executing controller initiated background operations in a non-operational power state (i.e., Non-Operational Power State Permissive Mode supported)
LongDescription	This property shall indicate whether or not the controller supports exceed	The controller supports host control of whether the controller may

	Redfish/Swordfish	NVMe / NVMe-oF
	ing Power of NonOperational State i n order to execute controller initiate d background operations in a non-o perational power state.	temporarily exceed the power of a non-operational power state for the purpose of executing controller initiated background operations in a non-operational power state (i.e., Non-Operational Power State Permissive Mode supported)
Mandatory	Optional	Mandatory
Notes		

$6.7. 2.30\ NV Me Controller Properties. NV Me Controller Attributes.$ Supports 128 Bit Host Id

The mapping for NVMeControllerProperties.NVMeControllerAttributes. Supports128BitHostId is summarized in Table 131.

Table 131: Supports128BitHostId

	Redfish/Swordfish	NVMe / NVMe-oF
Property	NVMeControllerProperties.NVMeCo ntrollerAttributes.Supports128BitH ostId	NVM Spec Property / Field: Identify Command / Identify Controller (CNS 01h) / Controller Attributes (CTRATT): Bit 00 (Host Identifier Support) NVM Spec: Section:Figure NVMe 2.0: Section 5.17.2.1: Figure 275: Bytes 96: 99: Bit 00
Type	Boolean	Single bit (bool)
Description	Indicates whether or not the controll er supports a 128-bit Host Identifier.	Indicates whether or not the controller supports a 128-bit Host Identifier
LongDescription	This property shall indicate whether or not the controller supports a 12 8-bit Host Identifier.	Indicates whether or not the controller supports a 128-bit Host Identifier
Mandatory	Mandatory	Mandatory
Notes		

${\bf 6.7.2.31\ NVMeController Properties.} Max Attached Name spaces$

	Redfish/Swordfish	NVMe / NVMe-oF
Property	MaxAttachedNamespaces	Retrieved in the Identify Command NVM Spec Property / Field: Identify Controller Data Structure, I/O Command Set Independent / Maximum I/O Controller Namespace Attachments (MAXCNA) NVMe Base Specification 2.0: Section 5.17.2.1: Figure 275: Identify - Identify Controller Data Structure, I/O Command Set Independent: Bytes 560:563 - Maximum I/O Controller Namespace Attachments (MAXCNA)
Type	Edm.Decimal	Bytes (4)
Description	The maximum number of attached namespaces allowed by this NVMe I/O controller.	This field Indicates the maximum number of namespaces that are allowed to be attached to this I/O controller.
LongDescription	This property shall contain the maximum number of attached namespaces allowed by this NVMe I/O controller.	This field Indicates the maximum number of namespaces that are allowed to be attached to this I/O controller.
Optional		Optional
Notes	If there are no limits imposed, this property should not be implemented.	The value of this field shall be less than or equal to the number of namespaces supported by the NVM subsystem - refer to the MNAN field in the NVMe Base Specification 2.0: Section 5.17.2.1: Figure 275: Identify – Identify Controller Data Structure, I/O Command Set Independent: Bytes 540:543 - Maximum Number of Allowed Namespaces (MNAN). If this field is cleared to oh, then no maximum is specified.

${\bf 6.7.2.32\ NVMeController Properties.} Max Queue Size$

The mapping for NVMeControllerProperties.MaxQueueSize is summarized in Table 132.

Table 132: NVMeControllerProperties.MaxQueueSize mapping

	Redfish/Swordfish	NVMe / NVMe-oF
Property	NVMeControllerProperties.MaxQueueSize	NVM Spec Property / Field: JProperty Get / Controller Properties / Controller Capabilities offset oh (CAP) / Maximum Queues Entries Supported (MQES) NVM Spec: Section:Figure NVMe 2.0; Section 3.1.3.1 Controller Capabilities: Figure 36: Bits 00:15
Type	Int64	16 bit value
Description	Indicates the maximum individual queue size that an NVMe IO Controller supports.	This field indicates the maximum individual queue size that the controller supports.
LongDescription	This property shall contain the maximum individual queue entry size supported per queue. This is a zero-based value, where the minimum value is one, indicating two entries. For PCIe, this applies to both submission and completion queues. For NVMe-oF, this applies to only submission queues.	This field indicates the maximum individual queue size that the controller supports. For NVMe over PCIe implementations, this value applies to the I/O Submission Queues and I/O Completion Queues that the host creates. For NVMe over Fabrics implementations, this value applies to only the I/O Submission Queues that the host creates. This is a 0's based value. The minimum value is 1h, indicating two entries.
Mandatory	Optional Mandatory for more complex devices with NVMe front ends, such as opaque arrays.	Required
Notes		

${\bf 6.7.2.33\ NVMeController Properties. ANA Characteristics}$

The mapping for $\ \, \text{NVMeControllerProperties.ANACharacteristics is summarized in Table 133.} \\$

Table 133: NNVMeControllerProperties.ANACharacteristics mapping

	RRedfish/Swordfish	NVMe / NVMe-oF
Property	NVMeControllerProperties.ANACharacteristics	NVM Spec Property / Field: Asymmetric Namespace Access Log (Log ID och) NVM Spec: Section:Figure NVMe 2.0: Section 5.16.1.13: Figures 220 and 221
Type	Collection(StorageController.v1_o_o.ANACharacteristics)	Log Page
Description	This property contains the combination of ANA type and volume information.	This log consists of a header describing the log and descriptors containing the asymmetric namespace access information for ANA Groups
LongDescription	This property shall contain the combination of ANA type and volume information.	This log consists of a header describing the log and descriptors containing the asymmetric namespace access information for

	RRedfish/Swordfish	NVMe / NVMe-oF
		ANA Groups that contain namespaces that are attached to the controller processing the command. ANA Group Descriptors shall be returned in ascending ANA Group Identifier order
Mandatory	Optional	Mandatory if ANA Reporting is supported
Notes		

6.7.2.34 NVMeControllerProperties.ANACharacteristics.AccessState

The mapping for NVMeControllerProperties.ANACharacteristics.AccessState is summarized in Table 134.

Table 134: NNVMeControllerProperties.ANACharacteristics.AccessState mapping

	Redfish/Swordfish	NVMe / NVMe-oF
Property	NVMeControllerProperties.ANACharacteristics.AccessState	NVM Spec
		Property /
		Field:**
		Asymmetric
		Namespace
		Access Log (Log
		ID och) / ANA
		Group
		Descriptors o -
		n-1: Byte 16
		Asymmetric
		Namespace
		Access State
		(Bits 00 - 03)

	Redfish/Swordfish	NVMe / NVMe-oF
		NVM Spec: Section:Figure NVMe 2.0: Section 5.16.1.13: Figures 220 and 221
Туре	StorageController.v1_o_o.ANAAccessState	Reported ANA Access state
Description	Reported ANA Access state.	This field indicates the Asymmetric Namespace Access state for all namespaces in this ANA Group when accessed through this controller.
LongDescription	This property shall contain the reported ANA Access State.	Within the Asymmetric Namespace Access Log (Log ID och), for each ANA Group Descriptor the Asymmetric Namespace Access state for all namespaces in this ANA Group when accessed through this controller.
Mandatory	Optional	Mandatory if ANA Reporting is supported
Notes	Available values: Optimized / NonOptimized / Inacessible / PersistentLoss	Available values: 01h ANA

Redfish/Swordfish	NVMe / NVMe-oF
	Optimized state o2h ANA Non- Optimized state o3h ANA Inaccessible state o4h ANA Persistent Loss state oFh ANA Change state

6.7.2.35 NVMeControllerProperties.ANACharacteristics.Volume

The mapping for NVMeControllerProperties. ANACharacteristics. Volume is summarized in Table 135.

Table 135: NNVMeControllerProperties.ANACharacteristics.Volume mapping

	Redfish/Swordfish	NVMe / NVMe- oF
Property	NVMeControllerProperties.ANACharacteristics.Volume	NVM Spec Property / Field:** Asymmetric Namespace Access Log (Log ID och) / ANA Group Descriptors / Namespace Identifier o - n-1 NVM Spec: Section:Figure NVMe 2.0: Section 5.16.1.13: Figures 220, 221, and 222
Туре	Volume.Volume	ANA Group Descriptor
Description	The specified volume.	The Namespace Identifier
LongDescription	This property shall contain a link to the specified volume.	The Namespace Identifier

	Redfish/Swordfish	NVMe / NVMe- oF
Mandatory	Optional	Mandatory if ANA Reporting is supported
Notes	This field contains the pointer to the namespace for which the access state applies.	The namespace id should be linked to the corresponding namespace (volume) object with that namespace id. If this set of fields contains multiple namespaces (e.g., a group of namespaces), a unique entry in the ANACharacteristics array should be created for each namespace.

$6.7.2.36\ NV Me Controller Properties. NV Me SMART Critical Warnings. PRM Unreliable$

The mapping for NVMeControllerProperties.NVMeSMARTCriticalWarnings.PMRUnreliable is summarized in Table 136.

Table 136: NNVMeControllerProperties.NVMeSMARTCriticalWarnings.PRMunreliable mapping

	Redfish/Swordfish	NVMe / NVMe-oF
Property	NVMeControllerProperties.NVMeS MARTCriticalWarnings.PMRUnrelia ble	NVM Spec Property / Field: Property Get / Persistent Memory Region Status (PMRSTS) Offset E08h: Bits 09: 11 - Health Status (HSTS) NVM Spec: Section:Figure NVMe 2.0: Section 3.1.3.24: Figure 65: Bits 09: 11 (Health Status / HSTS), value 011b (Unreliable)
Туре	Boolean	Single bit (bool)
Description	The Persistent Memory Region has b ecome unreliable.	Persistent Memory Region has become read-only or unreliable

	Redfish/Swordfish	NVMe / NVMe-oF
LongDescription	This property shall indicate that the Persistent Memory Region has become unreliable. PCI Express memory reads may return invalid data or generate poisoned PCI Express TLP(s). Persistent Memory Region memory writes may not update memory or may update memory with undefined data. The Persistent Memory Region may also have become non-persistent.	This field shall indicated that the Persistent Memory Region has become read-only or unreliable
Mandatory	Optional Recommended for NVM Drives; req uired for more complex devices with NVMe front ends, such as opaque ar rays.	Optional
Notes		

$6.7.2.37\\NVMe Controller Properties. NVMe SMART Critical Warnings. Power Backup Failed$

The mapping for

 ${\tt NVMeControllerProperties.NVMeSMARTCriticalWarnings.PowerBackupFailed} \ is summarized in Table 137.$

Table 137: NVMeSMARTCriticalWarnings.PowerBackupFailed

	Redfish/Swordfish	NVMe / NVMe-oF
Property	NVMeControllerProperties.NVMeS MARTCriticalWarnings.PowerBacku pFailed	NVM Spec Property / Field: SMART / Health Information Log Page (Log ID 02h) / Critical Warning / Volatile memory backup device has failed NVM Spec: Section:Figure NVMe 2.0: Section 5.16.1.3: Figure 207: Bytes 00, Bits 04
Туре	Boolean	Single bit (bool)
Description	Indicates that the volatile memory b ackup device has failed.	Indicates that the volatile memory backup device has failed.
LongDescription	This property shall indicate that the volatile memory backup device has f	This property shall indicate that the volatile memory backup device has

	Redfish/Swordfish	NVMe / NVMe-oF
	ailed.	failed.
Mandatory	Optional Recommended for NVM Drives. Req uired for more complex devices with NVMe front ends, such as opaque ar rays.	Optional
Notes		

6.7.2.38 NVMeControllerProperties.NVMeSMARTCriticalWarnings.MediaInReadOnly

 $The \ mapping \ for \ {\tt NVMeControllerProperties.NVMeSMARTCriticalWarnings.MediaInReadOnly is summarized in Table 138.$

Table~138:~NVMeController Properties. NVMeSMART Critical Warnings. Media In Read Only~mapping~and the controller Properties of the

	Redfish/Swordfish	NVMe / NVMe-oF
Property	NVMeControllerProperties.NVMeS MARTCriticalWarnings.MediaInRea dOnly	NVM Spec Property / Field: SMART / Health Information Log Page (Log ID 02h) / Critical Warning / All of the media has been placed in read only mode NVM Spec: Section:Figure NVMe 2.0: Section 5.16.1.3: Figure 207: Bytes 00, Bits 03
Type	Boolean	Single bit (bool)
Description	Indicates the media has been placed in read only mode.	Indicates all of the media has been placed in read only mode
LongDescription	This property shall indicate the medi a has been placed in read only mode. This is not set when the read-only co ndition on the media is a result of a c hange in the write protection state of a namespace.	This property indicates all of the media has been placed in read only mode. The controller shall not set this bit to '1' if the read-only condition on the media is a result of a change in the write protection state of a namespace
Mandatory	Mandatory	Optional
Notes		

6.7.2.39

NV Me Controller Properties. NV Me SMART Critical Warnings. Over all System Degraded Merchant Controller Properties and Merchant Controller Properties and

The mapping for

NVMeControllerProperties.NVMeSMARTCriticalWarnings.OverallSubsystemDegraded is summarized in Table 139.

Table 139: OverallSystemDegraded mapping

	Redfish/Swordfish	NVMe / NVMe-oF
Property	NVMeControllerProperties.NVMeS MARTCriticalWarnings.OverallSubs ystemDegraded	NVM Spec Property / Field: SMART / Health Information Log Page (Log ID 02h) / Critical Warning / NVM subsystem reliability has been degraded due to significant media related errors or any internal error that degrades NVM subsystem reliability. NVM Spec: Section:Figure NVMe 2.0: Section 5.16.1.3: Figure 207: Bytes 00, Bits 02
Type	Boolean	Single bit (bool)
Description	Indicates that the NVM subsystem r eliability has been compromised.	Indicates that NVM subsystem reliability has been degraded.
LongDescription	This property shall indicate that the NVM subsystem reliability has been compromised.	NVM subsystem reliability has been degraded due to significant media related errors or any internal error that degrades NVM subsystem reliability.
Mandatory	Mandatory	Optional
Notes		

6.7.2.40 NVMeControllerProperties.NVMeSMARTCriticalWarnings. SpareCapacityWornOut

The mapping for NVMeControllerProperties.NVMeSMARTCriticalWarnings. SpareCapacityWornOut is summarized in Table 140.

Table 140: NVMeControllerProperties.NVMeSMARTCriticalWarnings. SpareCapacityWornOut

	Redfish/Swordfish	NVMe / NVMe-oF
Property	NVMeControllerProperties.NVMeS	NVM Spec Property / Field:

	Redfish/Swordfish	NVMe / NVMe-oF
	MARTCriticalWarnings.SpareCapaci tyWornOut	SMART / Health Information Log Page (Log ID 02h) / Critical Warning / available spare capacity has fallen below the threshold. NVM Spec: Section:Figure NVMe 2.0: Section 5.16.1.3: Figure 207: Bytes 00, Bits 00
Туре	Boolean	Single bit (bool)
Description	Indicates that the available spare ca pacity has fallen below the threshol d.	Indicates that the available spare capacity has fallen below the threshold.
LongDescription	This property shall indicate that the available spare capacity has fallen be low the threshold.	This property shall indicate that the available spare capacity has fallen below the threshold.
Mandatory	Optional Mandatory for NVMe drives, as well as for more complex devices with NV Me front ends, such as opaque array s.	Optional
Notes		

6.7.2.41 PCIeInterface.PCIeType

The mapping for PCIeInterface.PCIeType is summarized in Table 141.

Table 141: PCIeInterface.PCIeType mapping

	Redfish/Swordfish	NVMe / NVMe-oF
Property	PCIeInterface.PCIeType	N/A
Type	enum (PCIeDevice.PCIeType)	N/A
Description	The version of the PCIe specification in use by this device.	N/A
LongDescription	This property shall contain the negotiated PCIe interface version in use by this device.	N/A
Mandatory	Optional Mandatory for PCIe attach NVMe Drives; Do Not Implement for ethernet-attach drives. Optional for more complex devices with NVMe	

	Redfish/Swordfish	NVMe / NVMe-oF
	front ends, such as opaque arrays.	
Notes	Possible values: Gen1/Gen2/Gen3/ Gen4/Gen5	The functionality comes from the underlying implementation and does not originate in the NVMe specs

6.7.2.42 PCIeInterface.MaxPCIeType

The mapping for PCIeInterface.MaxPCIeType is summarized in Table 142.

Table 142: PCIeInterface.MaxPCIeType mapping

	Redfish/Swordfish	NVMe / NVMe-oF
Property	PCIeInterface.MaxPCIeType	N/A
Type	enum (PCIeDevice.PCIeType)	N/A
Description	The highest version of the PCIe specification supported by this device.	N/A
LongDescription	This property shall contain the maximum PCIe specification that this device supports.	N/A
Mandatory	Optional Mandatory for PCIe attach NVMe Drives; do not implement for ethernet-attach drives.	
Notes	Possible values: Gen1/Gen2/Gen3/ Gen4/Gen5	The functionality comes from the underlying implementation and does not originate in the NVMe specs

6.7.2.43 PCIeInterface.LanesInUse

The mapping for PCIeInterface.LanesInUse is summarized in Table 143.

Table 143: PCIeInterface.LanesInUse mapping

	Redfish/Swordfish	NVMe / NVMe-oF
Property	PCIeInterface.LanesInUse	N/A
Type	int64	N/A
Description	The number of PCIe lanes in use by	N/A

	Redfish/Swordfish	NVMe / NVMe-oF
	this device.	
LongDescription	This property shall contain the number of PCIe lanes in use by this device, which shall be equal to or less than the MaxLanes property value.	N/A
Mandatory	Optional Mandatory for PCIe attach NVMe Drives; do not implement for ethernet-attach drives.	
Notes		The functionality comes from the underlying implementation and does not originate in the NVMe specs

6.7.2.44 PCIeInterface.MaxLanes

The mapping for PCIeInterface.MaxLanes is summarized in Table 144.

Table 144: PCIeInterface.MaxLanes mapping

	Redfish/Swordfish	NVMe / NVMe-oF
Property	PCIeInterface.MaxLanes	N/A
Type	int64	N/A
Description	The number of PCIe lanes supported by this device.	N/A
LongDescription	This property shall contain the maximum number of PCIe lanes supported by this device.	N/A
Mandatory	Optional Mandatory for PCIe attach NVMe Drives; do not implement for ethernet-attach drives.	
Notes		The functionality comes from the underlying implementation and does not originate in the NVMe specs

6.7.2.45 Ports

The mapping for Ports is summarized in Table 145.

Table 145: Ports mapping

	Redfish/Swordfish	NVMe / NVMe-oF
Property	Ports	N/A
Type	PortCollection.PortCollection	N/A
Description	The link to the collection of ports that exist on the storage controller.	N/A
LongDescription	This property shall contain a link to a resource collection of type PortCollection.	N/A
Mandatory	Do Not Implement for NVMe drives Optional for more complex devices with NVMe front ends, such as opaque arrays.	
Notes		

6.7.2.46 SKU

The mapping for SKU is summarized in Table 146.

Table 146: SKU mapping

	Redfish/Swordfish	NVMe / NVMe-oF
Property	SKU	N/A
Type	Edm.String	N/A
Description	The SKU for this storage controller.	N/A
LongDescription	This property shall contain the stock-keeping unit number for this storage storage controller.	N/A
Mandatory	Do Not Implement	
Notes		

6.7.2.47 SpeedGbps

The mapping for SpeedGbps is summarized in Table 147.

Table 147: SpeedGbps mapping

	Redfish/Swordfish	NVMe / NVMe-oF
Property	SpeedGbps	N/A
Type	Decimal	N/A
Description	The maximum speed of the storage controller's device interface.	N/A
LongDescription	This property shall represent the maximum supported speed of the storage bus interface, in Gbit/s. The specified interface connects the controller to the storage devices, not the controller to a host. For example, SAS bus not PCIe host bus.	N/A
Mandatory	Do Not Implement	
Notes		

6.7.2.48 Status.State

The mapping for Status. State is summarized in Table 148.

Table 148: Status. State mapping

	Redfish/Swordfish	NVMe / NVMe-oF
Property	Status.State	NVM Spec Property / Field: Property Get / CSTS – Controller Status (Offset 1ch) NVM Spec: Section:Figure NVMe 2.0: Section 3.1.3.6: Figure 47
Туре	Resource.State (enum)	32-bit value
Description	The known state of the resource, such as, enabled.	
LongDescription	This property shall indicate whether and why this component is available. Enabled indicates the resource is available. Disabled indicates the resource has been intentionally made unavailable but it can be enabled. Offline indicates the resource is unavailable intentionally and requires action to make it available. InTest indicates that the	

	Redfish/Swordfish	NVMe / NVMe-oF
	component is undergoing testing. Starting indicates that the resource is becoming available. Absent indicates the resource is physically unavailable.	
Mandatory	Mandatory	Mandatory
Notes	Possible values: Enabled / Disabled / StandbyOffline / StandbySpare / InTest / Starting / ABsent / UnavaialableOffline / Deferring / Quiesced / Updating / Qualified	Ready (CSTS.RDY) maps to Enabled, Shutdown (CSTS.SHST) value will tell you if shutdown is in progress or complete (StandbyOffline), Processing Paused (CSTS.PP) maps to Deferring. If both Ready and Shutdown are indicated, then the system should indicate StandbyOffline. If both Ready and Processing Paused are indicated, then the system should indicate Deferring.

6.7.2.49 Status.Health

The mapping for Status. Health is summarized in Table 149.

Table 149: Status. Health mapping

	Redfish/Swordfish	NVMe / NVMe-oF
Property	Status.Health	NVM Spec Property / Field: Property Get command / Controller Status (CSTS): - Offset 1Ch NVM Spec: Section:Figure NVMe 2.0: Section 3.1.3.6: Figure 47 NVM Spec Property / Field: Get Log Page command / SMART/ Health Information Log (Log Identifier 02h) NVM Spec: Section:Figure NVMe 2.0: Section 5.16.1.3: Figure 207
Туре	Resource.Health	32-bit value
Description	The health state of this resource in	This field indicates critical warnings

	Redfish/Swordfish	NVMe / NVMe-oF
	the absence of its dependent resources.	for the state of the controller from both the SMART & general health information log and the Controller Status Property
LongDescription	This property shall represent the health state of the resource without considering its dependent resources. The values shall conform to those defined in the Redfish Specification.	This field indicates critical warnings for the state of the controller from the SMART and general health information . The information provided is over the life of the controller and is retained across power cycles.
Mandatory	Mandatory	Optional
Notes	Possible Values: OK / Warning / Critical	This comes from CSTS Controller Status. Redfish/Swordfish "OK" corresponds to NVMe/NVMe-oF 'Ready' (RDY) bit set to '1' and no warnings in the CSTS or SMART/ Health information log page Redfish/Swordfish "Warning" corresponds to "Volatile Memory Backup Device has failed", "NVM subsystem reliability has been degraded", "Temperature greater than or equal to an over temperature threshold", "temperature less than or equal to an under temperature threshold", or "available spare capacity has fallen below the threshold" Redfish/Swordfish "Critical" corresponds to NVMe/NVMe-oF 'Controller Fatal Status' (CSTS.CFS) bit set to '1' which indicates that a serious error condition has occurred.

${\bf 6.7.2.50\ Supported Controller Protocols}$

The mapping for SupportedControllerProtocols is summarized in Table 150.

Table 150: SupportedControllerProtocols mapping

	Redfish/Swordfish	NVMe / NVMe-oF
Property	SupportedControllerProtocols	N/A
Type	Collection(Protocol.Protocol)	N/A
Description	The supported set of protocols for communicating to this storage controller.	N/A
LongDescription	This property shall contain the supported set of protocols for communicating to this storage controller.	N/A
Mandatory	Optional	
Notes	This is an array of protocols supported by the StorageController. This can be set to values including, but not limited to, PCIe, RDMA, NVMe-oF, RoCE, RoCEv2, and InfiniBand.	

6.7.2.51 SupportedDeviceProtocols

The mapping for SupportedDeviceProtocols is summarized in Table 151.

Table 151: SupportedDeviceProtocols mapping

	Redfish/Swordfish	NVMe / NVMe-oF
Property	SupportedDeviceProtocols	N/A
Type	Collection(Protocol.Protocol)	N/A
Description	The protocols that the storage controller can use to communicate with attached devices.	N/A
LongDescription	This property shall contain the set of protocols this storage controller can use to communicate with attached devices.	N/A
Mandatory	Do Not Implement	
Notes		

6.8 Namespace

The Redfish/Swordfish Volume schema is used to represent an NVM Namespace.

6.8.1 Mockup

```
"@odata.type": "#Volume.v1 9 0.Volume",
"Id": "1",
"Name": "Namespace 1",
"Description": "A Namespace is a quantity of non-volatile memory that may be
      formatted into logical blocks. When formatted, a namespace of size n is a
      collection of logical blocks with logical block addresses from 0 to (n-1). NVMe
      systems can support multiple namespaces.",
"DisplayName": "Not set",
"Status": {
 "State": "Enabled",
 "Health": "OK"
"Identifiers": [{
 "DurableNameFormat": "NQN",
  "DurableName":
      "nqn.2014-08.org.nvmexpress:uuid:6c5fe566-10e6-4fb6-aad4-8b4159029384"
"RemainingCapacityPercent": 100,
"BlockSizeBytes": 4096,
"Capacity": {
 "Data": {
    "ConsumedBytes": 0,
   "AllocatedBytes": 10737418240
    "ProvisionedBytes": 10737418240
},
"RAIDType": "None",
"NVMeNamespaceProperties": {
 "IsShareable": false,
  "NamespaceId": "0x22F",
  "NamespaceFeatures": {
    "SupportsThinProvisioning": false,
    "SupportsAtomicTransactionSize": false,
    "SupportsDeallocatedOrUnwrittenLBError": false,
    "SupportsNGUIDReuse": false,
    "SupportsIOPerformanceHints": false
 },
  "LBAFormat": {
      "LBAFormatType": "LBAFormat0",
```

```
"RelativePerformance": "Best",
     "LBADataSizeBytes": 4096,
     "LBAMetadataSizeBytes": 0
 },
  "MetadataTransferredAtEndOfDataLBA": false,
  "NVMeVersion": "2.0"
},
"Links": {
 "Drives": [{
   "@odata.id": "/redfish/v1/Chassis/SimplestNVMeSSD/Drives/SimplestNVMeSSD"
  "Controllers": [{
   "@odata.id": "/redfish/v1/Systems/Sys-1/Storage/SimplestNVMeSSD/Controllers/
     NVMeIOController"
},
"@odata.id": "/redfish/v1/Systems/Sys-1/Storage/SimplestNVMeSSD/Volumes/
     SimpleNamespace",
"@Redfish.Copyright": "Copyright 2015-2025 SNIA. All rights reserved."
```

6.8.2 Property Mapping

6.8.2.1 ALUA

The mapping for ALUA is summarized in Table 152.

Table 152: BlockSizeBytes mapping

	Redfish/Swordfish	NVMe / NVMe-oF
Property	ALUA	N/A
Type	Int64	N/A
Description	ALUA properties for this volume.	N/A
LongDescription	This shall identify the ALUA properties for this volume.	
Mandatory	Optional	N/A
Notes		

6.8.2.2 ALUA.ANAGroupID

The mapping for ALUA. ANAGroupID is summarized in Table 153.

Table 153: ALUA.ANAGroupID mapping

	Redfish/Swordfish	NVMe / NVMe-oF
Property	ANAGroupID	Retrieved in the Identify Command ANA Group ID retrieved in the I/O Command Set Independent Identify Namespace data structure (CNS o8h) or in the Identify Namespace data structure for the specified NSID or the NVM Command Set Identify Namespace Data Structure (CNS ooh) NVMe Base Specification: Section 5.17.2.8: Figure 280: Bytes 07:04 - ANA Group Identifier (ANAGRPID) NVMe NVM Command Set Specification: Section 4.1.5.1: Figure 97: Bytes 92:95 ANA Group Identifier (ANAGRPID)
Туре	Edm.Decimal	DWORD (4 bytes)
Description	The ANA group id for this volume.	The ANA Group Identifier associated with all namespaces in an ANA Group described by an ANA Group Descriptor. All namespaces in an ANA Group described by an ANA Group Descriptor shall have the same ANA Group ID (ANAGroupID).
LongDescription	This shall contain the ANA group id for this volume. This corresponds to the value in the ANAGroupId field in volume.	The ANA Group Identifier associated with all namespaces in an ANA Group described by an ANA Group Descriptor. When retrieved via the Identify Command (Command dword 11) For NSID other than FFFFFFFFH, this field indicates the ANA Group Identifier of the ANA group of which the namespace is a member. Each namespace that is attached to a controller that supports Asymmetric Namespace Access Reporting (refer to the CMIC field) shall report a valid ANAGRPID.
Mandatory	Optional	Optional
Notes		The ANA Group Identifier

Redfish/Swordfish	NVMe / NVMe-oF
	(ANAGRPID) for each ANA Group shall be unique within an NVM subsystem. If the controller does not support Asymmetric Namespace Access Reporting, then this field shall be cleared to oh.

6.8.2.3 BlockSizeBytes

The mapping for BlockSizeBytes is summarized in Table 154.

Table 154: BlockSizeBytes mapping

	Redfish/Swordfish	NVMe / NVMe-oF
Property	BlockSizeBytes	NVM Spec Property / Field: Formatted LBA Size (FLBAS) retrieved in some Identify Namespace data structures for the specified NSID or the common namespace capabilities for the NVM Command Set (CNS ooh). Refer to the applicable NVMe I/O Command Set specification for details. For NVMe I/O Command Sets that don't define this field, it is considered reserved NVM Spec: Section:Figure NVMe NVM Command Set Specification 1.0b: Section 4.1.5.1: Figure 97: Bytes 26 - Formatted LBA Size (FLBAS) and uses the Number LBA Formats (NBLAF) field defined in Section 4.1.5.1: Figure 97: Bytes 25 (Number of LBA Formats) NVM Express NVM Zoned Namespace Command Set Specification 1.1b: Section A.5: Figure 53 (Size and Capacity Fields): Bytes 26.
Type	Int64	Int 64
Description	The size, in bytes, of the smallest	The LBA data size & metadata size

	Redfish/Swordfish	NVMe / NVMe-oF
	addressable unit, or block.	combination that the namespace has been formatted with.
LongDescription	This property shall contain size of the smallest addressable unit of the associated drive or device.	This field indicates the LBA data size & metadata size combination that the namespace has been formatted with.
Mandatory	Mandatory	Only Mandatory / applicable for the NVM Command Set and I/O Command Sets based on the NVM Command Set. Prohibited for all other I/O Command Sets.
Notes		Refer to the applicable NVMe I/O Command Set specification for details. For NVMe I/O Command Sets that don't define this field, it is considered reserved.
		For NVM Express Command Sets that Support Blocks: Bits 6:5 indicate the most significant 2 bits of the Format Index of the supported LBA Format indicated in this data structure that was used to format the namespace. If the NLBAF field is less than or equal to 16, then the host should ignore these bits. Bit 4 indicates whether or not the metadata is transferred at the end of the data LBA, creating an extended data LBA. (note: Bit 4 is not applicable when there is no metadata). Bits 3:0 indicate the least significant 4 bits of the Format Index of the supported LBA Format indicated in this data structure that was used to format the namespace.

6.8.2.4 Capacity.Data.ConsumedBytes

The mapping for Capacity. Data. Consumed Bytes is summarized in Table 155.

Table 155: Capacity.Data.ConsumedBytes mapping

	Redfish/Swordfish	NVMe / NVMe-oF
Property	Capacity.Data.ConsumedBytes	NVM Spec Property / Field: Namespace Utilization (NUSE) retrieved in some Identify Namespace data structures for the specified NSID or the common namespace capabilities for the NVM Command Set (CNS ooh). Refer to the applicable NVMe I/O Command Set specification for details. For NVMe I/O Command Sets that don't define this field, it is considered reserved NVM Spec: Section:Figure NVMe NVM Command Set Specification 1.0b: Section 4.1.5.1: Figure 97: Bytes 16 - 23 - Namespace Utilization (NUSE). NVM Express Key Value Command Set Specification 1.0b: Section 4.1.5.1 - I/O Command Set specific Identify Namespace data structure (CNS 05h, CSI 01h): Figure 36: Bytes 16 -23 (Namespace Utilization)
Type	Int64	Int 64
Description	The number of bytes consumed in this data store for this data type.	The current number of logical blocks allocated in the namespace.
LongDescription	The value shall be the number of logical bytes currently consumed in this data store for this data type.	This field indicates the current number of logical blocks allocated in the namespace. This field is smaller than or equal to the Namespace Capacity. The number of logical blocks is based on the formatted LBA size. For KV Command set: This field indicates the total size of the namespace in bytes. This is the space to store KV keys and KV values. This field is undefined prior to the namespace being formatted.
Mandatory	Mandatory	Only Mandatory / applicable for the NVM Command Set and I/O

	Redfish/Swordfish	NVMe / NVMe-oF
		Command Sets based on the NVM Command Set. Prohibited for all other I/O Command Sets.
Notes	Reporting capacity in bytes is the Redfish and Swordfish standard mechanism. Clients expect the capacity information to be reported consistently for these devices, so the calculation here is to convert the NVMe properties (in blocks) to bytes.	Refer to the applicable NVMe I/O Command Set specification for details. For NVMe I/O Command Sets that don't define this field, it is considered reserved

$6.8. 2.5\ Capacity. Data. Provisioned Bytes$

The mapping for Capacity. Data. Provisioned Bytes is summarized in Table 156.

Table 156: Capacity.Data.ProvisionedBytes mapping

	Redfish/Swordfish	NVMe / NVMe-oF
Property	Capacity.Data.ProvisionedBytes	NVM Spec Property / Field: Namespace Size (NSZE) retrieved in some Identify Namespace data structures for the specified NSID or the common namespace capabilities for the NVM Command Set (CNS ooh). Refer to the applicable NVMe I/O Command Set specification for details. For NVMe I/O Command Sets that don't define this field, it is considered reserved NVM Spec: Section:Figure NVMe NVM Command Set Specification 1.0b: Section 4.1.5.1: Figure 97: Bytes 00 - 07 - Namespace Size (NSZE). NVM Express NVM Zoned Namespace Command Set Specification 1.1b: Section A.5: Figure 53: Bytes 0:7

	Redfish/Swordfish	NVMe / NVMe-oF
		NVM Express Key Value Command Set Specification 1.0b: Section 4.1.5.1: Figure 36: Bytes 00:07
Type	Int64	Int 64
Description	The maximum number of bytes that can be allocated in this data store for this data type.	The total size of the NVM allocated to this namespace.
LongDescription	The value shall be the maximum number of bytes that can be allocated in this data store for this data type.	This field indicates the total size of the namespace in logical blocks. A namespace of size n consists of LBA o through (n - 1). The number of logical blocks is based on the formatted LBA size. For ZNS: (NSZE-1) indicates the highest possible LBA in the zoned namespace. For KV: This is the space to store KV keys and KV values. This field is undefined prior to the namespace being formatted.
Mandatory	Optional	Only Mandatory / applicable for the NVM Command Set and I/O Command Sets based on the NVM Command Set. Prohibited for all other I/O Command Sets.
Notes	This property is required when issuing a create namespace command. It is also required for "change namespace" when modifying the size of the namespace.	Refer to the applicable NVMe I/O Command Set specification for details. For NVMe I/O Command Sets that don't define this field, it is considered reserved

6.8.2.6 Capacity.Data.AllocatedBytes

The mapping for Capacity. Data. Allocated Bytes is summarized in Table 157.

Table 157: Capacity.Data.AllocatedBytes mapping

	Redfish/Swordfish	NVMe / NVMe-oF
Property	Capacity.Data.AllocatedBytes	NVM Spec Property / Field: Namespace Capacity (NCAP) retrieved in some Identify

	Redfish/Swordfish	NVMe / NVMe-oF
		Namespace data structures for the specified NSID or the common namespace capabilities for the NVM Command Set (CNS ooh). Refer to the applicable NVMe I/O Command Set specification for details. For NVMe I/O Command Sets that don't define this field, it is considered reserved NVM Spec: Section:Figure NVMe NVM Command Set Specification 1.0b: Section 4.1.5.1: Figure 97: Bytes 08 - 15 - Namespace Capacity (NCAP). NVM Express NVM Zoned Namespace Command Set Specification 1.1b: Section A.5: Figure 53 (Size and Capacity Fields): Bytes 08 - 15 (Namespace Capacity).
Type	Int64	Int 64
Description	The number of bytes currently allocated by the storage system in this data store for this data type.	The maximum number of logical blocks that may be allocated in the namespace at any point in time.
LongDescription	The value shall be the number of bytes currently allocated by the storage system in this data store for this data type.	For NVM Command Set: The maximum number of logical blocks that may be allocated in the namespace at any point in time For Zoned Namespace Command Set: The maximum number of allocatable logical blocks in the zoned namespace.
Mandatory	Optional	Only Mandatory / applicable for the NVM Command Set and I/O Command Sets based on the NVM Command Set. Prohibited for all other I/O Command Sets.
Notes	Reporting capacity in bytes is the Redfish and Swordfish standard mechanism. Not required when creating a namespace; service	Refer to the applicable NVMe I/O Command Set specification for details. For NVMe I/O Command Sets that don't define this field, it is

Redfish/Swordfish	NVMe / NVMe-oF
implementations will provide a suitable value. For non-thin-provisioned volumes, this will typically be equal to ProvisionedBytes.	considered reserved

6.8.2.7 Capacity.Metadata

The mapping for Capacity. Metadata is summarized in Table 158.

Table 158: Capacity.Metadata.AllocatedBytes mapping

	Redfish/Swordfish	NVMe / NVMe-oF
Property	Capacity.Metadata	N/A
Type	Int64	N/A
Description	The number of bytes currently allocated by the storage system in this data store for this data type.	N/A
LongDescription	The value shall be the number of bytes currently allocated by the storage system in this data store for this data type.	N/A
Mandatory	Optional	
Notes	Not required for NVMe Drives; optional to implement for more complex devices.	Do not return metadata information for NVMe devices. This is included in the overall reported capacity information.

6.8.2.8 CapacitySources

The mapping for CapacitySources is summarized in Table 159.

Table 159: CapacitySources mapping

	Redfish/Swordfish	NVMe / NVMe-oF
Property	CapacitySources	See notes
Type	Collection(Capacity.CapacitySource)	See notes
Description	An array of space allocations to this volume.	See notes
LongDescription	Fully or partially consumed storage	See notes.

	Redfish/Swordfish	NVMe / NVMe-oF
	from a source resource. Each entry provides capacity allocation information from a named source resource.	
Mandatory	No	No
Notes	Contains the information about the providing capacity (e.g, EnduranceGroup) for this namespace. Each entry in the collection is mapped such that the CapacitySource instance contains the overall capacity (in bytes) and the types and pointers to the underlying capacity sources.	For each entry in the CapacitySource collection, map the information from the NVMe specification: NVM Spec Property / Field: Supported Capacity Configuration List (Log Identifier 11h) NVM Spec: Section:Figure NVMe Base Specification 2.0: Section 5.16.1.17: Figures 250 and 251.

6.8.2.9 Description

The mapping for Description is summarized in Table 160.

Table 160: Description mapping

	Redfish/Swordfish	NVMe / NVMe-oF
Property	Description	N/A
Type	String	N/A
Description	The description of this resource.	N/A
LongDescription	This object represents the description of this resource. The resource values shall comply with the Redfish Specification-described requirements.	N/A
Mandatory	Mandatory	
Notes	In Redfish, Description is a read- only field.	Return the common description: "A Namespace is a quantity of non- volatile memory that may be formatted into logical blocks. When formatted, a namespace of size n is a collection of logical blocks with logical block addresses from o to (n-1). NVMe systems can support

Redfish/Swordfish	NVMe / NVMe-oF	
	multiple namespaces."	

6.8.2.10 DisplayName

The mapping for DisplayName is summarized in Table 161.

Table 161: DisplayName mapping

	Redfish/Swordfish	NVMe / NVMe-oF
Property	DisplayName	NVM Spec Property / Field: Namespace Admin Label (1Fh) NVM Spec: Section:Figure NVMe 2.od: Section 5.37.1.26, Figure 360
Type	String	UTF-8
Description	A user-configurable string to name the volume.	The Namespace Admin Label feature provides the ability to set and get the Namespace Admin Label for a namespace.
LongDescription	This property shall contain a user-configurable string to name the volume.	This field contains the Namespace Admin Label for the namespace as a null-terminated UTF 8 string. The default value of this Feature is all nulls (i.e., all bytes cleared to oh). Sanitize operations (refer to section 8.30) affect the values of this Feature; any successful sanitize operation shall modify this Feature by resetting both the saved value and the current value to the default value.
Mandatory	Optional Recommended for NVMe Drives, as well as for more complex devices with NVMe front ends, such as opaque arrays.	Optional
Notes	This contains an (end) user settable "friendly" name for the namespace. In previous versions of the mapping guide, this may have mapped to a proprietary value, but switched to	

Redfish/Swordfish	NVMe / NVMe-oF
mapping to the Namespace Admin Label in v1.2.7.	

6.8.2.11 Identifiers

The mapping for Identifiers is summarized in Table 162.

Table 162: Identifiers mapping

	Redfish/Swordfish	NVMe / NVMe-oF
Property	Identifiers	NVM Spec Property / Field: Identify / Namespace Identification Descriptor list (CNS 03h) NVM Spec: Section:Figure NVMe 2.0: Section 5.17.2.3, Figure 277
Туре	Collection(Resource.Identifier)	A variable length Namespace Identification Descriptor structures
Description	The Durable names for the storage controller.	A list of Namespace Identification Descriptor structures containing Namespace Type (i.e., IEEE Extended Unique Identifier, Namespace Globally Unique Identifier, Namespace UUID, Command Set Identifier), Namespace Identifier Length (NIDL), and Namespace ID (NID).
LongDescription	This property shall contain a list of all known durable names for the associated storage controller.	A list of any number of variable length Namespace Identification Descriptor structures that fit into the 4,096 byte Identify payload. All remaining bytes after the namespace identification descriptor structures should be cleared to oh, and the host shall interpret a Namespace Identifier Descriptor Length (NIDL) value of oh as the end of the list. The host should ignore any Namespace Identification Descriptor with a Namespace Identifier Type not supported by the host.

	Redfish/Swordfish	NVMe / NVMe-oF
Mandatory	Optional	Yes
Notes	This is an array of unique identifiers for the NVM Subsystem including Namespace Type and Namespace ID.	

6.8.2.12 Identifiers.DurableName

The mapping for Identifiers.DurableName is summarized in Table 163.

Table 163: Identifiers.DurableName mapping

	Redfish/Swordfish	NVMe / NVMe-oF
Property	Identifiers.DurableName	NVM Spec Property / Field: Identify / Namespace Identification Descriptor list (CNS 03h) / Namespace Identifier (NID) NVM Spec: Section:Figure NVMe 2.0: Section 5.17.2.3, Figure 277: Bytes 04: (NIDL + 3)
Type	Variable - see notes	Variable: See notes
Description	The Durable names for the storage controller.	This field contains a value that is globally unique and assigned to the namespace when the namespace is created.
LongDescription	This property shall contain a list of all known durable names for the Namespace.	This field contains a value that is globally unique and assigned to the namespace when the namespace is created. This field remains fixed throughout the life of the namespace and is preserved across namespace and controller operations (e.g., Controller Level Reset, namespace format, etc.). The type of the value is specified by the Namespace Identifier Type (NIDT) field, and the size is specified by the Namespace Identifier Length (NIDL) field.
Mandatory	Optional	Yes
Notes	This is an array of unique identifiers for the Namespace. Type and length	The type and length of the descriptor are in the corresponding

Redfish/Swordfish	NVMe / NVMe-oF
of descriptor are in the	Identifiers.DurableNameFormat
corresponding	property
Identifiers.DurableNameFormat	
property.	

${\bf 6.8.2.13\ Identifiers.} Durable Name Format$

The mapping for Identifiers.DurableNameFormat is summarized in Table 164.

Table 164: Identifiers.DurableNameFormat mapping

	Redfish/Swordfish	NVMe / NVMe-oF
Property	Identifiers.DurableNameFormat	NVM Spec Property / Field: Identify / Namespace Identification Descriptor list (CNS 03h) / Namespace Identifier Type (NIDT) NVM Spec: Section:Figure NVMe 2.0: Section 5.17.2.3, Figure 277: Bytes 00
Type	Int64	Int64
Description	The Durable names for the storage controller.	The Namespace Identifier data type
LongDescription	This property shall contain a list of the types for all known durable names for the associated storage controller. The type determines the length of the corresponding Namespace ID	The data type contained in the Namespace Identifier field and the length of that type.
Mandatory	Optional	Yes
Notes	This is an array of types for the unique identifiers for the NVM Subsystem. Values may be 'EUI64', 'NGUID', or 'UUID'.	Allowed values: 1h = an 8-byte IEEE Extended Unique Identifier 2h = a 10-byte Namespace Globally Unique Identifier. 3h = an 8-byte Namespace UUID. 4h = the Command Set Identifier (the command set that operates on this namespace).

6.8.2.14 InitializeMethod

The mapping for InitializeMethod is summarized in Table 165.

Table 165: InitializeMethod mapping

	Redfish/Swordfish	NVMe / NVMe-oF
Property	InitializeMethod	N/A
Туре	Volume.InitializeMethod (enum)	N/A
Description	Indicates the Initialization Method used for this volume. If InitializeMethod is not specified, the InitializeMethod should be Foreground.	N/A
LongDescription	This property shall indicate the initialization method used for this volume. If InitializeMethod is not specified, the InitializeMethod should be Foreground. This value reflects the most recently used Initialization Method, and may be changed using the Initialize Action.	N/A
Mandatory	Optional Recommended for NVMe Drives, as well as for more complex devices with NVMe front ends, such as opaque arrays.	
Notes	Available values: Fast / Slow	Not in NVMe Specification today. This maps to functionality corresponding to traditional drive capabilities outside the scope of NVMe.

6.8.2.15 Links.Controllers

The mapping for Links.Controllers is summarized in Table 166.

Table 166: Links.Controllers

	Redfish/Swordfish	NVMe / NVMe-oF
Property	Links.Controllers	N/A
Туре	Collection(StorageController.StorageController)	N/A

	Redfish/Swordfish	NVMe / NVMe-oF
Description	An array of the Controllers associated with this volume.	N/A
LongDescription	This parameter shall contain an array of the controllers (of type StorageController) associated with this volume. When the volume is of type NVMe, these may be both the physical and logical controller representations.	N/A
Mandatory	Optional Mandatory for NVMe Drives and well as for more complex devices with an NVMe front end, such as opaque arrays.	
Notes	This array shall contain links to the controllers for this namespace.	These are the Redfish constructs that correspond to the Admin and IO Controllers associated with this namespace.

6.8.2.16 Links.Drives

The mapping for Links. Drives is summarized in Table 167.

Table 167: Links.Drives mapping

	Redfish/Swordfish	NVMe / NVMe-oF
Property	Links.Drives	N/A
Type	Collection(Drive.Drive)	N/A
Description	An array of the drives to be used by the volume	N/A
LongDescription	This parameter shall contain an array of the drives to be used by the volume.	N/A
Mandatory	Optional Mandatory for NVMe Drives. Not recommended for more complex devices with an NVMe front end, such as opaque arrays; for these configurations the mapping is to the underlying storage pool, rather than to drives.	

	Redfish/Swordfish	NVMe / NVMe-oF
Notes	This array shall contain links to the	Redfish construct. Not in the NVMe
	drive object for this namespace.	spec.

6.8.2.17 LogicalUnitNumber

The mapping for LogicalUnitNumber is summarized in Table 168.

Table 168: LogicalUnitNumber mapping

	Redfish/Swordfish	NVMe / NVMe-oF
Property	LogicalUnitNumber	N/A
Туре	Int64	N/A
Description	Indicates the host-visible LogicalUnitNumber assigned to this Volume.	N/A
LongDescription	This property shall contain host-visible LogicalUnitNumber assigned to this Volume. This property shall only be used when in a single connect configuration and no StorageGroup configuration is used.	N/A
Mandatory	Optional	
Notes	Do not use with NVMe devices. This is represented more correctly with (NVMeNamespaceProperties).NamespaceId.	Do not implement.

$6.8.2.18\ MaxBlockSizeBytes$

The mapping for MaxBlockSizeBytes is summarized in Table 169.

Table 169: MaxBlockSizeBytes mapping

	Redfish/Swordfish	NVMe / NVMe-oF
Property	MaxBlockSizeBytes	NVM Spec Property / Field: Formatted LBA Size (FLBAS) retrieved in some Identify Namespace data structures for the specified NSID or the common namespace capabilities for the NVM Command Set (CNS ooh). Refer to the applicable NVMe I/O Command Set specification for

	Redfish/Swordfish	NVMe / NVMe-oF
		details. For NVMe I/O Command Sets that don't define this field, it is considered reserved NVM Spec: Section:Figure NVMe NVM Command Set Specification 1.0b: Section 4.1.5.1: Figure 97: Bytes 26 - Formatted LBA Size (FLBAS) and uses the Number LBA Formats (NBLAF) field defined in Section 4.1.5.1: Figure 97: Bytes 25 (Number of LBA Formats) NVM Express NVM Zoned Namespace Command Set Specification 1.1b: Section A.5: Figure 53 (Size and Capacity Fields): Bytes 26.
Туре	Int64	
Description	The size, in bytes, of the smallest addressable unit, or block.	The LBA data size & metadata size combination that the namespace has been formatted with.
LongDescription	This property shall contain size of the smallest addressable unit of the associated drive or device.	This field indicates the LBA data size & metadata size combination that the namespace has been formatted with.
Mandatory	Optional Recommended to not implement; however, if implemented this should have the same value as BlockSizeBytes.	Only Mandatory / applicable for the NVM Command Set and I/O Command Sets based on the NVM Command Set. Prohibited for all other I/O Command Sets.
Notes		Refer to the applicable NVMe I/O Command Set specification for details. For NVMe I/O Command Sets that don't define this field, it is considered reserved. Follow index in 247: Byte 26 (bits 3:0) to the LBA format structure to get the metadata size and LBA data size combination. These combined values are BlockSizeBytes. For NVM Express Command Sets

Redfish/Swordfish	NVMe / NVMe-oF
	that Support Blocks: Bits 6:5 indicate the most significant 2 bits of the Format Index of the supported LBA Format indicated in this data structure that was used to format the namespace. If the NLBAF field is less than or equal to 16, then the host should ignore these bits. Bit 4 indicates whether or not the metadata is transferred at the end of the data LBA, creating an extended data LBA. (note: Bit 4 is not applicable when there is no metadata). Bits 3:0 indicate the least significant 4 bits of the Format Index of the supported LBA Format indicated in this data structure that was used to format the namespace.

6.8.2.19 Name

The mapping for Name is summarized in Table 170.

Table 170: Name mapping

	Redfish/Swordfish	NVMe / NVMe-oF
Property	Name	N/A
Type	String	N/A
Description	The name of the resource or array member.	N/A
LongDescription	This object represents the name of this resource or array member. The resource values shall comply with the Redfish Specification-described requirements. This string value shall be of the 'Name' reserved word format.	N/A
Mandatory	Mandatory	
Notes	In Redfish, Name is a read-only	

Redfish/Swordfish	NVMe / NVMe-oF
field.	

6.8.2.20 NVMeNamespaceProperties.NamespaceId

The mapping for NVMeNamespaceProperties.NamespaceId is summarized in Table 171.

Table 171: NVMeNamespaceProperties.NamespaceId mapping

	Redfish/Swordfish	NVMe / NVMe-oF
Property	NVMeNamespaceProperties.NamespaceId	NVM Spec Property / Field: Identify / Namespace Identification Descriptor list (CNS 03h) / Namespace Identifier (NID) NVM Spec: Section:Figure NVMe 2.0: Section 5.17.2.3, Figure 277: Bytes 04: (NIDL + 3)
Type	String	Variable: See notes
Description	The NVMe Namespace Identifier for this namespace.	This field contains a value that is globally unique and assigned to the namespace when the namespace is created.
LongDescription	This property shall contain the NVMe Namespace Identifier for this namespace. This property shall be a hex value. Namespace identifiers are not durable and do not have meaning outside the scope of the NVMe subsystem. NSID oxo, oxffffffff, oxfffffffe are special purpose values.	This field contains a value that is globally unique and assigned to the namespace when the namespace is created. This field remains fixed throughout the life of the namespace and is preserved across namespace and controller operations (e.g., Controller Level Reset, namespace format, etc.). The type of the value is specified by the Namespace Identifier Type (NIDT) field, and the size is specified by the Namespace Identifier Length (NIDL) field.
Mandatory	Mandatory	Yes
Notes		The type and length of the descriptor are in the

Redfish/Swordfish	NVMe / NVMe-oF
	corresponding Identifiers.DurableNameFormat property

6.8.2.21 NVMeNamespaceProperties.IsBootCapable

The mapping for NVMeNamespaceProperties.IsBootCapable is summarized in Table 172.

Table 172: NVMeNamespaceProperties.IsBootCapable mapping

	Redfish/Swordfish	NVMe / NVMe-oF
Property	NVMeNamespaceProperties.IsBootCapable	NVM Spec Property / Field: Property Get Command / Controller Capabilities - CAP (Offset ooh) NVM Spec: Section:Figure NVMe 2.0: Section 3.1.3.1 (Controller Capabilities), Figure 36: Bits 45 - Boot Partition Support (BPS)
Type	Boolean	Single bit (bool)
Description	This property indicates whether or not the Volume contains a boot image and is capable of booting.	This bit indicates whether the controller supports Boot Partitions
LongDescription	This property shall indicate whether or not the Volume contains a boot image and is capable of booting. This property may be settable by an admin or client with visibility into the contents of the volume. This property should only be set to true when VolumeUsage is either not specified, or when VolumeUsage is set to Data or SystemData.	This bit indicates whether the controller supports Boot Partitions. If this bit is set to '1', the controller supports Boot Partitions. If this bit is cleared to '0', the controller does not support Boot Partitions
Mandatory	Optional	No
Notes		

${\bf 6.8.2.22\ NVMeName space Properties. Is Shareable}$

The mapping for ${\tt NVMeNamespaceProperties.IsShareable}$ is summarized in Table 173.

Table 173: NVMeNamespaceProperties.IsShareable mapping

	Redfish/Swordfish	NVMe / NVMe-oF
Property	NVMeNamespaceProperties.IsShareable	NVM Spec Property / Field: Identify command / I/O Command Set Independent Identify Namespace data structure (CNS 08h) / Namespace Multi-path I/O and Namespace Sharing Capabilities (NMIC) NVM Spec: Section:Figure NVMe 2.0: Section 5.17.2.8 (I/O Command Set Independent Identify Namespace Data Structure), Figure 280: Byte 01 - Namespace Multi-path I/O and Namespace Sharing Capabilities (NMIC)
Type	Boolean	Single bit (bool)
Description	Indicates the namespace is shareable.	Indicates if the namespace is a private namespace and is able to be attached to only one controller at a time or if the namespace may be attached to two or more controllers in the NVM subsystem concurrently (i.e., may be a shared namespace)
LongDescription	This property shall indicate whether the namespace is shareable.	If set to '1', then the namespace may be attached to two or more controllers in the NVM subsystem concurrently (i.e., may be a shared namespace). Bits 7:1 are reserved. Bit 0, if cleared to '0', indicates the namespace is a private namespace and is able to be attached to only one controller at a time.
Mandatory	Optional	No
Notes		

6.8.2.23 NVMeNamespaceProperties.NamespaceFeatures.SupportsThinProvisioning

The mapping for NVMeNamespaceProperties.NamespaceFeatures.SupportsThinProvisioning is summarized in Table 174.

Table 174: NVMeNamespaceProperties.NamespaceFeatures. SupportsThinProvisioning

	Redfish/Swordfish	NVMe / NVMe-oF
Property	NVMeNamespaceProperties.Names paceFeatures.SupportsThinProvisio ning	NVM Spec Property / Field: Namespace Features (NSFEAT) retrieved in some Identify Namespace data structures for the specified NSID or the common namespace capabilities for the NVM Command Set (CNS ooh). Refer to the applicable NVMe I/O Command Set specification for details. For NVMe I/O Command Sets that don't define this field, it is considered reserved NVM Spec: Section:Figure NVMe NVM Command Set Specification 1.0b: Section 4.1.5.1: Figure 97: Bytes 24 - Namespace Features (NSFEAT), Bit o (ThinP).
Type	Boolean	Single bit (bool)
Description	This property indicates whether or n ot the NVMe Namespace supports th in provisioning.	Indicates that the namespace supports thin provisioning
LongDescription	This property shall indicate whether or not the NVMe Namespace suppor ts thin provisioning. Specifically, the namespace capacity reported may be less than the namespace size.	if set to '1' indicates that the namespace supports thin provisioning. If cleared to '0' indicates that thin provisioning is not supported.
Mandatory	Mandatory	Yes
Notes		Only Mandatory / applicable for the NVM Command Set and I/O Command Sets based on the NVM Command Set. Prohibited for all other I/O Command Sets.

6.8.2.24 NVMeNamespaceProperties.NamespaceFeatures. SupportsDeallocatedOrUnwrittenLBError

The mapping for NVMeNamespaceProperties.NamespaceFeatures. SupportsDeallocatedOrUnwrittenLBError is summarized in Table 175.

 $\label{thm:partial} Table~175:~NVMeName space Properties. Name space Features. \\ Supports Deallocated Or Unwritten LBError$

	Redfish/Swordfish	NVMe / NVMe-oF
Property	NVMeNamespaceProperties.Names paceFeatures.SupportsDeallocatedO rUnwrittenLBError	NVM Spec Property / Field: Namespace Features (NSFEAT) retrieved in some Identify Namespace data structures for the specified NSID or the common namespace capabilities for the NVM Command Set (CNS ooh). Refer to the applicable NVMe I/O Command Set specification for details. For NVMe I/O Command Sets that don't define this field, it is considered reserved NVM Spec: Section:Figure NVMe NVM Command Set Specification 1.0b: Section 4.1.5.1: Figure 97: Bytes 24 - Namespace Features (NSFEAT), Bit 2 (DAE).
Туре	Boolean	Single bit (bool)
Description	This property indicates that the cont roller supports deallocated or unwrit ten logical block error for this names pace.	Indicates if the controller supports the Deallocated or Unwritten Logical Block error for this namespace.
LongDescription	This property shall indicate that the controller supports deallocated or u nwritten logical block error for this n amespace.	If set to '1' indicates that the controller supports the Deallocated or Unwritten Logical Block error for this namespace. If cleared to '0', then the controller does not support the Deallocated or Unwritten Logical Block error for this namespace.
Mandatory	Mandatory	Yes
Notes		Only Mandatory / applicable for the NVM Command Set and I/O

Redfish/Swordfish NVMe / NVMe-oF	
	Command Sets based on the NVM
	Command Set. Prohibited for all
	other I/O Command Sets.

$6.8. 2.25\ NV MeName space Properties. Name space Features. Supports NGUID Reuse$

The mapping for NVMeNamespaceProperties.NamespaceFeatures.SupportsNGUIDReuse is summarized in Table 176.

Table 176: NVMeNamespaceProperties.NamespaceFeatures.SupportsNGUIDReuse mapping

	Redfish/Swordfish	NVMe / NVMe-oF
Property	NVMeNamespaceProperties.Names paceFeatures.SupportsNGUIDReuse	NVM Spec Property / Field: Namespace Features (NSFEAT) retrieved in some Identify Namespace data structures for the specified NSID or the common namespace capabilities for the NVM Command Set (CNS ooh). Refer to the applicable NVMe I/O Command Set specification for details. For NVMe I/O Command Sets that don't define this field, it is considered reserved NVM Spec: Section:Figure NVMe NVM Command Set Specification 1.0b: Section 4.1.5.1: Figure 97: Bytes 24 - Namespace Features (NSFEAT), Bit 3 (UIDRESUSE). NVMe KV Command Set Specification 1.0b: Section 4.1.5.1: Figure 36: Bytes 24 - Namespace Feaetures (NSFEAT), Bit 3 (UIDRESUSE).
Type	Boolean	Single bit (bool)
Description	This property indicates that the nam espace supports the use of an NGUI D (namespace globally unique identi fier) value.	Indicates if the value in the NGUID field and the value in the EUI64 field for this namespace may be reused by the controller for a new namespace created after this namespace is

	Redfish/Swordfish	NVMe / NVMe-oF
		deleted.
LongDescription	This property shall indicate that the namespace supports the use of an N GUID (namespace globally unique id entifier) value.	If set to '1' indicates that the value in the NGUID field for this namespace, if non-zero, is never reused by the controller and that the value in the EUI64 field for this namespace, if non-zero, is never reused by the controller. If cleared to '0', then the NGUID value may be reused and the EUI64 value may be reused by the controller for a new namespace created after this namespace is deleted. This bit shall be cleared to '0' if both NGUID and EUI64 fields are cleared to Oh.
Mandatory	Mandatory	Yes
Notes		Only Mandatory / applicable for the NVM Command Set and I/O Command Sets based on the NVM Command Set, and the KV ommand Set. Prohibited for all other I/O Command Sets.

6.8.2.26 NVMeNamespaceProperties.NamespaceFeatures. SupportsAtomicTransactionSize

The mapping for NVMeNamespaceProperties.NamespaceFeatures. SupportsAtomicTransactionSize is summarized in Table 177.

 $Table\ 177:\ NVMeName space Properties. Name space Features.\ Supports Atomic Transaction Size$

	Redfish/Swordfish	NVMe / NVMe-oF
Property	NVMeNamespaceProperties.Names paceFeatures.SupportsAtomicTrans actionSize	NVM Spec Property / Field: Namespace Features (NSFEAT) retrieved in some Identify Namespace data structures for the specified NSID or the common namespace capabilities for the NVM Command Set (CNS ooh). Refer to the applicable NVMe I/O Command Set specification for

	Redfish/Swordfish	NVMe / NVMe-oF
		details. For NVMe I/O Command Sets that don't define this field, it is considered reserved NVM Spec: Section:Figure NVMe NVM Command Set Specification 1.0b: Section 4.1.5.1: Figure 97: Bytes 24 - Namespace Features (NSFEAT), Bit 4 (OPTPERF).
Type	Boolean	Single bit (bool)
Description	Indicates whether or not the NVM fi elds for Namespace preferred write g ranularity (NPWG), write alignment (NPWA), deallocate granularity (NP DG), deallocate alignment (NPDA) a nd optimimal write size (NOWS) are defined for this namespace and shou ld be used by the host for I/O optimi zation.	Indicates support for the fields NPWG, NPWA, NPDG, NPDA, and NOWS for this namespace; and optimal Write Size field in NVM Sets Attributes Entry
LongDescription	This property shall indicate whether or not the NVM fields for Namespac e preferred write granularity (NPW G), write alignment (NPWA), dealloc ate granularity (NPDG), deallocate a lignment (NPDA) and optimimal write size (NOWS) are defined for this namespace and should be used by the host for I/O optimization.	If set to '1' indicates that the fields NAWUN, NAWUPF, and NACWU are defined for this namespace and should be used by the host for this namespace instead of the AWUN, AWUPF, and ACWU fields in the Identify Controller data structure. If cleared to '0', then the controller does not support the fields NAWUN, NAWUPF, and NACWU for this namespace. In this case, the host should use the AWUN, AWUPF, and ACWU fields defined in the Identify Controller data structure.
Mandatory	Mandatory	Yes
Notes		Only Mandatory / applicable for the NVM Command Set and I/O Command Sets based on the NVM Command Set. Prohibited for all other I/O Command Sets.

6.8.2.27 NVMeNamespaceProperties.NamespaceFeatures. SupportsIOPerformanceHints

The mapping for NVMeNamespaceProperties.NamespaceFeatures. SupportsIOPerformanceHints is summarized in Table 178.

Table 178: NVMeNamespaceProperties.NamespaceFeatures. SupportsIOPerformanceHints

	Redfish/Swordfish	NVMe / NVMe-oF
Property	NVMeNamespaceProperties.Names paceFeatures.SupportsIOPerforman ceHints	NVM Spec Property / Field: Namespace Features (NSFEAT) retrieved in some Identify Namespace data structures for the specified NSID or the common namespace capabilities for the NVM Command Set (CNS ooh). Refer to the applicable NVMe I/O Command Set specification for details. For NVMe I/O Command Sets that don't define this field, it is considered reserved NVM Spec: Section:Figure NVMe NVM Command Set Specification 1.0b: Section 4.1.5.1: Figure 97: Bytes 24 - Namespace Features (NSFEAT), Bit 1 (NSABP).
Type	Boolean	Single bit (bool)
Description	Indicates that the Namepsace Atomi c Write Unit Normal (NAWUN), Na mespace Atomic Write Unit Power F ail (NAWUPF), and Namespace Atomic Compare and Write Unit (NAC WU) fields are defined for this name space and should be used by the host for this namespace instead of the controller-level properties AWUN, AW UPF, and ACWU.	indicates whether or not the fields NAWUN, NAWUPF, and NACWU are defined for this namespace and should be used by the host for this namespace instead of the AWUN, AWUPF, and ACWU fields in the Identify Controller data structure.
LongDescription	This property shall indicate that the Namepsace Atomic Write Unit Nor mal (NAWUN), Namespace Atomic Write Unit Power Fail (NAWUPF), a nd Namespace Atomic Compare and Write Unit (NACWU) fields are defi	If set to '1' indicates that the fields NAWUN, NAWUPF, and NACWU are defined for this namespace and should be used by the host for this namespace instead of the AWUN, AWUPF, and ACWU fields in the

	Redfish/Swordfish	NVMe / NVMe-oF
	ned for this namespace and should be used by the host for this namespace instead of the controller-level properties AWUN, AWUPF, and ACWU.	Identify Controller data structure. If cleared to 'o', then the controller does not support the fields NAWUN, NAWUPF, and NACWU for this namespace. In this case, the host should use the AWUN, AWUPF, and ACWU fields defined in the Identify Controller data structure
Mandatory	Mandatory	Yes
Notes		Only Mandatory / applicable for the NVM Command Set and I/O Command Sets based on the NVM Command Set. Prohibited for all other I/O Command Sets.

6.8.2.28 NVMeNamespaceProperties.LBAFormat.LBAFormatType

The mapping for NVMeNamespaceProperties.LBAFormat.LBAFormatType is summarized in Table 179.

Table 179: NVMeNamespaceProperties.LBAFormat.LBAFormatType mapping

	Redfish/Swordfish	NVMe / NVMe-oF
Property	NVMeNamespaceProperties.LBAFor mat.LBAFormatType	NVM Spec Property / Field: Retrieved in the Identify Namespace data structure for the specified NSID or the common namespace capabilities for the NVM Command Set (CNS ooh). Refer to the applicable NVMe I/O Command Set specification for details. For NVMe I/O Command Sets that don't define this field, it is considered reserved NVM Spec: Section:Figure NVMe NVM Command Set Specification 1.0b: Section 4.1.5.1: Figure 97 (Identify Namespace Data Structure, NVM Command Set, NVM Command Set Specific): Byte 26 - Formatted LBA Size (FLBAS).
Туре	String	2 bits

	Redfish/Swordfish	NVMe / NVMe-oF	
Description	indicates the LBA data size & metada ta size combination that the namespa ce has been formatted with.	Indicates the LBA data size & metadata size combination that the namespace has been formatted with.	
LongDescription	This field indicates the LBA data size & metadata size combination that the namespace has been formatted with.	This field indicates the LBA data size & metadata size combination that the namespace has been formatted with. Bits 7 is reserved. Bits 6:5 indicate the most significant 2 bits of the Format Index of the supported LBA Format indicated in this data structure that was used to format the namespace. If the NLBAF field is less than or equal to 16, then the host should ignore these bits. Bit 4 if set to '1' indicates that the metadata is transferred at the end of the data LBA, creating an extended data LBA. Bit 4 if cleared to '0' indicates that all of the metadata for a command is transferred as a separate contiguous buffer of data. Bit 4 is not applicable when there is no metadata. Bits 3:0 indicate the least significant 4 bits of the Format Index of the supported LBA Format indicated in this data structure that was used to format the namespace	
Mandatory	Mandatory	Yes	
Notes		Only Mandatory / applicable for the NVM Command Set and I/O Command Sets based on the NVM Command Set. Prohibited for all other I/O Command Sets.	

$6.8. {\tt 2.29}\ NV Me Name space Properties. LBA Format. Relative Performance$

The mapping for NVMeNamespaceProperties.LBAFormat.RelativePerformance is summarized in Table 180.

Table 180: 180: NVMeNamespaceProperties.LBAFormat.RelativePerformance mapping

Table 180	Table 180: NVMeNamespaceProperties.LBAFormat.RelativePerformance mapping		
	Redfish/Swordfish	NVMe /	
	210421021/ 0 11 02 421022	NVMe-oF	
Property	NVMeNamespaceProperties.LBAFormat.RelativePerformance	NVM Spec	
		Property /	
		Field: Retrieved	
		in the Identify	
		Namespace data	
		structure for the	
		specified NSID	
		or the common	
		namespace	
		capabilities for	
		the NVM	
		Command Set	
		(CNS ooh). This	
		property may be	
		found by	
		retrieving the	
		LBA Format	
		data structure	
		which starts at	
		the LBAFormat	
		offset for which	
		this Namespace	
		was formatted.	
		Refer to the	
		applicable	
		NVMe I/O	
		Command Set	
		specification for	
		details. For	
		NVMe I/O	
		Command Sets	
		that don't define	
		this field, it is	
		considered	
		reserved	
		NVM Spec:	
		Section:Figure	
		NVMe NVM	
		Command Set	
		Specification	
		1.0b: Section	

	Redfish/Swordfish	NVMe / NVMe-oF
		4.1.5.1: Figure 98 (LBA Format Data Structure, NVM Command Set Specific): Bits 24:25 - Relative Performance (RP).
Type	String	2 bits
Description	The relative performance of the LBA format indicated relative to other LBA formats supported by the controller.	The relative performance of the LBA format indicated relative to other LBA formats supported by the controller.
LongDescription	This field indicates the relative performance of the LBA format indicated relative to other LBA formats supported by the controller ("Best", "Better", "Good", "Degraded"). Depending on the size of the LBA and associated metadata, there may be performance implications. The performance analysis is based on better performance on a queue depth 32 with 4 KiB read workload.	This field indicates the relative performance of the LBA format indicated relative to other LBA formats supported by the controller (see value/definition table below). Depending on the size of the LBA and associated metadata, there may be performance implications. The performance analysis is based

	Redfish/Swordfish	NVMe / NVMe-oF
		on better performance on a queue depth 32 with 4 KiB read workload. Value Definition oob Best performance o1b Better performance 10b Good performance 11b Degraded performance
Mandatory	Mandatory	Yes
Notes		Only Mandatory / applicable for the NVM Command Set and I/O Command Sets based on the NVM Command Set. Prohibited for all other I/O Command Sets.

6.8.2.30 NVMeNamespaceProperties.LBAFormat.LBADataSizeBytes

The mapping for NVMeNamespaceProperties.LBAFormat.LBADataSizeBytes is summarized in Table 181.

Table 181: 181: NVMeNamespaceProperties.LBAFormat.LBADataSizeBytes mapping

	Redfish/Swordfish	NVMe / NVMe-oF
Property	NVMeNamespaceProperties.LBAFormat.LBADatasizeBytes	NVM Spec Property / Field: Retrieved in the Identify Namespace data

structure for the specified NSID or the common namespace capabilities for the NVM Command Set (CNS ooh). This
or the common namespace capabilities for the NVM Command Set (CNS ooh). This
namespace capabilities for the NVM Command Set (CNS ooh). This
capabilities for the NVM Command Set (CNS ooh). This
the NVM Command Set (CNS ooh). This
Command Set (CNS ooh). This
(CNS ooh). This
property may be
found by
retrieving the
LBA Format
data structure
which starts at
the LBAFormat
offset for which
this Namespace
was formatted.
Refer to the
applicable
NVMe I/O
Command Set
specification for
details. For
NVMe I/O
Command Sets
that don't define
this field, it is considered
reserved
NVM Spec:
Section: Figure
NVMe NVM
Command Set
Specification
1.0b: Section
4.1.5.1: Figure
98 (LBA Format
Data Structure,
NVM Command
Set Specific):
Bits 16:23 - LBA

	Redfish/Swordfish	NVMe / NVMe-oF
		Data Size (LBADS).
Type	8 bits	8 bits
Description	The LBA data size supported.	The LBA data size supported, reported in terms of a power of two (2^n).
LongDescription	This field indicates the LBA data size supported.	This field indicates the LBA data size supported. The value is reported in terms of a power of two (2^n). A value smaller than 9 (i.e., 512 bytes) is not supported. If the value reported is oh, then the LBA format is not supported / used or is not currently available.
Mandatory	Mandatory	Yes
Notes		Only Mandatory / applicable for the NVM Command Set and I/O Command Sets based on the NVM Command Set. Prohibited for all other I/O Command Sets.

$6.8. {\bf 2.31\ NVMeNames pace Properties. LBAF or mat. LBAM et a Data Size Bytes$

The mapping for NVMeNamespaceProperties.LBAFormat.LBAMetaDataSizeBytes is summarized in Table 182.

Table 182: 182: NVMeNamespaceProperties.LBAFormat.LBAMetaDataSizeBytes mapping

	Redfish/Swordfish	NVMe / NVMe-oF
Property	NVMeNamespaceProperties.LBAFormat.LBAMetaDatasizeBytes	NVM Spec
Transfer and	The state of the s	Property /
		Field: Retrieved
		in the Identify
		Namespace data
		structure for the
		specified NSID
		or the common
		namespace
		capabilities for
		the NVM
		Command Set
		(CNS ooh). This
		property may be
		found by
		retrieving the
		LBA Format
		data structure
		which starts at
		the LBAFormat
		offset for which
		this Namespace
		was formatted.
		Refer to the
		applicable
		NVMe I/O
		Command Set
		specification for
		details. For
		NVMe I/O
		Command Sets
		that don't define
		this field, it is
		considered
		reserved

	Redfish/Swordfish	NVMe / NVMe-oF
		NVM Spec: Section: Figure NVMe NVM Command Set Specification 1.0b: Section 4.1.5.1: Figure 98 (LBA Format Data Structure, NVM Command Set Specific): Bits 00:15 - MetaData Size (MS).
Type	16 bits	16 bits
Description	The LBA metadata size supported.	The number of metadata bytes provided per LBA based on the LBA Data Size indicated
LongDescription	This field indicates the LBA metadata size supported.	This field indicates the number of metadata bytes provided per LBA based on the LBA Data Size indicated. If there is no metadata supported, then this field shall be cleared to oh. If metadata is supported, then the namespace may support the metadata being transferred as part of an

	Redfish/Swordfish	NVMe / NVMe-oF
		extended data LBA or as part of a separate contiguous buffer. If end-to-end data protection is enabled, then the first eight bytes or last eight bytes of the metadata is the protection information (refer to the DPS field in the Identify Namespace data structure).
Mandatory	Mandatory	Yes
Notes		Only Mandatory / applicable for the NVM Command Set and I/O Command Sets based on the NVM Command Set. Prohibited for all other I/O Command Sets.

$6.8. {\bf 2.32}\ NV MeName space Properties. Metadata Transferred At End Of Data LBA$

The mapping for NVMeNamespaceProperties.MetadataTransferredAtEndOfDataLBA is summarized in Table 183.

Table 183: NVMeNamespaceProperties.MetadataTransferredAtEndOfDataLBA mapping

Table 10	83: NVMeNamespaceProperties.MetadataTransferredAtEndOfDataLBA r	
	Redfish/Swordfish	NVMe / NVMe-oF
Property	NVMeNamespaceProperties.MetadataTransferredAtEndOfDataLBA	NVM Spec
		Property /
		Field: Metadata
		Capabilities
		(MC) retrieved
		in some Identify
		Namespace data
		structures for
		the specified
		NSID or the
		common
		namespace
		capabilities for
		the NVM
		Command Set
		(CNS ooh).
		Refer to the
		applicable
		NVMe I/O
		Command Set
		specification for
		details. For
		NVMe I/O
		Command Sets
		that don't define
		this field, it is
		considered
		reserved
		NVM Spec:
		Section:Figure
		NVMe NVM
		Command Set
		Specification
		1.0b: Section
		4.1.5.1: Figure
		97: Bytes 27 -
		Metadata
		Capabilities
		(MC).
Туре	Boolean	2 Bits

	Redfish/Swordfish	NVMe / NVMe-oF
Description	This property indicates whether or not the metadata is transferred at the end of the LBA creating an extended data LBA.	This property indicates whether or not the metadata is transferred at the end of the data LBA.
LongDescription	This property shall indicate whether or not the metadata is transferred at the end of the LBA creating an extended data LBA.	Bit 1 if set to '1' indicates the namespace supports the metadata being transferred as part of a separate buffer that is specified in the Metadata Pointer. Bit 1 if cleared to '0' indicates that the namespace does not support the metadata being transferred as part of a separate buffer. Bit 0 if set to '1' indicates that the namespace supports the metadata being transferred as part of an extended data LBA. Bit 0 if cleared to '0' indicates that the namespace supports the metadata being transferred as part of an extended data LBA. Bit 0 if cleared to '0' indicates that the namespace does not support the metadata being

	Redfish/Swordfish	NVMe / NVMe-oF
		transferred as part of an extended data LBA.
Mandatory	Mandatory	Yes
Notes		Only Mandatory / applicable for the NVM Command Set and I/O Command Sets based on the NVM Command Set. Prohibited for all other I/O Command Sets.

6.8.2.33 NVMeNamespaceProperties.NVMeVersion

The mapping for NVMeNamespaceProperties.NVMeVersion is summarized in Table 184.

Table 184: NVMeNamespaceProperties.NVMeVersion mapping

	Redfish/Swordfish	NVMe / NVMe-oF
Property	NVMeNamespaceProperties.NVMeVersion	NVM Spec Property / Field: Property Get Command / Version (VS) - Offset 8h NVM Spec: Section:Figure NVMe Base Specification 2.0: Section 3.1.3.2
Type	String	Int64
Description	The version of the NVMe Base Specification supported.	This property indicates the major, minor, and tertiary version of the NVM Express base specification that the controller implementation supports
LongDescription		This property indicates the major, minor, and tertiary

	Redfish/Swordfish	NVMe / NVMe-oF
		version of the NVM Express base specification that the controller implementation supports. Valid versions of the specification are: 1.0, 1.1, 1.2, 1.2.1, 1.3, 1.4, and 2.0.
Mandatory	Mandatory	Yes
Notes		

6.8.2.34 OptimumIOSizeBytes

The mapping for OptimumIOSizeBytes is summarized in Table 185.

Table 185: OptimumIOSizeBytes mapping

	Redfish/Swordfish	NVMe / NVMe-oF
Property	OptimumIOSizeBytes	NVM Spec Property / Field: Namespace Optimal Write Size (NOWS) retrieved in some Identify Namespace data structures for the specified NSID or the common namespace capabilities for the NVM Command Set (CNS ooh). Refer to the applicable NVMe I/O Command Set specification for details. For NVMe I/O Command Sets that don't define this field, it is considered reserved NVM Spec: Section:Figure NVMe NVM Command Set Specification 1.0b: Section 4.1.5.1: Figure 97: Bytes 72 - 73 - Namespace Optimal Write Size (NOWS)
Туре	Int64	2 Bytes
Description	The size in bytes of this Volume's optimum IO size.	This field indicates the size in logical blocks for optimal write performance for this namespace.
LongDescription	This property shall contain the optimum IO size to use when performing IO on this volume. For logical disks, this is the stripe size.	This field indicates the size in logical blocks for optimal write performance for this namespace. This is a o's based value. If the

	Redfish/Swordfish	NVMe / NVMe-oF
	For physical disks, this describes the physical sector size.	OPTPERF bit is cleared to 'o', then this field is reserved. The size indicated should be less than or equal to Maximum Data Transfer Size (MDTS) that is specified in units of minimum memory page size. The value of this field may change if the namespace is reformatted. The value of this field should be a multiple of Namespace Preferred Write Granularity (NPWG).
Mandatory	Optional Recommended for implementations with Endurance Groups and NVM Sets.	Optional
Notes		Only Mandatory / applicable for the NVM Command Set and I/O Command Sets based on the NVM Command Set. Prohibited for all other I/O Command Sets. Convert from blocks to bytes. If the namespace is associated with an NVM set, NOWS defined for this namespace shall be set to the Optimal Write Size field setting defined in NVM Set Attributes Entry (refer to the Namespace Identification Descriptor in the NVMe Base Specification) for the NVM Set with which this namespace is associated. If NOWS is not supported, the Optimal Write Size field in NVM Sets Attributes Entry (refer to the Namespace Identification Descriptor in the NVMe Base Specification) for the NVMe Base Specification) for the NVMe Base Specification) for the NVMe Set with which this namespace is associated should be used by the host for I/O optimization. Refer to the NVMe NVM Command Set Specification, section 5.8.2 for how

Redfish/Swordfish	NVMe / NVMe-oF
	this field is utilized to improve
	performance and endurance

6.8.2.35 ProvisioningPolicy

The mapping for ProvisioningPolicy is summarized in Table 186.

Table 186: OptimumIOSizeBytes mapping

	Redfish/Swordfish	NVMe / NVMe-oF
Property	ProvisioningPolicy	NVM Spec Property / Field: Namespace Features (NSFEAT) retrieved in some Identify Namespace data structures for the specified NSID or the common namespace capabilities for the NVM Command Set (CNS ooh). Refer to the applicable NVMe I/O Command Set specification for details. For NVMe I/O Command Sets that don't define this field, it is considered reserved NVM Spec: Section:Figure NVMe NVM Command Set Specification 1.0b: Section 4.1.5.1: Figure 97: Bytes 24 - Namespace Features (NSFEAT), Bit 0 (ThinP).
Туре	enum (DataStorageLoSCapabilities.ProvisioningPolicy)	Single Bit (BOOL)
Description	This property specifies the volume's storage allocation, or provisioning policy.	Indicates that the namespace supports thin provisioning

	Redfish/Swordfish	NVMe / NVMe-oF
LongDescription	This property shall specify the volume's supported storage allocation policy.	if set to '1' indicates that the namespace supports thin provisioning. If cleared to '0' indicates that thin provisioning is not supported
Mandatory	Optional Recommended for implementations that support thin provisioning.	Mandatory
Notes	possible values: Fixed / Thin	Only Mandatory / applicable for the NVM Command Set and I/O Command Sets based on the NVM Command Set. Prohibited for all other I/O Command Sets.

6.8.2.36 Status.State

The mapping for Status.state is summarized in Table 187.

Table 187: Status. State mapping

	Redfish/Swordfish	NVMe / NVMe-oF
Property	Status.State	NVM Spec Property / Field: Identify Command / I/O Command Set Independent Identify Namespace data structure (CNS 08h) / Namespace Status(NSTAT) NVM Spec: Section:Figure NVMe 2.0: Section 5.17.2.8: Figure 280 - Byte14: Namespace Status (NSTAT): - Bit 0: Namespace Ready (NRDY)
Type	Resource.State (enum)	Boolean
Description	The known state of the resource, such as, enabled.	Indicates if the Namespace is 'ready'
LongDescription	This property shall indicate whether and why this component is available. Enabled indicates the resource is available. Disabled indicates the	This field indicates the status of the namespace with the specified NSID. A value of '1' indicates that the namespace is ready. A value of '0'

	Redfish/Swordfish	NVMe / NVMe-oF
	resource has been intentionally made unavailable but can be enabled. Offline indicates the resource is unavailable intentionally and requires action to make it available. InTest indicates that the component is undergoing testing. Starting indicates that the resource is becoming available. Absent indicates the resource is physically unavailable.	indicates that the namespace is not ready.
Mandatory	Mandatory	Yes
Notes	Possible values: Enabled / Disabled / StandbyOffline / StandbySare / InTest / Starting / Absent / UnavailableOffline / Deferring / Quiesced / Updating / Qualified	Namespace Ready (NRDY value = 1) maps to 'Enabled'. Namespace Not Ready (NRDY value = 0) maps to 'Disabled'.

6.8.2.37 Status.Health

The mapping for Status. Health is summarized in Table 188.

Table 188: Status. Health mapping

	Redfish/Swordfish	NVMe / NVMe-oF
Property	Status.Health	Property Get / Controller Status (Offset 18h) / Controller Fatal Status (CSTS.CFS) - Bit 01 NVM Spec: Section:Figure NVMe 2.0: 3.1.3.6: Figure 47
Type	Resource.Health	Bit
Description	The health state of this resource in the absence of its dependent resources.	Indicates if the controller is able to communicate with host software via completion queue entries in the Admin Completion Queue or I/O Completion Queues.
LongDescription	This property shall represent the health state of the resource without considering its dependent resources. The values shall conform to those defined in the Redfish Specification.	If the controller has a serious error condition and is unable to communicate with host software via completion queue entries in the Admin Completion Queue or I/O

	Redfish/Swordfish	NVMe / NVMe-oF
		Completion Queues, then the controller may set the Controller Fatal Status (CSTS.CFS) bit to '1' (refer to section 3.1.6). This indicates to host software that a serious error condition has occurred. When this condition occurs, host software should attempt to reset and then re-initialize the controller. The Controller Fatal Status condition is not indicated with an interrupt. If host software experiences timeout conditions and/or repeated errors, then host software should consult the Controller Fatal Status (CSTS.CFS) bit to determine if a more serious error has occurred.
Mandatory	Mandatory	Yes
Notes	Possible Values: OK / Warning / Critical	Reference Figure 222 (NVM Subsystem Hardware Error Event Codes) bit 09h of the NVMe Base Specification.

6.8.2.38 Status.HealthRollup

The mapping for Status. HealthRollup is summarized in Table 189.

Table 189: Status. Health Rollup mapping

	Redfish/Swordfish	NVMe / NVMe-oF
Property	Status.HealthRollup	N/A
Type	Resource.Health	N/A
Description	The overall health state from the view of this resource.	N/A
LongDescription	This property shall represent the health state of the resource and its dependent resources. The values shall conform to those defined in the Redfish Specification.	N/A
Mandatory	Optional	

	Redfish/Swordfish	NVMe / NVMe-oF
Notes	Do not use for Namespace. There are	Do not implement.
	no dependent resources.	

6.8.2.39 StorageGroups

The mapping for StorageGroups is summarized in Table 190.

Table 190: StorageGroups mapping

	Redfish/Swordfish	NVMe / NVMe-oF
Property	StorageGroups	N/A
Туре	StorageGroupCollection.StorageGroupCollection	N/A
Description	An array of references to Storage Groups that includes this volume.	N/A
LongDescription	The value of this property shall contain references to all storage groups that include this volume.	N/A
Mandatory	Do Not Implement	
Notes		

6.8.2.40 WriteCachePolicy

The mapping for WriteCachePolicy is summarized in Table 191.

Table 191: WriteCachePolicy mapping

	Redfish/Swordfish	NVMe / NVMe-oF
Property	WriteCachePolicy	N/A
Туре	Storage Group Collection. Storage Group Collection	N/A
Description	Indicates the write cache policy setting for the Volume	N/A
LongDescription	This property shall contain a boolean indicator of the write cache policy for the Volume.	N/A
Mandatory	Recommended	
Notes	Possible Values: WriteThrough, ProtectedWriteBack, UnprotectedWriteBack, Off. Set to "Off" when write cache disabled; set to other values when enabled.	

6.9 Endurance Group

The Redfish/Swordfish Storage Pool schema is used to represent an NVM Endurance Group.

6.9.1 Mockup

The following mockup shows a sample representation of the Storage Pool schema used to represent an NVM Endurance Group.

```
{ {
    "@odata.type": "#StoragePool.v1 7 1.StoragePool",
    "Id": "1",
    "Name": "Endurance Group 1",
    "Description": "Single Endurance Group",
    "NVMeProperties": {
        "NVMePoolType": "EnduranceGroup"
    "NVMeEnduranceGroupProperties": {
        "EndGrpLifetime": {
            "PercentUsed": 0,
            "EnduranceEstimate": 0,
            "DataUnitsRead": 0,
            "DataUnitsWritten": 0,
            "MediaUnitsWritten": 0,
            "HostReadCommandCount": 0,
            "HostWriteCommandCount": 0,
            "MediaAndDataIntegrityErrorCount": 0,
            "ErrorInformationLogEntryCount": 0
    },
    "Capacity": {
        "Data": {
            "AllocatedBytes": 10995116277760,
            "ConsumedBytes": 10995116277760
    },
    "CapacitySources": [
          "@odata.type": "#Capacity.v1 2 0.CapacitySource",
          "Name": "Source1",
          "Id": "Source1",
          "ProvidedCapacity": {
              "Data": {
                  "ConsumedBytes": 10995116277760,
                  "AllocatedBytes": 10995116277760
```

6.9.2 Property Mapping

6.9.2.1 Allocated Pools

The mapping for AllocatedPools is summarized in Table 192.

Table 192: AllocatedPools mapping

	Redfish/Swordfish	NVMe / NVMe-oF
Property	AllocatedPools	NVM Spec: Property / Field: NVMe 2.0: Identify Command / NVM Set List (CNS 04h) NVM Spec: Section:Figure NVMe 2.0: 5.17.2.4: Figure 278
Туре	Storage Pool Collection. Storage Pool Collection	NVM Set List
Description	A reference to the collection of storage pools allocated from this storage pool.	A list of NVM sets
LongDescription	The value of this property shall contain a reference to the collection of storage pools allocated from this storage pool.	The data structure is an ordered list of up to 31 NVM Set Attribute Entry data structures, sorted by NVM Set Identifier, starting with the first NVM Set Identifier supported by the NVM subsystem that is equal to or

	Redfish/Swordfish	NVMe / NVMe-oF
		greater than the NVM Set Identifier indicated in CDW11.NVMSETID and are accessible by the controller processing the command
Mandatory	Mandatory	I/O Controller: Optional Admin Controller: Optional Discovery Controller: Prohibited
Notes	Contains a pointer to the NVM Set allocated from this Endurance Group.	

6.9.2.2 Capacity.Data.AllocatedBytes

The mapping for Capacity. Data. Allocated Bytes is summarized in Table 193.

Table 193: Capacity. Data. Allocated Bytes mapping

	Redfish/Swordfish	NVMe / NVMe-oF
Property	Capacity.Data.AllocatedBytes	NVM Spec: Property / Field: NVMe 2.0: Endurance Group Information Log (Log Identifier 09h) Total Endurance Group Capacity (TEGCAP) NVM Spec: Section:Figure NVMe 2.0: 5.116.1.10: Figure 218 Get Log Page – Endurance Group Information Log (Log Identifier 09h): Total Endurance Group Capacity (TEGCAP) (bytes 175:160)
Туре	Int64	16-Bytes
Description	The number of bytes currently allocated by the storage system in this data store for this data type.	This field indicates the total NVM capacity in this Endurance Group. The value is in bytes.
LongDescription	The value shall be the number of bytes currently allocated by the storage system in this data store for this data type.	This field indicates the total NVM capacity in this Endurance Group. The value is in bytes. If this field is cleared to 0h, the NVM subsystem does not report the total NVM capacity in this Endurance Group.
Mandatory	Optional Mandatory for NVMe	I/O Controller: Optional Admin

	Redfish/Swordfish	NVMe / NVMe-oF
	Drives.	Controller: Optional Discovery Controller: Prohibited
Notes		

6.9.2.3 Capacity.Data.ConsumedBytes

The mapping for Capacity. Data. Consumed Bytes is summarized in Table 194.

Table 194: Capacity.Data.ConsumedBytes mapping

	Redfish/Swordfish	NVMe / NVMe-oF
Property	Capacity.Data.ConsumedBytes	NVM Spec: Property / Field: NVMe 2.0: Endurance Group Information Log (Log Identifier 09h) Total Endurance Group Capacity (TEGCAP) - Unallocated Endurance Group Capacity (UEGCAP) NVM Spec: Section:Figure NVMe 2.0: 5.116.1.10: Figure 218 Get Log Page - Endurance Group Information Log (Log Identifier 09h) Subtract Unallocated Endurance Group Capacity (UEGCAP) (bytes 191:176) from Total Endurance Group Capacity (TEGCAP) (bytes 175:160)
Type	Int64	16-Bytes
Description	The number of bytes consumed in this data store for this data type.	Total Endurance Group Capacity (TEGCAP) - Unallocated Endurance Group Capacity (UEGCAP)
LongDescription	The value shall be the number of logical bytes currently consumed in this data store for this data type.	Total Endurance Group Capacity (TEGCAP) - Unallocated Endurance Group Capacity (UEGCAP)
Mandatory	Optional Mandatory for NVMe Drives.	I/O Controller: Optional Admin Controller: Optional Discovery Controller: Prohibited
Notes		Total Endurance Group Capacity (TEGCAP): This field indicates the total NVM capacity in this Endurance Group. The value is in bytes. If this field is cleared to oh,

Redfish/Swordfish	NVMe / NVMe-oF
Redfish/Swordfish	the NVM subsystem does not report the total NVM capacity in this Endurance Group. Unallocated Endurance Group Capacity (UEGCAP): This field indicates the unallocated NVM capacity in this Endurance Group. The value is in bytes. If this field is cleared to oh, the NVM subsystem does not report
	the unallocated NVM capacity in this Endurance Group.

6.9.2.4 CapacitySources

The mapping for CapacitySources is summarized in Table 195.

Table 195: CapacitySources mapping

	Redfish/Swordfish	NVMe / NVMe-oF
Property	CapacitySources	See notes
Type	Collection(Capacity.CapacitySource)	See Notes
Description	An array of space allocations to this volume.	A list of NVM Endurance Groups accessible by the controller and the Endurance Group Information Log for each Endurance Group.
LongDescription	Fully or partially consumed storage from a source resource. Each entry provides capacity allocation information from a named source resource.	See notes.
Mandatory	Required for NVMe Drives.	Optional
Notes	Contains the information about the providing capacity (e.g, NVMSet) for this endurance group. Each entry in the collection is mapped such that the CapacitySource instance contains the overall capacity (in bytes) and the types and pointers to the underlying capacity sources.	For each entry in the CapacitySource collection, map the information from the NVMe specification: NVM Spec: Property / Field: NVMe 2.0: Identify Command / NVM Endurance Group List (CNS 19h) and NVMe 2.0: Endurance Group Information log (Log ID 09h) NVM Spec: Section:Figure NVMe 2.0: 5.17.2.18: Figure 288 and

Redfish/Swordfish	NVMe / NVMe-oF
	NVMe 2.0: 5.16.1.10: Figure 217.
	Identify command to access the
	Endurance Group List data structure
	(refer to section 5.17.2.18) to
	determine the Endurance Groups
	that are accessible by the controller.
	To determine the capacity
	information for each Endurance
	Group, the host uses the Get Log
	Page command to access the
	Endurance Group Information log
	page (refer to section 5.16.1.10).

$6.9.2.5\ Capacity Sources@odata.count$

The mapping for CapacitySources@odata.count is summarized in Table 196.

Table 196: CapacitySources@odata.count mapping

	Redfish/Swordfish	NVMe / NVMe-oF
Property	CapacitySources@odata.count	NVM Spec: Property / Field: NVMe 2.0: Identify Command / NVM Endurance Group List (CNS 19h) NVM Spec: Section:Figure NVMe 2.0: 5.17.2.4: Figure 278. Bytes 00 (Number of Identifiers) in the NVM Endurance Group List
Type	(odata property)int64	Int64
Description	Count of the number of items in the CapacitySources array.	Number of Identifiers in the NVM Endurance Group List
LongDescription		This field contains the number of Endurance Group Identifiers in the list. There may be up to 2,047 identifiers in the list. If this field is cleared to Oh, then no Endurance Group Identifiers are in the list.
Mandatory	Mandatory	Optional
Notes		

6.9.2.6 Description

The mapping for Description is summarized in Table 197.

Table 197: Description mapping

	Redfish/Swordfish	NVMe / NVMe-oF
Property	Description	N/A
Type	String	N/A
Description	The description of this resource.	N/A
LongDescription	This object represents the description of this resource. The resource values shall comply with the Redfish Specification-described requirements.	N/A
Mandatory	Optional	
Notes	In Redfish, Description is a read- only field.	

$6.9.2.7\ Links. Owning Storage Resource$

The mapping for Links.OwningStorageResource is summarized in Table 198.

Table 198: Links.OwningStorageResource mapping

	Redfish/Swordfish	NVMe / NVMe-oF
Property	Links.OwningStorageResource	N/A
Type	Storage.Storage	N/A
Description	A pointer to the Storage resource that owns or contains this StoragePool.	N/A
LongDescription	This shall be a pointer to the Storage resource that owns or contains this StoragePool.	N/A
Mandatory	Mandatory	
Notes	Contains a pointer to the NVM Subsystem that contains this Endurance Group.	A pointer to the owning subsystem - this is a Swordfish construct which points back to the subsystem

6.9.2.8 Name

The mapping for Name is summarized in Table 199.

Table 199: Name mapping

	Redfish/Swordfish	NVMe / NVMe-oF
Property	Name	NVM Spec: Property / Field: NVMe 2.0: Identify Command / CNS value of 19h (Endurance Group List) NVM Spec: Section: Figure NVMe 2.0: 5.17.2.18 Identify Controller data structure / CNS value of 19h to retrieve the Endurance Group List: Figure 288. This list will contain a Number of Endurance Group Identifiers equal to the Number of Identifiers (N) field in Bytes 01:00.
Type	String	2-Bytes
Description	The name of the resource or array member.	The list contains Endurance Group Identifiers of Endurance Groups that are accessible by the controller processing the command.
LongDescription	This object represents the name of this resource or array member. The resource values shall comply with the Redfish Specification-described requirements. This string value shall be of the 'Name' reserved word format.	The Endurance Group List is a list of up to 2,047 Endurance Group Identifiers in increasing order that are accessible by the controller processing the command.
Mandatory	Mandatory	Optional (Mandatory for controllers that support Variable Capacity Management)
Notes	In Redfish, Name is a read-only field.	The Endurance Group Identifier is specified in the Log Specific Identifier field in Command Dword 11 of the Get Log Page command. Map the Endurance Group ID field to a string with the format: "OXABCD"

6.9.2.9 NVMeProperties.NVMePoolType

The mapping for NVMeProperties.NVMePoolType is summarized in Table 200.

Table 200: NVMeProperties.NVMePoolType

	Redfish/Swordfish	NVMe / NVMe-oF
Property	StoragePool.NVMePoolType	N/A
Type	Enum	N/A
Description	Indicates whether the StoragePool is used as an EnduranceGroup or an NVMSet.	N/A
LongDescription	This property shall indicate whether the StoragePool is used as an EnduranceGroup or an NVMSet.	N/A
Mandatory	Mandatory	
Notes	Set as "EnduranceGroup"	

$6.9. 2. 10\ NV Me Endurance Group Properties. Predicted Media Life Left Percent$

The mapping for NVMeEnduranceGroupProperties.PredictedMediaLifeLeftPercent is summarized in Table 201.

Table 201: NVMeEnduranceGroupProperties.PredictedMediaLifeLeftPercent mapping

	Redfish/Swordfish	NVMe / NVMe-oF
Property	NVMeEnduranceGroupProperties.PredictedMediaLifeLeftPercent	NVM Spec: Property / Field: NVMe 2.0: Endurance Group Information Log (Log Identifier 09h) Inverse of the "Percentage Used" field (Byte
		05) NVM Spec: Section:Figure NVMe 2.0: 5.16.1.10: Figure 217

	Redfish/Swordfish	NVMe / NVMe-oF
Type	Decimal %	Decimal %
Description	The percentage of reads and writes that are predicted to be available for the media.	The Inverse of the "Percentage Used" field which contains a vendor specific estimate of the percentage of life used for the Endurance Group based on the actual usage and the manufacturer's prediction of NVM life.
LongDescription	This property shall contain an indicator of the percentage of life remaining in the drive's media.	The Inverse of the "Percentage Used" field which contains a vendor specific estimate of the percentage of life used for the Endurance Group based on the actual usage and the manufacturer's prediction of NVM life. A value of 100 indicates that the estimated endurance of the NVM in the Endurance Group has been consumed, but may not indicate an NVM failure.

	Redfish/Swordfish	NVMe / NVMe-oF
Mandatory	Mandatory	I/O Controller: Optional Admin Controller: Optional Discovery Controller: Prohibited
Notes		The value is allowed to exceed 100. Percentages greater than 254 shall be represented as 255. This value shall be updated once per power-on hour when the controller is not in a sleep state.

$6.9.2.11\ NV Me Endurance Group Properties. End Grp Lifetime. Percent Used$

The mapping for NVMeEnduranceGroupProperties.EndGrpLifetime.PercentUsed is summarized in Table 202.

Table 202: NVMeEnduranceGroupProperties.EndGrpLifetime.PercentUsed mapping

	Redfish/Swordfish	NVMe / NVMe- oF
Property	NVMeEnduranceGroupProperties.EndGrpLifetime.PercentUsed	NVM Spec: Property / Field: NVMe 2.0: Endurance Group Information Log (Log Identifier 09h) "Percentage Used" field (Byte 05) NVM Spec: Section:Figure

	Redfish/Swordfish	NVMe / NVMe- oF
		NVMe 2.0: 5.16.1.10: Figure 217
Туре	Int64	Decimal % from 00% - 255%
Description	A vendor-specific estimate of the percent life used for the endurance group based on the actual usage and the manufacturer prediction of NVM life.	Contains a vendor specific estimate of the percentage of life used for the Endurance Group based on the actual usage and the manufacturer's prediction of NVM life.
LongDescription	This property shall contain A vendor-specific estimate of the percent life used for the endurance group based on the actual usage and the manufacturer prediction of NVM life. A value of 100 indicates that the estimated endurance of the NVM in the Endurance Group has been consumed, but may not indicate an NVM failure. According to the NVMe and JEDEC specs, the value is allowed to exceed 100. Percentages greater than 254 shall be represented as 255.	Contains a vendor specific estimate of the percentage of life used for the Endurance Group based on the actual usage and the manufacturer's prediction of NVM life. A value of 100 indicates that the estimated endurance of the NVM in the Endurance Group has been consumed, but may not indicate an NVM failure. The value is allowed to exceed 100. Percentages greater than 254 shall be

	Redfish/Swordfish	NVMe / NVMe- oF
		represented as 255. This value shall be updated once per power- on hour when the controller is not in a sleep state.
Mandatory	Mandatory	I/O Controller: Optional Admin Controller: Optional Discovery Controller: Prohibited
Notes		The value is allowed to exceed 100. Percentages greater than 254 shall be represented as 255. This value shall be updated once per poweron hour when the controller is not in a sleep state. This value shall be scaled to a value between 0% - 100% Calculate resulting value as 100 - value reported (PercentageUsed).

$6.9. \\ 2.12~NVMe Endurance Group Properties. End Grp Lifetime. Endurance Estimate$

The mapping for NVMeEnduranceGroupProperties. EndGrpLifetime. EnduranceEstimate is summarized in Table 203.

Table 203: NVMeEnduranceGroupProperties.EndGrpLifetime.EnduranceEstimate mapping

Table 203: NVMeEnduranceGroupProperties.EndGrpLifetime.EnduranceEstimate mapping		
	Redfish/Swordfish	NVMe / NVMe- oF
Property	NVMeEnduranceGroupProperties.EndGrpLifetime.EnduranceEstimate	NVM Spec: Property / Field: NVMe 2.0: Endurance Group Information Log (Log Identifier 09h) "Endurance Estimate" field (Bytes 32-47) NVM Spec: Section:Figure NVMe 2.0: 5.16.1.10: Figure
Туре	Int64	16-Bytes
Description	This property contains an estimate of the total number of data bytes that may be written to the Endurance Group over the lifetime of the Endurance Group assuming a write amplication of 1.	This field is an estimate of the total number of data bytes that may be written to the Endurance Group over the lifetime of the Endurance Group.
LongDescription	This property shall contain an estimate of the total number of data bytes that may be written to the Endurance Group over the lifetime of the Endurance Group assuming a write amplication of 1. The value is reported in billions, where a value of 1 corresponds to 1 billion bytes written, and is rounded up. A value of zero indicates endurance estimates are unsupported.	This field is an estimate of the total number of data bytes that may be written to the Endurance Group over the lifetime of the Endurance Group assuming a write amplification of 1 (i.e., no increase in the number of write operations performed by the

	Redfish/Swordfish	NVMe / NVMe- oF
		device beyond the number of write operations requested by a host).
Mandatory	Mandatory	I/O Controller: Optional Admin Controller: Optional Discovery Controller: Prohibited
Notes		This value is reported in billions (i.e., a value of 1 corresponds to 1,000,000,000 bytes written) and is rounded up (e.g., one indicates the number of bytes written is from 1 to 1,000,000,000, three indicates the number of bytes written is from 2,000,000,001 to 3,000,000,001 to 3,000,000,000). A value of oh indicates that the controller does not report an Endurance Estimate. This value shall be scaled to a value between 0% -

Redfish/Swordfish	NVMe / NVMe- oF
	100% Calculate resulting value as 100 - value reported (PercentageUsed).

$6.9.2.13\ NV Me Endurance Group Properties. End Grp Lifetime. Data Units Read$

The mapping for NVMeEnduranceGroupProperties.EndGrpLifetime.DataUnitsRead is summarized in Table 204.

Table 204: NVMeEnduranceGroupProperties.EndGrpLifetime.DataUnitsRead mapping

	Redfish/Swordfish	NVMe / NVMe-oF
Property	NVMeEnduranceGroupProperties.EndGrpLifetime.DataUnitsRead	NVM Spec: Property / Field: NVMe 2.0: Endurance Group Information Log (Log Identifier 09h) "Data Units Read" field (Bytes 48 - 63) NVM Spec: Section:Figure NVMe 2.0: 5.16.1.10: Figure 217
	Int64	16-Bytes
Description	The property contains the total number of data units read from this endurance group.	Contains the total number of data bytes that have been read from the Endurance Group.
LongDescription	The property shall contain the total number of data units read from this endurance group. This value does not include controller reads due to internal operations such as garbage collection. The	Contains the total number of data bytes that

	Redfish/Swordfish	NVMe / NVMe-oF
	value is reported in billions, where a value of 1 corresponds to 1 billion bytes written, and is rounded up. A value of zero indicates the property is unsupported.	have been read from the Endurance Group. This value does not include controller reads due to internal operations such as garbage collection.
Mandatory	Mandatory	I/O Controller: Optional Admin Controller: Optional Discovery Controller: Prohibited
Notes		This value is reported in billions (i.e., a value of 1 corresponds to 1,000,000,000 bytes read) and is rounded up (e.g., one indicates the number of bytes read is from 1 to 1,000,000,000, three indicates the number of bytes read is from 2,000,000,001 to 3,000,000,000). A value of oh indicates that the controller

Redfish/Swordfish	NVMe / NVMe-oF
	does not report the number of Data Units Read

$6.9.2.14\ NV Me Endurance Group Properties. End Grp Lifetime. Data Units Written$

The mapping for NVMeEnduranceGroupProperties.EndGrpLifetime.DataUnitsWritten is summarized in Table 205.

Table 205: NVMeEnduranceGroupProperties.EndGrpLifetime.DataUnitsWritten mapping

	Redfish/Swordfish	NVMe / NVMe-oF
Property	NVMeEnduranceGroupProperties.EndGrpLifetime.DataUnitsWritten	NVM Spec: Property / Field: NVMe 2.0: Endurance Group Information Log (Log Identifier 09h) "Data Units Written" field (Bytes 64 - 79) NVM Spec: Section:Figure NVMe 2.0: 5.16.1.10: Figure 217
Type	Int64	16-Bytes
Description	The property contains the total number of data units written from this endurance group.	Contains the total number of data bytes that have been written to the Endurance Group.
LongDescription	The property shall contain the total number of data units written from this endurance group. This value does not include controller writes due to internal operations such as garbage collection. The value is reported in billions, where a value of 1 corresponds to 1 billion bytes written, and is rounded up. A value of zero indicates the	Contains the total number of data bytes that have been written to the

	Redfish/Swordfish	NVMe / NVMe-oF
	property is unsupported.	Endurance Group. This value does not include controller writes due to internal operations such as garbage collection.
Mandatory	Mandatory	I/O Controller: Optional Admin Controller: Optional Discovery Controller: Prohibited
Notes		This value is reported in billions (i.e., a value of 1 corresponds to 1,000,000,000 bytes written) and is rounded up (e.g., one indicates the number of bytes written is from 1 to 1,000,000,000, three indicates the number of bytes written is from 2,000,000,001 to 3,000,000,000). A value of oh indicates that the controller does not report

Redfish/Swordfish	NVMe / NVMe-oF
	the number of
	Data Units
	Written.

$6.9. 2.15\ NV Me Endurance Group Properties. End Grp Lifetime. Media Units Written$

The mapping for NVMeEnduranceGroupProperties.EndGrpLifetime.MediaUnitsWritten is summarized in Table 206.

 $Table\ 206:\ NVMe Endurance Group Properties. End Grp Lifetime. Media Units Written\ mapping$

	Redfish/Swordfish	NVMe / NVMe-oF
Property	NVMeEnduranceGroupProperties.E ndGrpLifetime.MediaUnitsWritten	NVM Spec: Property / Field: NVMe 2.0: Endurance Group Information Log (Log Identifier 09h) "Media Units Written" field (Bytes 80 - 95) NVM Spec: Section:Figure NVMe 2.0: 5.16.1.10: Figure 217
Type	Int64	16-Bytes
Description	The property contains the total num ber of data units written from this en durance group.	Contains the total number of data bytes that have been written to the Endurance Group including both host and controller writes (e.g., garbage collection).
LongDescription	The property shall contain the total number of data units written from th is endurance group. This value inclu des host and controller writes due to internal operations such as garbage collection. The value is reported in bi llions, where a value of 1 correspond s to 1 billion bytes written, and is rou nded up. A value of zero indicates the property is unsupported.	Contains the total number of data bytes that have been written to the Endurance Group including both host and controller writes (e.g., garbage collection).
Mandatory	Mandatory	I/O Controller: Optional Admin Controller: Optional Discovery Controller: Prohibited
Notes		This value is reported in billions (i.e., a value of 1 corresponds to

Redfish/Swordfish	NVMe / NVMe-oF
	1,000,000,000 bytes written) and is rounded up (e.g., one indicates the number of bytes written is from 1 to 1,000,000,000, three indicates the number of bytes written is from 2,000,000,001 to 3,000,000,000). A value of oh indicates that controller does not report the number of Media Units Written.

$6.9.2.16 \\ NVMe Endurance Group Properties. End Grp Lifetime. Host Read Command Count$

The mapping for NVMeEnduranceGroupProperties.EndGrpLifetime.HostReadCommandCount is summarized in Table 207.

Table 207: NVMeEnduranceGroupProperties.EndGrpLifetime.HostReadCommandCount mapping

	Redfish/Swordfish	NVMe / NVMe-oF
Property	NVMeEnduranceGroupProperties.E ndGrpLifetime.HostReadCommand Count	NVM Spec: Property / Field: NVMe 2.0: Endurance Group Information Log (Log Identifier 09h) "Host Read Commands" field (Bytes 96 - 111) NVM Spec: Section: Figure NVMe 2.0: 5.16.1.10: Figure 217
Type	Int64	16-Bytes
Description	This property contains the number of read commands completed by all controllers in the NVM subsystem for the Endurance Group.	Contains the number of User Data Read Access Commands completed by the controller
LongDescription	This property shall contain the num ber of read commands completed by all controllers in the NVM subsyste m for the Endurance Group. For the NVM command set, the is the numb er of compare commands and read commands.	Contains the number of User Data Read Access Commands completed by the controller
Mandatory	Mandatory	I/O Controller: Optional Admin Controller: Optional Discovery Controller: Prohibited

	Redfish/Swordfish	NVMe / NVMe-oF
Notes		Refer to the specific NVMe I/O
	Command Set specification for the	
	list of User Data Read Access	
		Commands that affect this field.

$6.9.2.17\\NVMe Endurance Group Properties. End Grp Lifetime. Host Write Command Count$

The mapping for NVMeEnduranceGroupProperties.EndGrpLifetime.HostWriteCommandCount is summarized in Table 208.

Table 208: NVMeEnduranceGroupProperties.EndGrpLifetime.HostWriteCommandCount mapping

	Redfish/Swordfish	NVMe / NVMe-oF
Property	NVMeEnduranceGroupProperties.E ndGrpLifetime.HostWriteCommand Count	NVM Spec: Property / Field: NVMe 2.0: Endurance Group Information Log (Log Identifier 09h) "Host Write Commands" field (Bytes 112 - 127) NVM Spec: Section: Figure NVMe 2.0: 5.16.1.10: Figure 217
Type	Int64	16-Bytes
Description	This property contains the number of write commands completed by all controllers in the NVM subsystem for the Endurance Group.	Contains the number of User Data Out Commands completed by the controller.
LongDescription	This property shall contain the number of write commands completed by all controllers in the NVM subsystem for the Endurance Group. For the NVM command set, the is the number of compare commands and write commands.	Contains the number of User Data Out Commands completed by the controller.
Mandatory	Mandatory	I/O Controller: Optional Admin Controller: Optional Discovery Controller: Prohibited
Notes		Refer to the specific I/O Command Set specification for the list of User Data Out Commands that affect this field.

6.9.2.18 NVMeEnduranceGroupProperties.EndGrpLifetime. MediaAndDataIntegrityErrorCount

The mapping for NVMeEnduranceGroupProperties.EndGrpLifetime. MediaAndDataIntegrityErrorCount is summarized in Table 209.

 ${\it Table~209: NVMeEndurance Group Properties. End GrpLifetime~Media And Data Integrity Error Count}\\mapping$

	Redfish/Swordfish	NVMe / NVMe-oF
Property	NVMeEnduranceGroupProperties.E ndGrpLifetime.MediaAndDataIntegr ityErrorCount	NVM Spec: Property / Field: NVMe 2.0: Endurance Group Information Log (Log Identifier 09h) "Media and Data Integrity Errors" field (Bytes 128 - 143) NVM Spec: Section:Figure NVMe 2.0: 5.16.1.10: Figure 217
Туре	Int64	16-Bytes
Description	This property contains the number of occurences where the controller detected an unrecovered data integrity error for the Endurance Group.	Contains the number of occurrences where the controller detected an unrecovered data integrity error.
LongDescription	This property shall contain the num ber of occurences where the controll er detected an unrecovered data inte grity error for the Endurance Group. Errors such as uncorrectable ECC, C RC checksum failure, or LBA tag mis match are included in this field.	Contains the number of occurrences where the controller detected an unrecovered data integrity error.
Mandatory	Mandatory	I/O Controller: Optional Admin Controller: Optional Discovery Controller: Prohibited
Notes		Errors such as uncorrectable ECC, CRC checksum failure, or LBA tag mismatch are included in this field. Errors introduced as a result of a Write Uncorrectable command (refer to the NVM Command Set specification) may or may not be included in this field.

6.9.2.19 NVMeEnduranceGroupProperties.EndGrpLifetime. ErrorInformationLogEntryCount

The mapping for NVMeEnduranceGroupProperties.EndGrpLifetime. ErrorInformationLogEntryCount is summarized in Table 210.

Table 210: NVMeEnduranceGroupProperties.EndGrpLifetime. ErrorInformationLogEntryCount mapping

	Redfish/Swordfish	NVMe / NVMe-oF
Property	NVMeEnduranceGroupProperties.E ndGrpLifetime.ErrorInformationLo gEntryCount	NVM Spec: Property / Field: NVMe 2.0: Endurance Group Information Log (Log Identifier 09h) "Number of Error Information Log Entries" field (Bytes 144 - 159) NVM Spec: Section:Figure NVMe 2.0: 5.16.1.10: Figure 217
Type	Int64	16-Bytes
Description	This property contains the number of error information log entries over the life of the controller for the endurance group.	Contains the number of Error Information log entries over the life of the controller.
LongDescription	This property shall contain the num ber of error information log entries o ver the life of the controller for the e ndurance group.	Contains the number of Error Information log entries over the life of the controller.
Mandatory	Mandatory	I/O Controller: Optional Admin Controller: Optional Discovery Controller: Prohibited
Notes		

${\bf 6.9.2.20\ NVMeSetProperties.SetIdentifier}$

The mapping for ${\tt NVMeSetProperties.SetIdentifier}$ is summarized in Table 211.

Table 211: NVMeSetProperties.SetIdentifier

	Redfish/Swordfish	NVMe / NVMe-oF
Property	NVMeSetProperties.SetIdentifier	NVM Spec: Property / Field: NVMe 2.0: Identify Command / NVM Set List (CNS 04h) NVM Spec: Section:Figure NVMe 2.0:

	Redfish/Swordfish	NVMe / NVMe-oF
		5.17.2.4
Type	String	16-bits
Description	A 16-bit hex value that contains the NVMe Set identifier.	This field indicates the identifier of the NVM Set in the NVM subsystem that is described by this entry.
LongDescription	This property shall contain a 16-bit hex value that contains the NVMe Set identifier. The NVM Set identifier is unique within a subsystem. Reserved values include 0.	This field indicates the identifier of the NVM Set in the NVM subsystem that is described by this entry. Identify Command / CNS value of 04h to retrieve the NVM Set List. The NVM Set Identifier is retrieved in bytes 00:01 of each NVM Set Attributes entry in the NVM Set List
Mandatory	Do Not Implement	Optional
Notes		

6.9.2.21 NVMeSetProperties.OptimalWriteSizeBytes

The mapping for NVMeSetProperties.OptimalWriteSizeBytes is summarized in Table 212.

Table 212: NVMeSetProperties.OptimalWriteSizeBytes mapping

	Redfish/Swordfish	NVMe / NVMe-oF
Property	NVMeSetProperties.OptimalWriteSizeBytes	NVM Spec: Property / Field: NVMe 2.0: Identify Command / NVM Set List (CNS 04h) f/ Optimal Write Size NVM Spec: Section:Figure NVMe 2.0: 5.17.2.4 Identify Command / NVM Set List (CNS value of 04h to retrieve the NVM Set List): Figure 278. The Optimal Write Size is retrieved in bytes 12:15 of each NVM Set Attributes entry (Figure 279) in the NVM Set List
Type	Int64	Bytes
Description	This property contains the Optimal Write	This field indicates the size in

	Redfish/Swordfish	NVMe / NVMe-oF
	Size in Bytes for this NVMe Set.	bytes for optimal write performance.
LongDescription	This property shall contain the Optimal Write Size in Bytes for this NVMe Set.	This field indicates the size in bytes for optimal write performance. A value of oh indicates that no Optimal Write Size is specified. This field should be cleared to oh when namespaces within an NVM Set have different User Data Formats that do not allow an Optimal Write Size to be specified.
Mandatory	Do Not Implement	Optional
Notes		

6.9.2.22 NVMeSetProperties.EnduranceGroupIdentifier

The mapping for NVMeSetProperties. EnduranceGroupIdentifier is summarized in Table 213.

Table 213: NVMeSetProperties.EnduranceGroupIdentifier mapping

	Redfish/Swordfish	NVMe / NVMe-oF
Property	NVMeSetProperties.EnduranceGroupIdentifier	N/A
Type	String	N/A
Description	A 16-bit hex value that contains the endurance group identifier.	N/A
LongDescription	This property shall contain a 16-bit hex value that contains the endurance group identifier. The endurance group identifier is unique within a subsystem. Reserved values include o.	N/A
Mandatory	Do Not Implement	
Notes		Do not implement NVMeSetProperties as part of an EnduranceGroup.

$6.9. 2.23\ NV Me Set Properties. Random 4k Read Typical Nano Seconds$

The mapping for ${\tt NVMeSetProperties.Random4kReadTypicalNanoSeconds}$ is summarized in

Table **214**.

Table 214: NVMeSetProperties.Random4kReadTypicalNanoSeconds mapping

	Redfish/Swordfish	NVMe / NVMe-oF
Property	NVMeSetProperties.Random4kReadTypicalNanoSeconds	N/A
Type	Int64	N/A
Description	Indicates the typical time to complete a 4k read in 100 Nano-second units when the NVM Set is in a Predictable Latency Mode Deterministic Window and there is 1 outstanding command per NVM Set.	N/A
LongDescription	This property shall contain the typical time to complete a 4k read in 100 nano-second units when the NVM Set is in a Predictable Latency Mode Deterministic Window and there is 1 outstanding command per NVM Set.	N/A
Mandatory	Do Not Implement	
Notes	Do not implement NVMeSetProperties as part of an EnduranceGroup.	

6.9.2.24 Status.Health

The mapping for Status. Health is summarized in Table 215.

Table 215: Status. Health mapping

	Redfish/Swordfish	NVMe / NVMe-oF
Property	Status.Health	NVM Spec: Property / Field: NVMe 2.0: Get Log Page – Endurance Group Information Log (Log Identifier 09h) / Critical Warning NVM Spec: Section: Figure NVMe 2.0: 5.16.1.10: Figure 217 / Critical Warning (bytes 00)
Туре	Resource.Health	Bit value
Description	The health state of this resource in the absence of its dependent resources.	This field indicates critical warnings for the state of the Endurance Group.
LongDescription	This property shall represent the health state of the resource without	This field indicates critical warnings for the state of the Endurance

	Redfish/Swordfish	NVMe / NVMe-oF
	considering its dependent resources. The values shall conform to those defined in the Redfish Specification.	Group. Each bit corresponds to a critical warning type; multiple bits may be set to '1'. If a bit is cleared to '0', then that critical warning does not apply. Critical warnings may result in an asynchronous event notification to the host. Bits in this field represent the current associated state and are not persistent.
Mandatory	Optional	I/O Controller: Optional Admin Controller: Optional Discovery Controller: Prohibited
Notes	Possible Values: OK / Warning / Critical	If bit 3 is set to '1', then all namespaces in the Endurance Group have been placed in read only mode for reasons other than a change in the write protect state of the namespace. The controller shall not set this bit to '1' if the read-only condition on the Endurance Group is a result of a change in the write protection state of all namespaces in the Endurance Group. If bit 2 is set to '1', then the Endurance Group reliability has been degraded due to significant media related errors or any internal error that degrades NVM subsystem reliability. if bit 0 is set to '1', then the available spare capacity of the Endurance Group has fallen below the threshold.

6.9.2.25 Status.State

The mapping for Status. State is summarized in Table 216.

Table 216: Status. State mapping

	Redfish/Swordfish	NVMe / NVMe-oF
Property	Status.State	N/A
Type	Resource.State (enum)	N/A

	Redfish/Swordfish	NVMe / NVMe-oF
Description	The known state of the resource, such as, enabled.	N/A
LongDescription	This property shall indicate whether and why this component is available. Enabled indicates the resource is available. Disabled indicates the resource has been intentionally made unavailable but it can be enabled. Offline indicates the resource is unavailable intentionally and requires action to make it available. InTest indicates that the component is undergoing testing. Starting indicates that the resource is becoming available. Absent indicates the resource is physically unavailable.	N/A
Mandatory	Do Not Implement	Do not implement
Notes	Possible values: Enabled / Disabled / StandbyOffline / StandbySare / InTest / Starting / ABsent / UnavaialableOffline / Deferring / Quiesced / Updating / Qualified	There is not a clear mapping for State of an Endurance Group. Do not implement this property.

6.10 NVM Set

The Redfish/Swordfish Storage Pool schema is used to represent an NVM Set.

6.10.1 Mockup

The following mockup shows a sample representation of the Storage Pool schema used to represent an NVM Set.

```
"@odata.type": "#StoragePool.v1_7_1.StoragePool",
"Id": "1",
"Name": "Set 1",
"Description": "First Set",
"NVMeProperties": {
    "NVMePoolType": "NVMSet"
},
```

```
"NVMeSetProperties": {
 "SetIdentifier": "0x1F",
  "EnduranceGroupIdentifier": "0x1",
 "Random4kReadTypicalNanoSeconds": 34534345348,
  "UnallocatedNVMNamespaceCapacityBytes": 5497558138880,
  "OptimalWriteSizeBytes": 512
},
"Capacity": {
 "Data": {
   "AllocatedBytes": 10995116277760,
   "ConsumedBytes": 5497558138880
 }
},
"CapacitySources": [{
  "@odata.type": "#Capacity.v1 2 0.CapacitySource",
 "Name": "Source1",
 "Id": "Source1",
  "Description": "Capacity Source for NVM Set",
 "ProvidedCapacity": {
    "Data": {
      "AllocatedBytes": 10737418240
  "ProvidingPools": {
   "@odata.id": "/redfish/v1/Storage/FabricAttachArray/StoragePools/EnduranceGroup1/
     CapacitySources/Source1/ProvidingPools"
  "@odata.id": "/redfish/v1/Storage/FabricAttachArray/StoragePools/NVMeSet1/
      CapacitySources/Source1"
}],
"AllocatedVolumes": {
  "@odata.id": "/redfish/v1/Storage/FabricAttachArray/StoragePools/NVMeSet1/
      AllocatedVolumes"
"@odata.id": "/redfish/v1/Storage/FabricAttachArray/StoragePools/NVMeSet1",
"@Redfish.Copyright": "Copyright 2015-2025 SNIA. All rights reserved."
```

6.10.2 Property Mapping

6.10.2.1 Allocated Volumes

The mapping for Allocated Volumes is summarized in Table 217.

Table 217: AllocatedVolumes mapping

	Redfish/Swordfish	NVMe / NVMe-oF
Property	AllocatedVolumes	N/A
Type	VolumeCollection.VolumeCollection	N/A
Description	A reference to the collection of volumes allocated from this storage pool.	N/A
LongDescription	The value of this property shall contain a reference to the collection of volumes allocated from this storage pool.	N/A
Mandatory	Mandatory	
Notes	A pointer to the set of namespaces allocated from this NVM Set.	The allocated volumes contains pointers to the allocated volumes objects. These are the set of namespaces created from this NVM Set.

6.10.2.2 Capacity.Data.AllocatedBytes

The mapping for Capacity. Data. Allocated Bytes is summarized in Table ${ t 218}$

Table 218: Capacity.Data.AllocatedBytes mapping

	Redfish/Swordfish	NVMe / NVMe-oF
Property	Capacity.Data.AllocatedBytes	NVM Spec Property / Field: Identify Command / NVM Set List (CNS 04h) / NVM Set Attributes Entry / Total NVM Set Capacity NVM Spec: Section:Figure NVMe 2.0: Section 5.15.2.4, Figure 278: NVM Set Attributes List / Figure 279: NVM Set Attributes Entry: Bytes 16-31 (Total NVM Set Capacity)
Туре	Int64	16 Bytes
Description	The number of bytes currently allocated by the storage system in this data store for this data type.	This field indicates the total NVM capacity in this NVM Set.
LongDescription	The value shall be the number of bytes currently allocated by the	This value shall be the total NVM capacity in this NVM Set. The value

	Redfish/Swordfish	NVMe / NVMe-oF
	storage system in this data store for this data type.	is in bytes.
Mandatory	Mandatory	Mandatory
Notes		

6.10.2.3 Capacity.Data.ConsumedBytes

The mapping for Capacity. Data. Consumed Bytes is summarized in Table 219.

Table 219: Capacity.Data.ConsumedBytes mapping

	Redfish/Swordfish	NVMe / NVMe-oF
Property	Capacity.Data.ConsumedBytes	NVM Spec Property / Field: Identify Command / NVM Set List (CNS 04h) / NVM Set Attributes Entry / Unallocated NVM Set Capacity NVM Spec: Section:Figure NVM 2.0: Section 5.15.2.4, Figure 278: NVM Set Attributes List / Figure 279: NVM Set Attributes Entry: Bytes 32 - 47 (Unallocated NVM Set Capacity)
Type	Int64	16 Bytes
Description	The maximum number of bytes that can be allocated in this data store for this data type.	This field indicates the unallocated NVM capacity in this NVM Set.
LongDescription	The value shall be the maximum number of bytes that can be allocated in this data store for this data type.	This field indicates the unallocated NVM capacity in this NVM Set. The value is in bytes.
Mandatory	Mandatory	Optional
Notes		This is calculated as "Total NVM Set Capacity" - "Unallocated NVM Set Capacity".

6.10.2.4 CapacitySources

The mapping for CapacitySources is summarized in Table 220.

Table 220: CapacitySources mapping

	Redfish/Swordfish	NVMe / NVMe-oF
Property	CapacitySources	N/A
Type	Collection(Capacity.CapacitySource)	N/A
Description	An array of space allocations to this volume.	N/A
LongDescription	Fully or partially consumed storage from a source resource. Each entry provides capacity allocation information from a named source resource.	N/A
Mandatory	Optional Recommended to not implement for NVMe Drives.	DNI
Notes	Contains the information about the providing capacity (e.g, memory) for this namespace.	

$6.10.2.5\ Capacity Sources@odata.count$

The mapping for CapacitySources@odata.count is summarized in Table 221.

Table 221: CapacitySources@odata.count mapping

	Redfish/Swordfish	NVMe / NVMe-oF
Property	CapacitySources@odata.count	N/A
Туре	(odata property)int64	N/A
Description	Count of the number of items in the CapacitySources array.	N/A
LongDescription		N/A
Mandatory	Optional Do Not Implement for NVMe Drives.	DNI
Notes		

6.10.2.6 Description

The mapping for Description is summarized in Table 222.

Table 222: Description mapping

	Redfish/Swordfish	NVMe / NVMe-oF
Property	Description	N/A
Туре	String	N/A
Description	The description of this resource.	See note below.
LongDescription	This object represents the description of this resource. The resource values shall comply with the Redfish Specification-described requirements.	N/A
Mandatory	Optional	
Notes	In Redfish, Description is a read- only field.	Return the common description: "An NVM Set is a collection of NVM that is separate (logically and potentially physically) from NVM in other NVM Sets. One or more namespaces may be created within an NVM Set and those namespaces inherit the attributes of the NVM Set. A namespace is wholly contained within a single NVM Set and shall not span more than one NVM Set."

$6.10.2.7\ Links. Owning Storage Resource$

The mapping for Links.OwningStorageResource is summarized in Table 223.

Table 223: Links.OwningStorageResource mapping

	Redfish/Swordfish	NVMe / NVMe-oF
Property	Links.OwningStorageResource	N/A
Type	Storage.Storage	N/A
Description	A pointer to the Storage resource that owns or contains this StoragePool.	N/A
LongDescription	This shall be a pointer to the Storage resource that owns or contains this StoragePool.	N/A
Mandatory	Mandatory	

	Redfish/Swordfish	NVMe / NVMe-oF
Notes	Contains a pointer to the NVM Subsystem that contains this NVM Set.	

6.10.2.8 Name

The mapping for Name is summarized in Table 224

Table 224: Name mapping

	Redfish/Swordfish	NVMe / NVMe-oF
Property	Name	NVM Spec Property / Field: Identify Command / NVM Set List (CNS 04h) / NVM Set Attributes Entry / NVM Set Identifier NVM Spec: Section:Figure NVMe 2.0: Section 5.15.2.4, Figure 278: NVM Set Attributes List / Figure 279: NVM Set Attributes Entry: Bytes 00 - 01 (NVM Set Identifier)
Type	String	16-bit value
Description	The name of the resource or array member.	This field specifies the NVM Set ID
LongDescription	This object represents the name of this resource or array member. The resource values shall comply with the Redfish Specification-described requirements. This string value shall be of the 'Name' reserved word format.	This field specifies the NVM Set ID. An NVM Set Identifier is a 16-bit value that specifies the NVM Set
Mandatory	Mandatory	
Notes	In Redfish, Name is a read-only field.	Map the NVMSETID field to a string with the format: "oxABCD"

6.10.2.9 NVMeProperties.NVMePoolType

The mapping for NVMeProperties.NVMePoolType is summarized in Table 225.

Table 225: NVMeProperties.NVMePoolType

	Redfish/Swordfish	NVMe / NVMe-oF
Property	StoragePool.NVMePoolType	N/A
Type	Enum	N/A
Description	Indicates whether the StoragePool is used as an EnduranceGroup or an NVMSet.	N/A
LongDescription	This property shall indicate whether the StoragePool is used as an EnduranceGroup or an NVMSet.	N/A
Mandatory	Mandatory	
Notes	Set as "NVMSet"	

$6.10.2.10\ NVMe Endurance Group Properties. Predicted Media Life Left Percent$

The mapping for NVMeEnduranceGroupProperties.PredictedMediaLifeLeftPercent is summarized in Table 226.

Table 226: NVMeEnduranceGroupProperties.PredictedMediaLifeLeftPercent mapping

	Redfish/Swordfish	NVMe / NVMe- oF
Property	NV Me Endurance Group Properties. Predicted Media Life Left Percent	N/A
Type	Decimal %	N/A
Description	The percentage of reads and writes that are predicted to be available for the media.	N/A
LongDescription	This property shall contain an indicator of the percentage of life remaining in the drive's media.	N/A
Mandatory	Do Not Implement	DNI
Notes		

6.10.2.11 NVMeEnduranceGroupProperties.EndGrpLifetime.PercentUsed

The mapping for NVMeEnduranceGroupProperties.EndGrpLifetime.PercentUsed is summarized in Table 227.

Table 227: NVMeEnduranceGroupProperties.EndGrpLifetime.PercentUsed mapping

	Redfish/Swordfish	NVMe / NVMe- oF
Property	NV Me Endurance Group Properties. End Grp Lifetime. Percent Used	N/A
Type	Int64	N/A
Description	A vendor-specific estimate of the percent life used for the endurance group based on the actual usage and the manufacturer prediction of NVM life.	N/A
LongDescription	This property shall contain A vendor-specific estimate of the percent life used for the endurance group based on the actual usage and the manufacturer prediction of NVM life. A value of 100 indicates that the estimated endurance of the NVM in the Endurance Group has been consumed, but may not indicate an NVM failure. According to the NVMe and JEDEC specs, the value is allowed to exceed 100. Percentages greater than 254 shall be represented as 255.	N/A
Mandatory	Do Not Implement	DNI
Notes		

6.10.2.12 NVMeEnduranceGroupProperties.EndGrpLifetime.EnduranceEstimate

The mapping for NVMeEnduranceGroupProperties.EndGrpLifetime.EnduranceEstimate is summarized in Table 228.

Table 228: NVMeEnduranceGroupProperties.EndGrpLifetime.EnduranceEstimate mapping

	Redfish/Swordfish	NVMe / NVMe-oF
Property	NVMeEnduranceGroupProperties.E ndGrpLifetime.EnduranceEstimate	N/A
Туре	Int64	N/A
Description	This property contains an estimate of the total number of data bytes that may be written to the Endurance Group over the lifetime of the Endurance Group assuming a write amplication of 1.	N/A
LongDescription	This property shall contain an estim ate of the total number of data bytes that may be written to the Enduranc e Group over the lifetime of the End	N/A

	Redfish/Swordfish	NVMe / NVMe-oF
	urance Group assuming a write amplication of 1. The value is reported in billions, where a value of 1 corresponds to 1 billion bytes written, and is rounded up. A value of zero indicates endurance estimates are unsupported.	
Mandatory	Do Not Implement	DNI
Notes		

6.10.2.13 NVMeEnduranceGroupProperties.EndGrpLifetime.DataUnitsRead

The mapping for NVMeEnduranceGroupProperties.EndGrpLifetime.DataUnitsRead is summarized in Table 229.

Table 229: NVMeEnduranceGroupProperties.EndGrpLifetime.DataUnitsRead mapping

	Redfish/Swordfish	NVMe / NVMe- oF
Property	NVMeEnduranceGroupProperties.EndGrpLifetime.DataUnitsRead	N/A
Type	Int64	N/A
Description	The property contains the total number of data units read from this endurance group.	N/A
LongDescription	The property shall contain the total number of data units read from this endurance group. This value does not include controller reads due to internal operations such as garbage collection. The value is reported in billions, where a value of 1 corresponds to 1 billion bytes written, and is rounded up. A value of zero indicates the property is unsupported.	N/A
Mandatory	Do Not Implement	DNI
Notes		

$6.10.2.14\ NV Me Endurance Group Properties. End Grp Lifetime. Data Units Written$

The mapping for NVMeEnduranceGroupProperties.EndGrpLifetime.DataUnitsWritten is summarized in Table 230.

Table 230: NVMeEnduranceGroupProperties.EndGrpLifetime.DataUnitsWritten mapping

	Redfish/Swordfish	NVMe / NVMe-oF
Property	NVMeEnduranceGroupProperties.E ndGrpLifetime.DataUnitsWritten	N/A
Type	Int64	N/A
Description	The property contains the total num ber of data units written from this en durance group.	N/A
LongDescription	The property shall contain the total number of data units written from th is endurance group. This value does not include controller writes due to i nternal operations such as garbage c ollection. The value is reported in bil lions, where a value of 1 corresponds to 1 billion bytes written, and is roun ded up. A value of zero indicates the property is unsupported.	N/A
Mandatory	Do Not Implement	DNI
Notes		

$6.10.2.15\ NV Me Endurance Group Properties. End Grp Lifetime. Media Units Written$

The mapping for NVMeEnduranceGroupProperties.EndGrpLifetime.MediaUnitsWritten is summarized in Table 231.

Table 231: NVMeEnduranceGroupProperties.EndGrpLifetime.MediaUnitsWritten mapping

	Redfish/Swordfish	NVMe / NVMe-oF
Property	NVMeEnduranceGroupProperties.E ndGrpLifetime.MediaUnitsWritten	N/A
Type	Int64	N/A
Description	The property contains the total num ber of data units written from this en durance group.	N/A
LongDescription	The property shall contain the total number of data units written from th is endurance group. This value inclu des host and controller writes due to internal operations such as garbage collection. The value is reported in bi	N/A

	Redfish/Swordfish	NVMe / NVMe-oF
	llions, where a value of 1 correspond s to 1 billion bytes written, and is rou nded up. A value of zero indicates th e property is unsupported.	
Mandatory	Do Not Implement	DNI
Notes		

$6.10.2.16 \\ NVMe Endurance Group Properties. End Grp Lifetime. Host Read Command Count$

The mapping for NVMeEnduranceGroupProperties.EndGrpLifetime.HostReadCommandCount is summarized in Table 232.

Table 232: NVMeEnduranceGroupProperties.EndGrpLifetime.HostReadCommandCount mapping

	Redfish/Swordfish	NVMe / NVMe-oF
Property	NVMeEnduranceGroupProperties.E ndGrpLifetime.HostReadCommand Count	N/A
Type	Int64	N/A
Description	This property contains the number of read commands completed by all controllers in the NVM subsystem for the Endurance Group.	N/A
LongDescription	This property shall contain the num ber of read commands completed by all controllers in the NVM subsyste m for the Endurance Group. For the NVM command set, the is the numb er of compare commands and read commands.	N/A
Mandatory	Do Not Implement	DNI

$6.10.2.17\\NVMe Endurance Group Properties. End Grp Lifetime. Host Write Command Count$

The mapping for NVMeEnduranceGroupProperties.EndGrpLifetime.HostWriteCommandCount is summarized in Table 233.

Table 233: NVMeEnduranceGroupProperties.EndGrpLifetime.HostWriteCommandCount mapping

	Redfish/Swordfish	NVMe / NVMe-oF
Property	NVMeEnduranceGroupProperties.E ndGrpLifetime.HostWriteCommand Count	N/A
Type	Int64	N/A
Description	This property contains the number of write commands completed by all controllers in the NVM subsystem for the Endurance Group.	N/A
LongDescription	This property shall contain the num ber of write commands completed by all controllers in the NVM subsystem for the Endurance Group. For the NVM command set, the is the number of compare commands and write commands.	N/A
Mandatory	Do Not Implement	DNI
Notes		

$6.10.2.18\ NVMe Endurance Group Properties. End Grp Lifetime.$ Media And Data Integrity Error Count

The mapping for NVMeEnduranceGroupProperties.EndGrpLifetime. MediaAndDataIntegrityErrorCount is summarized in Table 234.

Table 234: NVMeEnduranceGroupProperties.EndGrpLifetime. MediaAndDataIntegrityErrorCount mapping

	Redfish/Swordfish	NVMe / NVMe-oF
Property	NVMeEnduranceGroupProperties.E ndGrpLifetime.MediaAndDataIntegr ityErrorCount	N/A
Type	Int64	N/A
Description	This property contains the number of occurences where the controller detected an unrecovered data integrity error for the Endurance Group.	N/A
LongDescription	This property shall contain the num ber of occurences where the controll er detected an unrecovered data inte	N/A

	Redfish/Swordfish	NVMe / NVMe-oF
	grity error for the Endurance Group. Errors such as uncorrectable ECC, C RC checksum failure, or LBA tag mis match are included in this field.	
Mandatory	Do Not Implement	DNI
Notes		

6.10.2.19 NVMeEnduranceGroupProperties.EndGrpLifetime. ErrorInformationLogEntryCount

The mapping for NVMeEnduranceGroupProperties.EndGrpLifetime. ErrorInformationLogEntryCount is summarized in Table 235.

 $Table\ {\bf 235:}\ NVMe Endurance Group Properties. End Grp Lifetime.\ Error Information Log Entry Count$

	Redfish/Swordfish	NVMe / NVMe-oF
Property	NVMeEnduranceGroupProperties.E ndGrpLifetime.ErrorInformationLo gEntryCount	N/A
Type	Int64	N/A
Description	This property contains the number of error information log entries over the life of the controller for the endurance group.	N/A
LongDescription	This property shall contain the num ber of error information log entries o ver the life of the controller for the e ndurance group.	N/A
Mandatory	Do Not Implement	DNI
Notes		

$6.10.2.20\ NVMeSet Properties. Set Identifier$

The mapping for ${\tt NVMeSetProperties.SetIdentifier}$ is summarized in Table 236.

Table 236: NVMeSetProperties.SetIdentifier

	Redfish/Swordfish	NVMe / NVMe-oF
Property	NVMeSetProperties.SetIdentifier	NVM Spec Property / Field: Identify Command / NVM Set List

	Redfish/Swordfish	NVMe / NVMe-oF
		(CNS 04h) / NVM Set Attributes Entry / NVM Set Identifier NVM Spec: Section:Figure NVMe 2.0: Section 5.15.2.4, Figure 278: NVM Set Attributes List / Figure 279: NVM Set Attributes Entry: Bytes 00 - 01 (NVM Set Identifier)
Type	String	16 Bit value
Description	A 16-bit hex value that contains the NVMe Set identifier.	This field specifies the NVM Set ID.
LongDescription	This property shall contain a 16-bit hex value that contains the NVMe Set identifier. The NVM Set identifier is unique within a subsystem. Reserved values include 0.	This field specifies the NVM Set ID. An NVM Set Identifier is a 16-bit value that specifies the NVM Set
Mandatory	Mandatory	Mandatory
Notes		Return as hex value as described in the Swordfish schema.

$6.10.2.21\ NVMeSet Properties. Optimal Write Size Bytes$

The mapping for NVMeSetProperties.OptimalWriteSizeBytes is summarized in Table 237.

Table 237: NVMeSetProperties.OptimalWriteSizeBytes mapping

	Redfish/Swordfish	NVMe / NVMe-oF
Property	NVMeSetProperties.OptimalWriteSizeBytes	NVM Spec Property / Field: Identify Command / NVM Set List (CNS 04h) / NVM Set Attributes Entry / Optimal Write Size NVM Spec: Section:Figure NVMe 2.0: Section 5.15.2.4, Figure 278: NVM Set Attributes List / Figure 279: NVM Set Attributes Entry: Bytes 12 - 15 (Optimal Write Size)

	Redfish/Swordfish	NVMe / NVMe-oF
Type	Int64	4-Bytes
Description	This property contains the Optimal Write Size in Bytes for this NVMe Set.	This field indicates the size in bytes for optimal write performance.
LongDescription	This property shall contain the Optimal Write Size in Bytes for this NVMe Set.	This field indicates the size in bytes for optimal write performance. A value of Oh indicates that no Optimal Write Size is specified. This field should be cleared to Oh when namespaces within an NVM Set have different User Data Formats that do not allow an Optimal Write Size to be specified.
Mandatory	Mandatory	Mandatory
Notes		

$6.10.2.22\ NVMeSet Properties. Endurance Group I dentifier$

The mapping for NVMeSetProperties.EnduranceGroupIdentifier is summarized in Table 238.

Table 238: NVMeSetProperties.EnduranceGroupIdentifier mapping

	Redfish/Swordfish	NVMe / NVMe-oF
Property	NVMeSetProperties.EnduranceGroupIdentifier	NVM Spec Property / Field: Identify Command / NVM Set List (CNS 04h) / NVM Set Attributes Entry / Endurance Group Identifier NVM Spec: Section:Figure NVMe 2.0: Section 5.15.2.4, Figure 278: NVM Set Attributes List / Figure 279: NVM Set Attributes Entry: Bytes 02 - 03 (Endurance Group Identifier)
Type	String	2iBytes

	Redfish/Swordfish	NVMe / NVMe-oF
Description	A 16-bit hex value that contains the endurance group identifier.	This field indicates the Endurance Group for this NVM Set.
LongDescription	This property shall contain a 16-bit hex value that contains the endurance group identifier. The endurance group identifier is unique within a subsystem. Reserved values include o.	This field indicates the Endurance Group for this NVM Set.
Mandatory	Mandatory	Mandatory
Notes		

6.10.2.23 NVMeSetProperties.Random4kReadTypicalNanoSeconds

The mapping for NVMeSetProperties.Random4kReadTypicalNanoSeconds is summarized in Table 239.

 $Table\ 239:\ NVMeSet Properties. Random 4kRead Typical Nano Seconds\ mapping$

	Redfish/Swordfish	NVMe / NVMe-oF
Property	NVMeSetProperties.Random4kReadTypicalNanoSeconds	NVM Spec Property / Field: Identify Command / NVM Set List (CNS 04h) / NVM Set Attributes Entry / Random 4 KiB Read Typical NVM Spec: Section:Figure NVM 2.0: Section 5.15.2.4, Figure 278: NVM Set Attributes List / Figure 279: NVM Set Attributes Entry: Bytes 08 - 11 (Random 4 KiB
		Read Typical)

	Redfish/Swordfish	NVMe / NVMe-oF
Type	Int64	4 Bytes
Description	Indicates the typical time to complete a 4k read in 100 nano-second units when the NVM Set is in a Predictable Latency Mode Deterministic Window and there is 1 outstanding command per NVM Set.	This field indicates the typical time to complete a 4 KiB random read in 100 nanosecond units
LongDescription	This property shall contain the typical time to complete a 4k read in 100 nano-second units when the NVM Set is in a Predictable Latency Mode Deterministic Window and there is 1 outstanding command per NVM Set.	This field indicates the typical time to complete a 4 KiB random read in 100 nanosecond units when the NVM Set is in a Predictable Latency Mode Deterministic Window and there is 1 outstanding command per NVM Set
Mandatory	Mandatory	
Notes		Convert from 100 nanosecond units to nanosecond units.

$6.10.2.24\ NVMeSet Properties. Unallocated NVMN ames pace Capacity Bytes$

The mapping for NVMeSetProperties. UnallocatedNVMNamespaceCapacityBytes is summarized in Table 240.

Table 240: NVMeSetProperties.UnallocatedNVMNamespaceCapacityBytes mapping

	Redfish/Swordfish	NVMe / NVMe-oF
Property	NVMeSetProperties.UnallocatedNVMNamespaceCapacityBytes	NVM Spec Property / Field: Identify Command / NVM Set List (CNS 04h) / NVM Set Attributes Entry / Unallocated NVM Set Capacity NVM Spec: Section:Figure NVMe 2.0: Section 5.15.2.4, Figure 278: NVM Set Attributes List / Figure 279: NVM Set Attributes Entry: Bytes 32 - 47 (Unallocated NVM Set Capacity)
Type Description	Int64 Indicates the unallocated capacity of the NVMe Set in bytes.	Int 64 This field indicates the unallocated NVM capacity in this NVM Set.
LongDescription	This property shall contain the unallocated capacity of the NVMe Set in bytes.	This field indicates the unallocated NVM capacity in this NVM Set. The value is in bytes.
Mandatory	Mandatory	

	Redfish/Swordfish	NVMe / NVMe-oF
Notes		

6.10.2.25 Status.State

The mapping for Status. State is summarized in Table 241.

Table 241: Status. State mapping

	Redfish/Swordfish	NVMe / NVMe-oF
Property	Status.State	N/A
Type	Resource.State (enum)	N/A
Description	The known state of the resource, such as, enabled.	N/A
LongDescription	This property shall indicate whether and why this component is available. Enabled indicates the resource is available. Disabled indicates the resource has been intentionally made unavailable but it can be enabled. Offline indicates the resource is unavailable intentionally and requires action to make it available. InTest indicates that the component is undergoing testing. Starting indicates that the resource is becoming available. Absent indicates the resource is physically unavailable.	N/A
Mandatory	Optional	DNI
Notes	Possible values: Enabled / Disabled / StandbyOffline / StandbySpare / InTest / Starting / ABsent / UnavaialableOffline / Deferring / Quiesced / Updating / Qualified	

6.10.2.26 Status.Health

The mapping for Status. Health is summarized in Table 242.

Table 242: Status. Health mapping

	Redfish/Swordfish	NVMe / NVMe-oF
Property	Status.Health	N/A
Type	Resource.Health	N/A
Description	The health state of this resource in the absence of its dependent resources.	N/A
LongDescription	This property shall represent the health state of the resource without considering its dependent resources. The values shall conform to those defined in the Redfish Specification.	N/A
Mandatory	Optional	DNI
Notes	Possible Values: OK / Warning / Critical	

6.10.3 NVMe Domains

6.10.3.1 Overview

NVMe Domains are used to subdivide an NVM Subsystem. NVMe domains are different from traditional fault domains, and provide a basis for a broader range of resource groupings. For example, if there are multiple power sources, the domain is used to represent the scope of each power source.

NVMeDomains contain a collection of domain members; these can be NVM controllers, endurance groups, NVM sets, namespaces, and ports, as illustrated in Figure 20.

NVMeDomains also may support Asymmetric Namespace Access for domain members.

NVMe Domains

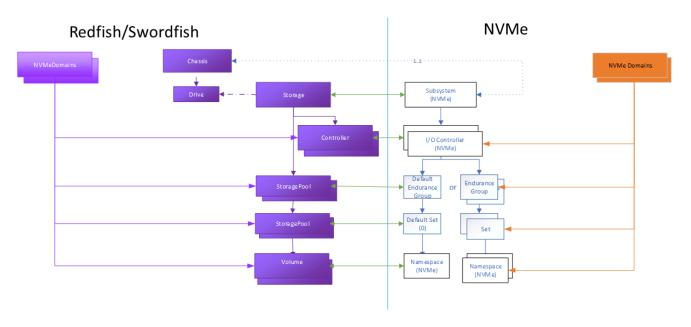


Figure 20: Domain Members

6.10.3.2 Explanation of Object use

The domain object contains two primary elements:

- the domain members collection, which contains pointers to the relevant controllers, groups, sets, namespaces, and ports that reflect the appropriate subdivision for the purpose of the domain;
- · a set of capacity information properties about this set of domain members.

6.10.4 Mockup

The following mockup shows a sample representation of an NVMe Domain, which contains an IO Controller and a single namespace.

```
"@odata.type": "#NVMeDomain.v1_2_0.NVMeDomain",
"Id": "NVMeDomain1",
"Name": "NVMeDomain 1",
"Description": "NVMeDomain contains NVMe I/O controllers from 1 device.",
"DomainContents": {
    "Controllers": [
```

```
"@odata.id": "/redfish/v1/Systems/Sys-1/Storage/NVMeSSD-EG/Controllers/
    NVMeIOController"
    ],
    "Namespaces": [
       {
            "@odata.id": "/redfish/v1/Storage/NVMeoF-SS1/Volumes/LogicalNS1"
},
"ANAGroupId": 2346,
"TotalDomainCapacityBytes": 8575650934756566,
"UnallocatedDomainCapacityBytes": 0,
"MaximumCapacityPerEnduranceGroupBytes": 4287825467378283,
"MaxNamespacesSupportedPerController": 10,
"FirmwareImages": [
    {
        "@odata.id": "/redfish/v1/UpdateService/FirmwareInventory/NVMeSSD-1.2.5"
    },
        "@odata.id": "/redfish/v1/UpdateService/FirmwareInventory/NVMeSSD-1.2.6"
    }
],
"@odata.id": "/redfish/v1/NVMeDomains/NVMeDomain1",
"@Redfish.Copyright": "Copyright 2015-2025 SNIA. All rights reserved."
```

The following mockup shows a sample representation of an NVMe namespace within an NVMe Domain.

```
"AllocatedBytes": 10737418240

}

},

"ProvidingPools": {
        "@odata.id": "/redfish/v1/Storage/NVMeoF-SS1/Volumes/LogicalNS1/
        CapacitySources/NVMeoF_Source1/ProvidingPools"
        },
        "@odata.id": "/redfish/v1/Storage/NVMeoF-SS1/Volumes/LogicalNS1/
        CapacitySources/NVMeoF_Source1"
    }

],

"@odata.id": "/redfish/v1/Storage/NVMeoF-SS1/Volumes/LogicalNS1",
    "@odata.id": "/redfish/v1/Storage/NVMeoF-SS1/Volumes/LogicalNS1",
    "@Redfish.Copyright": "Copyright 2015-2023 SNIA. All rights reserved."
}
```

6.10.5 Property Mapping

6.10.5.1 ANAGroupID

The mapping for ANAGroupID is summarized in Table 243.

Table 243: ANAGroupID mapping

	Redfish/Swordfish	NVMe / NVMe-oF
Property	ANAGroupID	Retrieved in the Identify Command ANA Group ID retrieved in the I/O Command Set Independent Identify Namespace data structure (CNS o8h) or in the Identify Namespace data structure for the specified NSID or the NVM Command Set Identify Namespace Data Structure (CNS ooh) NVMe Base Specification: Section 5.17.2.8: Figure 280: Bytes 07:04 - ANA Group Identifier (ANAGRPID) NVMe NVM Command Set Specification: Section 4.1.5.1: Figure 97: Bytes 92:95 ANA Group Identifier (ANAGRPID)
Type	Edm.Decimal	DWORD (4 bytes)
Description	The ANA group id for all namespaces within the domain.	The ANA Group Identifier associated with all namespaces in an ANA

	Redfish/Swordfish	NVMe / NVMe-oF
		Group described by an ANA Group Descriptor. All namespaces in an ANA Group described by an ANA Group Descriptor shall have the same ANA Group ID (ANAGroupID).
LongDescription	This shall contain the ANA group id which applies to all namespaces within the domain. This corresponds to the value in the ANAGroupId field in volume.	The ANA Group Identifier associated with all namespaces in an ANA Group described by an ANA Group Descriptor. When retrieved via the Identify Command (Command dword 11) For NSID other than FFFFFFFFF, this field indicates the ANA Group Identifier of the ANA group of which the namespace is a member. Each namespace that is attached to a controller that supports Asymmetric Namespace Access Reporting (refer to the CMIC field) shall report a valid ANAGRPID.
Optional		Optional
Notes		The ANA Group Identifier (ANAGRPID) for each ANA Group shall be unique within an NVM subsystem. If the controller does not support Asymmetric Namespace Access Reporting, then this field shall be cleared to Oh.

6.10.5.2 FirmwareImages

The mapping for Firmware Images is summarized in Table 244.

Table 244: FirmwareImages mapping

	Redfish/Swordfish	NVMe / NVMe-oF
Property	FirmwareImages	N/A
Type	Collection(SoftwareInventory.SoftwareInventory)	N/A
Description	Contains an array of pointers to available firmware images.	N/A
LongDescription	This property shall contain an array of pointers to	N/A

	Redfish/Swordfish	NVMe / NVMe-oF
	available firmware images.	
Mandatory	Mandatory	
Notes	This contains a pointer to another collection within the RF/SF service (the update service). Within this service, the firmware images may contain pointers to images corresponding to either NVMe device slots or to external firmware blobs.	

6.10.5.3 TotalDomainCapacityBytes

The mapping for TotalDomainCapacityBytes is summarized in Table 245.

Table 245: TotalDomainCapacityBytesmapping

	Redfish/Swordfish	NVMe / NVMe-oF
Property	TotalDomainCapacityBytes	Retrieved in the Identify Command For an NVM subsystem that does not support multiple domains, the capacity information reported in the TNVMCap field of the Identify Controller data structure (CNS 01h) for the controller processing the command. For an NVM subsystem that supports multiple domains, the Identify command may be used to access the Domain List data structure (CNS 18h) to determine the domains that are accessible by the controller and the Total Domain Capacity for each of those domains. For an NVM subsystem that does not support multiple domains: NVMe Base Specification: Section 5.17.2.1: Figure 275: Bytes 295:280 - Total NVM Capacity (TNVMCAP) For an NVM subsystem that supports multiple domains: Section 5.17.2.17: Figure 286 - Domain List; select the entry for the Domain beginning at Byte 128 (domain entries are 256 Bytes in length) and retrieving the Total Domain Capacity for the Domain (Bytes 16:31) in the

	Redfish/Swordfish	NVMe / NVMe-oF
		Domain Attributes Entry data structure
Type	Edm.Int64	Bytes (16)
Description	The total capacity in bytes of this NVMe Domain.	Indicates the total NVM capacity in this Domain.
LongDescription	This property shall contain the total capacity in bytes of this NVMe Domain.	For an NVM subsystem that does not support multiple domains: This field indicates the total NVM capacity that is accessible by the controller. For an NVM subsystem that supports multiple domains: This field indicates the total NVM capacity in this Domain.
Mandatory		For an NVM subsystem that does not support multiple domains: Total NVM Capacity (TNVMCAP) is mandatory if the Namespace Management capability is supported or if the Capacity Management capability is supported. For an NVM subsystem that supports multiple domains: The Domain List is Mandatory for controllers that support Capacity Management in an NVM subsystem that supports multiple domains.
Notes		

6.10.5.4 UnallocatedDomainCapacityBytes

The mapping for UnallocatedDomainCapacityBytes is summarized in Table 246.

Table 246: UnallocatedDomainCapacityBytes

	Redfish/Swordfish	NVMe / NVMe-oF
Property	UnallocatedDomainCapacityBytes	Retrieved in the Identify Command For an NVM subsystem that does not support multiple domains, the capacity information reported in the Unallocated NVM Capacity (UNVMCAP) field of the Identify Controller data structure (CNS 01h) for the controller processing the command.

	Redfish/Swordfish	NVMe / NVMe-oF
		For an NVM subsystem that supports multiple domains, the Identify command may be used to access the Domain List data structure (CNS 18h) to determine the domains that are accessible by the controller and the Unallocated Domain Capacity for each of those domains. For an NVM subsystem that does not support multiple domains: NVMe Base Specification: Section 5.17.2.1: Figure 275: Bytes 296: 311 - Unallocated NVM Capacity (UNVMCAP) For an NVM subsystem that supports multiple domains: Section 5.17.2.17: Figure 286 - Domain List; select the entry for the Domain beginning at Byte 128 (domain entries are 256 Bytes in length) and retrieving the Unallocated Domain Capacity for the Domain (Bytes 32:47) in the Domain Attributes Entry data structure
Type Description	Edm.Int64 The total capacity in bytes of this	Bytes (16) Indicates the unallocated NVM
_	NVMe Domain.	capacity in this Domain.
LongDescription	This property shall contain the total capacity in bytes of this NVMe Domain.	For an NVM subsystem that does not support multiple domains: This field indicates the unallocated NVM capacity that is accessible by the controller. For an NVM subsystem that supports multiple domains: This field indicates the total NVM capacity in this Domain.
Mandatory		For an NVM subsystem that does not support multiple domains: Unallocated NVM Capacity (UNVMCAP) is mandatory if the Namespace Management capability is supported or if the Capacity Management capability is supported.

	Redfish/Swordfish	NVMe / NVMe-oF
		For an NVM subsystem that supports multiple domains: The Domain List and the Unallocated Domain Capacity for the domain is Mandatory for controllers that support Capacity Management in an NVM subsystem that supports multiple domains (refer to section 3.2.4).
Notes		

6.10.5.5 MaximumCapacityPerEnduranceGroupBytes

The mapping for MaximumCapacityPerEnduranceGroupBytes is summarized in Table 247.

Table 247: MaximumCapacityPerEnduranceGroupBytes

	Redfish/Swordfish	NVMe / NVMe-oF
Property	MaximumCapacityPerEnduranceGroupBytes	The list of Endurance Groups may be retrieved in the Identify Command with the Endurance Group ID CNS value (19h) The Total Endurance Group Capacity (TEGCAP) may be retrieved in the Endurance Group Log Page (Log ID 09h) by supplying a valid Endurance Group ID NVMe Basse Specification 2.0 Section 5.16.1.0: Figure 217 - Total Endurance Group Capacity (TEGCAP): Bytes 160:175)
Туре	Edm.Int64	Bytes (16)
Description	The maximum capacity per endurance group in bytes of this NVMe Domain.	
LongDescription	This property shall contain the maximum capacity per endurance group in bytes of this NVMe Domain.	
Optional		Optional: An NVM

	Redfish/Swordfish	NVMe / NVMe-oF
		subsystem that does not support multiple Endurance Groups does not require reporting of Endurance Groups
Notes		

$6.10.5.6\ Max Name spaces Supported Per Controller$

The mapping for ${\tt MaxNamespacesSupportedPerController}$ is summarized in Table 248.

Table 248: MaxNamespacesSupportedPerController

	Redfish/Swordfish	NVMe / NVMe-oF
Property	MaxNamespacesSupportedPerController	Retrieved in the Identify Command NVM Spec Property / Field: Identify Controller Data Structure, I/O Command Set Independent / Maximum I/O Domain Namespace Attachments (MAXDNA) NVMe Base Specification 2.0: Section 5.17.2.1: Figure 275: Identify – Identify Controller Data Structure, I/O Command Set Independent: Bytes 559:544 - Maximum I/O Domain Namespace Attachments (MAXDNA)
Type	Edm.Decimal	Bytes (4)
Description	The maximum number of namespace attachments of this NVMe Domain.	The maximum of the sum of the number of namespaces attached to each I/O controller in the Domain.
LongDescription	This property shall contain the maximum number of namespace attachments supported in this NVMe Domain. If there are no limits imposed, this property should not be implemented.	The maximum of the sum of the number of namespaces attached to each I/O controller in the Domain.

	Redfish/Swordfish	NVMe / NVMe-oF
Optional		Optional
Notes		If this field is cleared to oh, then no maximum is specified. The value of this field shall be the same value for all I/O controllers in the Domain.

6.11 Drive

The Redfish/Swordfish Drive schema represent the physical attributes of an NVMe drive object.

6.11.1 Mockup

The following mockup shows a sample representation of the Volume schema used to represent an NVM Namespace.

```
"@odata.type": "#Drive.v1 17 0.Drive",
"Id": "OTHGROKP",
"Name": "Drive 1",
"Status": {
    "State": "Enabled",
    "Health": "OK"
},
"StatusIndicator": "OK",
"CapacityBytes": 300067890136,
"ConfigurationLock": "Partial",
"TargetConfigurationLockLevel": "Baseline",
"NVMe": {
    "ConfigurationLockState": {
    "FirmwareCommit": "Unlocked",
    "Lockdown": "Locked",
    "SecureSend": "LockdownUnsupported",
    "FirmwareImageDownload": "LockdownUnsupported",
    "VPDWrite": "CommandUnsupported"
"FailurePredicted": false,
"Protocol": "SAS",
"MediaType": "HDD",
"Manufacturer": "HDD-Company",
"SerialNumber": "OTHGROKP",
"PartNumber": "HUC156030CSS200",
"Identifiers": [
```

```
"DurableNameFormat": "NAA",
        "DurableName": "300062B202B21849"
"RotationSpeedRPM": 15000,
"BlockSizeBytes": 512,
"NegotiatedSpeedGbs": 12,
"Metrics": {
  "@odata.id": "/redfish/v1/Chassis/StorageEnclosure1/Drives/OTHGROKP/Metrics"
"Links": {
   "Volumes": [
            "@odata.id": "/redfish/v1/Systems/Sys-1/Storage/
    DirectAttachStorageSystem/Volumes/Volume1"
    ],
    "StoragePools": [
            "@odata.id": "/redfish/v1/Systems/Sys-1/Storage/
    DirectAttachStorageSystem/StoragePools/ SimpleSystemPool"
},
"@odata.id": "/redfish/v1/Chassis/StorageEnclosure1/Drives/OTHGROKP",
"@Redfish.Copyright": "Copyright 2015-2025 SNIA. All rights reserved."
```

6.11.2 Property Mapping

6.11.2.1 Actions. #Drive. Reset

The mapping for Actions. #Drive. Reset is summarized in Table 249.

Table 249: Actions. #Drive. Reset mapping

	Redfish/Swordfish	NVMe / NVMe-oF
Property	Actions.#Drive.Reset	NVM Spec Property / Field: Set Property Command / NSSR: NVM Subsystem Reset (Controller Property Offset 20h) NSSD: NVM Subsystem Shutdown (Controller Property Offset 64h)
		NVM Spec: Section:Figure NVMe 2.0: Section 3.1.3: Figure 35:

	Redfish/Swordfish	NVMe / NVMe-oF
		Offset 20h and 64h Further information on NVM Subsystem Reset Control (NSSRC): NVMe 2.0: Section 3.1.3.7: Figure 48 and NVM Subsystem Shutdown Control (NSSD): NVMe 2.0: Section 3.1.3.20: Figure 61
Type	Action (Special form of POST)	NVMe Administrative command
Description	This action resets this drive.	This is used to initiate a controller reset or shutdown depending on the control offset used.
LongDescription	This action shall reset this drive.	NVM Subsystem Reset Control (NSSRC): A write of the value 4E564D65h ("NVMe") to this field initiates an NVM Subsystem Reset. NVM Subsystem Shutdown Control (NSSC): A write of the value 4E726D6Ch ("Nrml") to this field initiates a normal NVM Subsystem Shutdown on every controller (in the domain associated with the controller when CAP.CPS is set to 10b as specified in section 3.6.3.1; or • in the NVM subsystem when CAP.CPS is set to 11b in the NVM subsystem as specified in section 3.6.3.2. A write of the value 41627074h ("Abpt") to this field initiates an abrupt NVM subsystem shutdown on every controller: • in the domain associated with the controller when CAP.CPS is set to 10b as specified in section 3.6.3.1; in the NVM subsystem when CAP.CPS is set to 11b in the NVM subsystem
Mandatory	Optional Mandatory for NVMe Drives	Optional
Notes	This action has a mandatory property of "ResetType", which can be any of On /ForceOff / GracefulShutdown /GracefulRestart	Usage: A normal NVM Subysystem shutdown maps to GracefulShutdown; Subsystem Reset maps to ForceRestart; abrupt

Redfish/Swordfish	NVMe / NVMe-oF
/ Nmi /ForceRestart /ForceOn	Subsystem Shutdown maps to
/PushPowerButton /PowerCycle.	ForceOff. If an implementation that
	supports the functionality, then they
	may implement PowerCycle.

6.11.2.2 Actions.#Drive.SecureErase

The mapping for Actions. #Drive. SecureErase is summarized in Table 250.

Table 250: Actions. #Drive. Secure Erase mapping

	Redfish/Swordfish	NVMe / NVMe-oF
Property	Actions.#Drive.SecureErase	NVM Spec Property / Field: Sanitize Operation NVM Spec: Section:Figure NVM Base Specification 2.0: 5.24 Sanitize Command NVM Base Specification 2.0: Section 8.21 Sanitize Operations NVM Base Specification 2.0: Annex A "Sanitize Operation Considerations (Informative)"
Type	Action (Special form of POST)	NVMe Administrative command
Description	This action securely erases the contents of the drive.	The sanitize administrative command operation makes all user data previously written to the device inaccessible.
LongDescription	This action shall securely erase the drive.	The Sanitize command is used to start a sanitize operation or to recover from a previously failed sanitize operation. All user data in the NVM subsystem is altered such that recovery of the previous user data from any cache or the non-volatile media is not possible.
Mandatory	Mandatory	Optional
Notes	The action parameter SanitizationType supported are: BlockErase, CryptographicErase, and Overwrite. When Overwrite is used, OverwritePasses must also be	Maps to sanitize. Implementation can support any variant. The sanitize operation types that may be supported are Block Erase, Crypto Erase, and Overwrite. All

Redfish/Swordfish	NVMe / NVMe-oF
specified.	sanitize operations are processed in the background (i.e., completion of the Sanitize command does not
	indicate completion of the sanitize operation)

6.11.2.3 Assembly.BinaryDataURI

The mapping for Assembly.BinaryDataURI is summarized in Table 251.

Table 251: Assembly.BinaryDataURI mapping

	Redfish/Swordfish	NVMe / NVMe-oF
Property	Assembly.BinaryDataURI	N/A
Type	String	N/A
Description	The URI at which to access an image of the assembly information.	N/A
LongDescription	This property shall contain the URI at which to access an image of the assembly information, using the Redfish protocol and authentication methods. The Service provides this URI for the download of the OEM-specific binary image of the assembly data. An HTTP GET from this URI shall return a response payload of MIME time application/octet-stream. If the service supports it, an HTTP PUT to this URI shall replace the binary image of the assembly.	N/A
Mandatory	Recommended	
Notes		N/A for NVMe 2.0

6.11.2.4 BlockSizeBytes

The mapping for BlockSizeBytes is summarized in Table 252.

Table 252: BlockSizeBytes mapping

	Redfish/Swordfish	NVMe / NVMe-oF
Property	BlockSizeBytes	NVM Spec Property / Field: Formatted LBA Size (FLBAS) retrieved in some Identify Namespace data structures for the specified NSID or the common namespace capabilities for the NVM Command Set (CNS ooh). Refer to the applicable NVMe I/O Command Set specification for details. For NVMe I/O Command Sets that don't define this field, it is considered reserved NVM Spec: Section:Figure NVMe NVM Command Set Specification 1.0b: Section 4.1.5.1: FIgure 97: Bytes 26 - Formatted LBA Size (FLBAS) and uses the Number LBA Formats (NBLAF) field defined in Section 4.1.5.1: FIgure 97: Bytes 25 (Number of LBA Formats) NVM Express NVM Zoned Namespace Command Set Specification 1.1b: Section A.5: Figure 53 (Size and Capacity Fields): Bytes 26.
Type	Int64	Int-64
Description	The size, in bytes, of the smallest addressable unit, or block.	The LBA data size & metadata size combination that the namespace has been formatted with.
LongDescription	This property shall contain size of the smallest addressable unit of the associated drive or device.	This field indicates the LBA data size & metadata size combination that the namespace has been formatted with.
Mandatory	Mandatory	Only Mandatory / applicable for the NVM Command Set and I/O Command Sets based on the NVM Command Set. Prohibited for all other I/O Command Sets.
Notes		Refer to the applicable NVMe I/O Command Set specification for

Redfish/Swordfish	NVMe / NVMe-oF
	details. For NVMe I/O Command Sets that don't define this field, it is considered reserved.
	For NVM Express Command Sets that Support Blocks: Bits 6:5 indicate the most significant 2 bits of the Format Index of the supported LBA Format indicated in this data structure that was used to format the namespace. If the NLBAF field is less than or equal to 16, then the host should ignore these bits. Bit 4 indicates whether or not the metadata is transferred at the end of the data LBA, creating an extended data LBA. (note: Bit 4 is not applicable when there is no metadata). Bits 3:0 indicate the least significant 4 bits of the Format Index of the supported LBA Format indicated in this data structure that was used to format the namespace.

$6.11.2.5\ Capable Speed Gpbs$

The mapping for CapableSpeedGpbs is summarized in Table 253.

Table 253: CapableSpeedGpbs mapping

	Redfish/Swordfish	NVMe / NVMe-oF
Property	CapableSpeedGpbs	NVM Spec Property / Field: PCI Express Link Capabilities / PXCAP+Ch NVM Spec: Section:Figure NVMe PCIe Transport Specification 1.0b: 3.8.5.6: Figure 53: Bits 00:03
Type	Decimal	
Description	The speed, in gigabit per second (Gbit/s), at which this drive can	indicates the supported Link speed(s) of the associated port.

	Redfish/Swordfish	NVMe / NVMe-oF
	communicate to a storage controller in ideal conditions.	
LongDescription	This property shall contain fastest capable bus speed, in gigabit per second (Gbit/s), of the associated drive.	This field indicates the supported Link speed(s) of the associated port.
Mandatory	Mandatory	Mandatory
Notes		For NVMe-oF this is not specified; use the value for the highest supported native capability.

6.11.2.6 CapacityBytes

The mapping for CapacityBytes for drives supporting only a single namespace (no or default endurance group / set only) is summarized in Table 254.

Table 254: CapacityBytes for single namespace mapping

	Redfish/Swordfish	NVMe / NVMe-oF
Property	CapacityBytes	NVM Spec Property / Field: — Identify Command / Identify Namespace Data Structure (CNS ooh), NVM Command Set / Namespace Size (NSZE) NVM Spec: Section:Figure NVMe 2.0: 5.17.1: FIgure 273: CNS Value ooh NVM Command Set Specification 1.0b: 4.1.5.1: Figure 97: Bytes 00:07
Type	Int64	
Description	The size, in bytes, of this drive.	The total size of the NVM allocated its namespace.
LongDescription	This property shall contain the raw size, in bytes, of the associated drive.	The total size of the NVM allocated to this namespace in logical blocks. The value is in bytes. This field shall be supported if the Namespace Management capability is supported. This field may not correspond to the logical block size multiplied by the Namespace Size field. Due to thin provisioning or

	Redfish/Swordfish	NVMe / NVMe-oF
		other settings (e.g., endurance), this field may be larger or smaller than the Namespace Size reported.
Mandatory	Mandatory	Optional
Notes	Reporting capacity in bytes is the Redfish and Swordfish standard mechanism.	

The mapping for Capacity Bytes for drives supporting multiple names paces is summarized in Table 255.

Table 255: CapacityBytes for multiple namespace mapping

	Redfish/Swordfish	NVMe / NVMe-oF
Property	CapacityBytes	NVM Spec Property / Field: Endurance Group Information Log (Log ID 09h) / Total Endurance Group Capacity (TEGCAP) NVM Spec: Section:Figure NVMe 2.0: 5.16.1.10: Figure 217: Bytes 160: 175
Type	Int64	16 Bytes
Description	The number of bytes currently allocated by the storage system in this data store for this data type.	indicates the total NVM capacity in this Endurance Group.
LongDescription	The value shall be the number of bytes currently allocated by the storage system in this data store for this data type.	This field indicates the total NVM capacity in this Endurance Group.
Mandatory	Mandatory	No
Notes		This value is in bytes

6.11.2.7 ConfigurationLock

The mapping for ConfigurationLock is summarized in Table 256.

Table 256: ConfigurationLock mapping

	Redfish/Swordfish	NVMe / NVMe-oF
Property	ConfigurationLock	NVM Spec: Property / Field: NVMe 2.od: Identify Command /

	Redfish/Swordfish	NVMe / NVMe-oF
		Identify Controller data structure (CNS 01h) - Optional Admin Command Support (OACS) NVM Spec: Section:Figure NVMe 2.0d: Section 5.17.2.1: Figure 275 - 257:256, Bit 10) Get log page specifying the Command and Feature Lockdown (Log Page Identifier 14h) NVM Spec: Section:Figure NVMe 2.0d: Section 5.16.1.20
Type	enum (ConfigurationLock)	Log Page
Description	The ConfigurationLock, TargetConfigurationLockLevel, and ConfigurationLockState properties are jointly used to manage lockdown of NVMe devices.	The Lockdown command is used to control the Command and Feature Lockdown capability which configures the prohibition or allowance of execution of the specified command or Set Features command targeting a specific Feature Identifier. After a successful completion of a Lockdown command prohibiting a command or Feature Identifier, all controllers, if applicable, and all management endpoints, if applicable, in the NVM subsystem behave as requested.
LongDescription	This has three states: Enabled, Disabled, and Partial. • Enabled: All supported properties, as reported in the ConfigurationLockState, that are part of the TargetConfigurationLockLevel are locked. • Disabled: All supported properties, as reported in the ConfigurationLockState, that are part of the TargetConfigurationLockState, that are part of the TargetConfigurationLockLevel are unlocked.	Command and Feature Lockdown is used to prohibit the execution of commands submitted to NVM Express controllers and/or Management Endpoints in an NVM subsystem. Commands and Feature Identifiers are defined with the following scopes: • Admin Command Set commands defined by the Opcode field; • Set Features command features defined by the Feature Identifier field; • Management Interface

	Redfish/Swordfish	NVMe / NVMe-oF
	• Partial: The properties, as reported in the ConfigurationLockState, that are part of the TargetConfigurationLockLevel are not consistently locked or unlocked. Services shall reject modification requests that contain the value Partial.	Command Set commands defined by the Opcode field; and • PCIe Command Set commands defined by the Opcode field (refer to the NVM Express Management Interface Specification).
Mandatory	Optional	Mandatory to implement OACS; Lockdown feature is optional.
Notes	This property is a duplicate of the property in the Subsystem, and should reflect that state. See section Mapping NVMe Command and Feature Lockdown to "ConfigurationLocked" for detailed behavior and mapping description.	

6.11.2.8 Description

The mapping for Description is summarized in Table 257.

Table 257: Description mapping

	Redfish/Swordfish	NVMe / NVMe-oF
Property	Description	N/A
Type	String	N/A
Description	The description of this resource.	N/A
LongDescription	This object represents the description of this resource. The resource values shall comply with the Redfish Specification-described requirements.	N/A
Mandatory	Mandatory	
Notes	In Redfish, Description is a read- only field.	

6.11.2.9 EncryptionAbility

The mapping for EncryptionAbility is summarized in Table 258.

Table 258: EncryptionAbility mapping

	Redfish/Swordfish	NVMe / NVMe-oF
Property	EncryptionAbility	N/A
Type	Enum (EncryptionAbility)	N/A
Description	The encryption ability of this drive.	N/A
LongDescription	This property shall contain the encryption ability for the associated drive.	N/A
Mandatory	Mandatory	
Notes	Required when encryption is supported. Available values: None/ SelfEncryptingDrive/Other	Maps to vendor capabilities.

6.11.2.10 EncryptionStatus

The mapping for EncryptionStatus is summarized in Table 259.

Table 259: EncryptionStatus mapping

	Redfish/Swordfish	NVMe / NVMe-oF
Property	EncryptionStatus	N/A
Type	Drive.EncryptionStatus	N/A
Description	The status of the encryption of this drive.	N/A
LongDescription	This property shall contain the encryption status for the associated drive.	N/A
Mandatory	Optional Mandatory when EncryptionAbility != None	
Notes	Must be implemented and set when Encryption is enabled (EncryptionAbility will indicate encryption capability type.) Possible values: Unlocked/locked/foreign/unencrypted	Set according to vendor specs / mapping.

6.11.2.11 FailurePredicted

The mapping for FailurePredicted is summarized in Table 260.

Table 260: FailurePredicted mapping

	Redfish/Swordfish	NVMe / NVMe-oF
Property	FailurePredicted	NVM Spec: Property / Field: – Persistent Event Log Log Identifier oDh) / NVM Subsystem Hardware Error Event (Event Type o5h) NVM Spec: Section:Figure NVMe 2.0: 5.16.1.14: Persistent Event Log (Log Identifier oDh) / Figure 224: Get Log Page – Persistent Event Log (Log Identifier oDh) NVMe 2.0: 5.16.1.14.1.5: FIgure 232: NVM Subsystem Hardware Error Event Format: Bytes 00:01 (NVM Subsystem Hardware Error Event Code)
Туре	Boolean	If any of the NVM Subsystem Hardware Events exist then this is a binary 'true'
Description	An indication of whether this drive currently predicts a failure in the near future.	The Persistent Event Log page contains information about significant events not specific to a particular command.
LongDescription	This property shall indicate whether this drive currently predicts a manufacturer-defined failure.	The Persistent Event Log page contains information about significant events not specific to a particular command. The information in this log page shall be retained across power cycles and resets.
Mandatory	Recommended	Optional for Admin and I/O Controllers. Prohibited for Discovery Controllers
Notes	Implements the results of the SMART log data.	Reference NVMe 2.0: Section 5.16.1.14.1.5 Figure 233 for possible NVM Subsystem Hardware Error

Redfish/Swordfish	NVMe / NVMe-oF
	Event Codes

6.11.2.12 Identifiers

The mapping for Identifiers is summarized in Table 261.

Table 261: Identifiers mapping

	Redfish/Swordfish	NVMe / NVMe-oF
Property	Identifiers	N/A
Type	Collection(Resource.Identifier)	N/A
Description	The Durable names for the subsystem.	N/A
LongDescription	This property shall contain a list of all known durable names for the associated subsystem.	N/A
Mandatory	Mandatory	
Notes	This is an array of unique identifiers for the NVM Subsystem.	This is an array of unique identifiers for the NVM Subsystem

${\bf 6.11.2.13}\ Identifiers. Durable Name Format$

The mapping for Identifiers.DurableNameFormat is summarized in Table 262.

Table 262: Identifiers.DurableNameFormat mapping

	Redfish/Swordfish	NVMe / NVMe-oF
Property	Identifiers.DurableNameFormat	N/A
Type	Resource.v1_1_0.DurableNameFormat	N/A
Description	The format of the Durable names for the subsystem.	N/A
LongDescription	This specifies the format of the associated NVM Subsystem NVMe Qualified Name of type NQN. Support for this field is mandatory if the controller supports revision 1.2.1 or later as indicated in the Version register (refer to section 3.1.2).	N/A
Mandatory	Optional	

	Redfish/Swordfish	NVMe / NVMe-oF
Notes	This is an enum with multiple	
	potential values. For this particular	
	usage in Subsystem, there will only be	
	one instance populated, of type NQN.	

6.11.2.14 Identifiers.DurableName

The mapping for Identifiers.DurableName is summarized in Table 263.

Table 263: Identifiers.DurableName mapping

	Redfish/Swordfish	NVMe / NVMe-oF
Property	Identifiers.DurableName	NVM Spec: Property / Field: NVMe 2.0: Identify Command / Identify Controller data structure (CNS 01h) / NVM Subsystem NVMe Qualified Name (SUBNQN) NVM Spec: Section:Figure NVMe 2.0: Section 5.17.2.1: Figure 275 - Bytes 768 - 1023)
Туре	Edm.String	UTF-8 null-terminated string. Refer to NVMe 2.0: Section 4.5.1 Unique Identifier
Description	The format of the Durable names for the subsystem.	NVM Subsystem NVMe Qualified Name (SUBNQN)
LongDescription	This specifies the NVM Subsystem NVMe Qualified Name as a UTF-8 null-terminated string. Refer to NVMe Base Specification, section 7.9, for the definition of NVMe Qualified Name. Support for this field is mandatory if the controller supports revision 1.2.1 or later as indicated in the Version register (refer to section 3.1.2).	Used to uniquely describe a host or NVM subsystem for the purposes of identification and authentication.
Mandatory	Optional	Support for this field is mandatory if the controller supports revision 1.2.1 or later as indicated in the Controller Properties Version register (refer to section 3.1.3), Figure 35, Offset 8h.
Notes	For this particular usage in	

Redfish/Swordfish	NVMe / NVMe-oF
Subsystem, there will only be one instance populated in the identifiers array.	

6.11.2.15 IndicatorLED

The mapping for IndicatorLED is summarized in Table 264.

Table 264: IndicatorLED mapping

	Redfish/Swordfish	NVMe / NVMe-oF
Property	IndicatorLED	N/A
Type	Boolean	N/A
Description	An indication of whether this drive currently predicts a failure in the near future.	N/A
LongDescription	This property shall indicate whether this drive currently predicts a manufacturer-defined failure.	N/A
Mandatory	Do Not Implement	
Notes	This property has been deprecated. See guidance / implement the LocationIndicatorActive property instead.	

6.11.2.16 Links. Volumes

The mapping for Links. Volume is summarized in Table 265.

Table 265: Links. Volume mapping

	Redfish/Swordfish	NVMe / NVMe-oF
Property	Links.Volume	N/A
Type	Collection(Volume.Volume)	N/A
Description	An array of links to the volumes that this drive either wholly or only partially contains.	N/A
LongDescription	This property shall contain an array of links to resources of type Volume with which this drive is associated.	N/A

	Redfish/Swordfish	NVMe / NVMe-oF
	This property shall include all volume resources of which this drive is a member and all volumes for which this drive acts as a spare if the hot spare type is Dedicated.	
Mandatory	Mandatory	
Notes	This array shall contain links to all namespaces associated with this physical drive.	

6.11.2.17 Links.Volumes@odata.count

The mapping for Links. Volumes@odata.count is summarized in Table 266.

Table 266: Links.Volumes@odata.count mapping

	Redfish/Swordfish	NVMe / NVMe-oF
Property	Links.Volumes@odata.count	N/A
Type	(odata property)int64	N/A
Description	Count of the number of items in the Links.Volume array.	N/A
LongDescription		N/A
Mandatory	Mandatory	
Notes		The number of namespaces is available from NVMe on a per controller basis.

6.11.2.18 Location

The mapping for Location is summarized in Table 267.

Table 267: Location mapping

	Redfish/Swordfish	NVMe / NVMe-oF
Property	Location	N/A
Type	Collection(Resource.Location)	N/A
Description	The location of the drive.	N/A
LongDescription	This property shall contain location	N/A

	Redfish/Swordfish	NVMe / NVMe-oF
	information of the associated drive.	
Mandatory	Do Not Implement	
Notes	This property has been deprecated. See guidance / implement the PhysicalLocation property instead.	

6.11.2.19 LocationIndicatorActive

The mapping for LocationIndicatorActive is summarized in Table 268.

Table 268: LocationIndicatorActive mapping

	Redfish/Swordfish	NVMe / NVMe-oF
Property	LocationIndicatorActive	N/A
Type	Boolean	N/A
Description	An indicator allowing an operator to physically locate this resource.	N/A
LongDescription	This property shall contain the state of the indicator used to physically identify or locate this resource. A write to this property shall update the value of IndicatorLED in this resource, if supported, to reflect the implementation of the locating function.	N/A
Mandatory	Recommended	
Notes	This property replaces the IndicatorLED, which has been deprecated.	Comes from vendor.

6.11.2.20 Manufacturer

The mapping for Manufacturer is summarized in Table 269.

Table 269: Manufacturer mapping

	Redfish/Swordfish	NVMe / NVMe-oF
Property	Manufacturer	NVM Spec Property / Field: Identify Command / Identify Controller Data structure (CNS 01h)

	Redfish/Swordfish	NVMe / NVMe-oF
		/ PCI Vendor ID (VID) NVM Spec: Section: Figure NVMe 2.0: Section 5.17.2.1: Figure 275: Bytes 00:01
Туре	String	16-bit number in little endian format.
Description	The manufacturer of this drive.	The company vendor identifier
LongDescription	This property shall contain the name of the organization responsible for producing the storage controller. This organization might be the entity from whom the storage controller is purchased, but this is not necessarily true.	The company vendor identifier that is assigned by the PCI SIG. This is the same value as reported in the ID register
Mandatory	Recommended	Mandatory
Notes		End clients expect to see the name of the company (e.g.; Contoso, BestVendor). While the value may be filled from the IdentifyController PCI Vendor ID or SubsystemID field, it would be preferable to have this filled with the actual string value of the company name.

6.11.2.21 MediaType

The mapping for MediaType is summarized in Table 270.

Table 270: MediaType mapping

	Redfish/Swordfish	NVMe / NVMe-oF
Property	MediaType	N/A
Type	enum (MediaType)	N/A
Description	The type of media contained in this Drive.	N/A
LongDescription	This property shall contain the type of media contained in the associated drive.	N/A
Mandatory	Mandatory	

	Redfish/Swordfish	NVMe / NVMe-oF
Notes	Possible values: HDD/SSD/SMR.	NVMe SSD Drives to report SSD.

6.11.2.22 Metrics

The mapping for Metrics is summarized in Table 271.

Table 271: Metrics mapping

	Redfish/Swordfish	NVMe / NVMe-oF
Property	Metrics	The DriveMetrics object contains multiple properties that map to NVMe properties, but the object itself does not have a direct mapping.
Type	DriveMetrics.DriveMetrics	
Description	The link to the metrics associated with this drive.	
LongDescription	This property shall contain a link to the metrics associated with this drive.	
Mandatory	Optional	
Notes		

6.11.2.23 Model

The mapping for Model is summarized in Table 272.

Table 272: Model mapping

	Redfish/Swordfish	NVMe / NVMe-oF
Property	Model	NVM Spec Property / Field: Identify Command / Identify Controller Data Structure (CNS 01h) / Model Number (MN) NVM Spec: Section: Figure NVMe 2.0: Section 5.17.2.1: Figure 275: Bytes 24:63
Туре	String	String
Description	The model number for the Drive.	Model Number (MN)
LongDescription	This property shall contain the name	Contains the model number for the

	Redfish/Swordfish	NVMe / NVMe-oF
	by which the manufacturer generally refers to the Drive.	NVM subsystem that is assigned by the vendor as an ASCII string.
Mandatory	Mandatory	
Notes		Refer to NVMe Base specification 2.0 section 4.5.1 for unique identifier requirements. Refer to NVMe Base specification 2.0 section 1.4.2 for ASCII string requirements.

6.11.2.24 Multipath

The mapping for Multipath is summarized in Table 273.

Table 273: Multipath mapping

	Redfish/Swordfish	NVMe / NVMe-oF
Property	Multipath	NVM Spec Property / Field: Identify Command / Idnetify Controller Data Structure (CNS 01h) / Controller Multi-Path I/O and Namespace Sharing Capabilities NVM Spec: Section:Figure NVMe 2.0: Section 5.17.2.1: Figure 275: Byte 76
Type	Boolean	N/A
Description	An indication of whether the drive is accessible from multiple paths.	This field specifies multi-path I/O and namespace sharing capabilities of the controller and NVM subsystem
LongDescription	This property shall indicate whether the drive is accessible by an initiator from multiple paths allowing for failover capabilities upon a path failure.	Bits 7:4 are reserved. Bit 3 if set to '1', then the NVM subsystem supports Asymmetric Namespace Access Reporting (refer to section NVMe Base Specification 2.0 section 8.1). If cleared to '0', then the NVM subsystem does not support Asymmetric Namespace Access Reporting. Bit 2 if set to '1', then the controller is associated with an SR-IOV Virtual Function. If cleared to '0', then the

	Redfish/Swordfish	NVMe / NVMe-oF
		controller is associated with a PCI Function or a Fabrics connection. Bit 1 if set to '1', then the NVM subsystem may contain two or more controllers. If cleared to '0', then the NVM subsystem contains only a single controller. As described in refer to section NVMe Base Specification 2.0 section 2.4.1, an NVM subsystem that contains multiple controllers may be used by multiple hosts, or may provide multiple paths for a single host. Bit o if set to '1', then the NVM subsystem may contain more than one NVM subsystem port. If cleared to '0', then the NVM subsystem contains only a single NVM subsystem port.
Mandatory	Recommended Mandatory if drive is dual-ported.	Admin: Optional I/O: Optional Discovery: Reserved
Notes		

6.11.2.25 Name

The mapping for Name is summarized in Table 274.

Table 274: Name mapping

	Redfish/Swordfish	NVMe / NVMe-oF
Property	Name	N/A
Type	String	N/A
Description	The name of the resource or array member.	N/A
LongDescription	This object represents the name of this resource or array member. The resource values shall comply with the Redfish Specification-described requirements. This string value shall be of the 'Name' reserved word	N/A

	Redfish/Swordfish	NVMe / NVMe-oF
	format.	
Mandatory	Mandatory	
Notes	In Redfish, Name is a read-only field.	

$6.11.2.26\ Negotiated Speed Gbps$

The mapping for NegotiatedSpeedGbps is summarized in Table 275.

Table 275: NegotiatedSpeedGbps mapping

	Redfish/Swordfish	NVMe / NVMe-oF
Property	NegotiatedSpeedGbps	For NVMe: NVM Spec Property / Field: : For PCIe Transport: Offset PXCAP + Ch: PXLCAP – PCI Express Link Capabilities / Supported Link Speeds (SLS) NVM Spec: Section: Figure For PCIe Transport: NVM Express PCIe Transport Specification 1.0b: section 3.8.5.6: Figure 53: Bytes 03:00 For NVMe-oF: Not Applicable
Type	Decimal	
Description	The speed, in gigabit per second (Gbit/s), at which this drive currently communicates to the storage controller.	This field indicates the supported Link speed(s) of the associated port
LongDescription	This property shall contain current bus speed, in gigabit per second (Gbit/s), of the associated drive.	Supported Link Speeds
Mandatory	Mandatory	For NVMe: Required For NVMe-oF: DNI
Notes		For PCIe, this is in the PCIe link capabilities For NVMe-oF this is not specified; use the value for the native capability.

$6.11.2.27\ NVMe. NVMe Configuration Lock State$

The mapping for NVMe.NVMeConfigurationLockState is summarized in Table 276.

Table 276: NVMe.NVMeConfigurationLockState mapping

	Redfish/Swordfish	NVMe / NVMe-oF
Property	NVMe.NVMeConfigurationLockState	N/A (Sub-properties map to NVMe Command and Feature Lockdown)
Type	ComplexType	N/A
Description	Set of configurable features that are able to be locked on an NVMe Subsystem, and their current lock state.	
LongDescription		
Mandatory	Optional	
Notes	See section Mapping NVMe Command and Feature Lockdown to "ConfigurationLocked" for detailed behavior and mapping description.	

6.11.2.28 NVMe.NVMeConfigurationLockState.FirmwareCommit

The mapping for NVMe.NVMeConfigurationLockState.FirmwareCommit is summarized in Table 277.

Table 277: NVMe.NVMeConfigurationLockState.FirmwareCommit mapping

	Redfish/Swordfish	NVMe / NVMe- oF
Property	NVMe.NVMeConfigurationLockState.FirmwareCommit	NVM Spec: Property / Field: NVMe 2.od: Identify Command / Identify Controller data structure (CNS O1h) - Optional

	Redfish/Swordfish	NVMe / NVMe- oF
		Admin Command Support (OACS) NVM Spec: Section:Figure NVMe 2.od: Section 5.17.2.1: Figure 275 - 257:256, Bytes 13:08)
		Get log page specifying the Command and Feature Lockdown (Log Page Identifier 14h) NVM Spec: Section:Figure NVMe 2.od: Section 5.16.1.20 (Figure 260)
Type	Drive.v1_20_o.ConfigLockOptions • Unlocked: Command is supported, able to be locked, and the current state is unlocked. • Locked: Command is supported, able to be locked, and the current state is locked. • LockdownUnsupported: Command is supported, able to be locked, and the current state is locked. • CommandUnsupported: Command is not supported, therefore lockdown does not apply.	Log Page
Description	Ability to perform the NVMe defined FirmwareCommit command.	If the FirmwareCommit feature is able to be locked down, it's corresponding opcode, 10h, will be reported in the command and feature lockdown log page (bytes 13:08).

	Redfish/Swordfish	NVMe / NVMe- oF
LongDescription	This has three states: Enabled, Disabled, and Partial. • Enabled: All supported properties, as reported in the ConfigurationLockState, that are part of the TargetConfigurationLockLevel are locked. • Disabled: All supported properties, as reported in the ConfigurationLockState, that are part of the TargetConfigurationLockLevel are unlocked. • Partial: The properties, as reported in the ConfigurationLockState, that are part of the TargetConfigurationLockState, that are part of the TargetConfigurationLockLevel are not consistently locked or unlocked. Services shall reject modification requests that contain the value Partial.	Command and Feature Lockdown is used to prohibit the execution of commands submitted to NVM Express controllers and/ or Management Endpoints in an NVM subsystem. Commands and Feature Identifiers are defined with the following scopes: • Admin Command Set commands defined by the Opcode field; • Set Features command features defined by the Feature Identifier field; • Management Interface Command Set commands defined by the Opcode field; • Management Interface Command Set commands defined by the Opcode field; and • PCIe Command Set commands defined by the Opcode field (refer to the NVM Express Management Interface Specification).

	Redfish/Swordfish	NVMe / NVMe- oF
Mandatory	Optional	Mandatory to implement OACS; FirmwareCommit feature lockdown support is optional. If able to be supported (in log page 14), use the lockdown command to lock and unlock correspond to client requests.
Notes	See section Mapping NVMe Command and Feature Lockdown to "ConfigurationLocked" for detailed behavior and mapping description.	

$6.11.2.29\ NVMe. NVMe Configuration Lock State. Firmware Image Download$

The mapping for NVMe.NVMeConfigurationLockState.FirmwareImageDownload is summarized in Table 278.

 $Table\ 278: NVMe. NVMeConfiguration Lock State. Firmware Image Download\ mapping$

	Redfish/Swordfish	NVMe / NVMe-oF
Property	NVMe.NVMeConfigurationLockState.FirmwareImageDownload	NVM Spec: Property /
		Field:
		NVMe 2.od: Lockdown -
		NVM Spec:
		Section:Figure
		NVMe 2.od: Section 5.19:
		Figure 292 - 06:00)
		Get log page specifying
		and controlling the
		Command and Feature
		Lockdown (Log Page
		Identifier 14h) NVM
		Spec: Section:Figure
		NVMe 2.od: Section

	Redfish/Swordfish	NVMe / NVMe-oF
		5.16.1.20 (Figure 260), bytes 13:08 Log page indicating which commands and features are supported and currently set.
Type	Drive.v1_20_0.ConfigLockOptions • Unlocked: Command is supported, able to be locked, and the current state is unlocked. • Locked: Command is supported, able to be locked, and the current state is locked. • LockdownUnsupported: Command is supported, able to be locked, and the current state is locked. • CommandUnsupported: Command is not supported, therefore lockdown does not apply.	Log Page
Description	Ability to perform the NVMe defined FirmwareImageDownload command.	If the FirmwareImageDownload feature is able to be locked down, it's corresponding opcode, 11h, will be reported in the command and feature lockdown log page (bytes 13:08).
LongDescription	This has three states: Enabled, Disabled, and Partial. • Enabled: All supported properties, as reported in the ConfigurationLockState, that are part of the TargetConfigurationLockLevel are locked. • Disabled: All supported properties, as reported in the ConfigurationLockState, that are part of the TargetConfigurationLockLevel are unlocked. • Partial: The properties, as reported in the ConfigurationLockState, that are part of the TargetConfigurationLockState, that are part of the TargetConfigurationLockLevel are not consistently locked or unlocked. Services shall reject modification requests that contain the value Partial.	Command and Feature Lockdown is used to prohibit the execution of commands submitted to NVM Express controllers and/or Management Endpoints in an NVM subsystem. Commands and Feature Identifiers are defined with the following scopes: • Admin Command Set commands defined by the Opcode field; • Set Features command features defined by the Feature Identifier field; • Management Interface

	Redfish/Swordfish	NVMe / NVMe-oF
		Command Set commands defined by the Opcode field; and • PCIe Command Set commands defined by the Opcode field (refer to the NVM Express Management Interface Specification).
Mandatory	Optional	Mandatory to implement OACS; FirmwareImageDownload feature lockdown support is optional. If able to be supported (in log page 14), use the lockdown command to lock and unlock correspond to client requests.
Notes	See section Mapping NVMe Command and Feature Lockdown to "ConfigurationLocked" for detailed behavior and mapping description.	

$6.11.2.30\ NVMe. NVMe Configuration Lock State. Lockdown$

The mapping for NVMe.NVMeConfigurationLockState.Lockdown is summarized in Table 279.

Table 279: NVMe.NVMeConfigurationLockState.Lockdown mapping

	Redfish/Swordfish	NVMe / NVMe-oF
Property	NVMe.NVMeConfigurationLockState.Lockdown	NVM Spec: Property /
		Field:
		NVMe 2.od: Identify
		Command / Identify
		Controller data structure
		(CNS 01h) - Optional
		Admin Command
		Support (OACS)
		NVM Spec:
		Section:Figure
		NVMe 2.od: Section
		5.17.2.1: Figure 275 -

	Redfish/Swordfish	NVMe / NVMe-oF
		257:256, Bit 10) Get log page specifying the Command and Feature Lockdown (Log Page Identifier 14h) NVM Spec: Section:Figure NVMe 2.od: Section 5.16.1.20
Туре	Drive.v1_20_o.ConfigLockOptions • Unlocked: Command is supported, able to be locked, and the current state is unlocked. • Locked: Command is supported, able to be locked, and the current state is locked. • LockdownUnsupported: Command is supported, able to be locked, and the current state is locked. • CommandUnsupported: Command is not supported, therefore lockdown does not apply.	Log Page
Description	Ability to perform the NVMe defined Lockdown command.	The Lockdown command is used to control the Command and Feature Lockdown capability which configures the prohibition or allowance of execution of the specified command or Set Features command targeting a specific Feature Identifier. After a successful completion of a Lockdown command prohibiting a command or Feature Identifier, all controllers, if applicable, and all management endpoints, if applicable, in the NVM subsystem behave as requested.
LongDescription	This has three states: Enabled, Disabled, and	Command and Feature

	Redfish/Swordfish	NVMe / NVMe-oF
	Partial. • Enabled: All supported properties, as reported in the ConfigurationLockState, that are part of the TargetConfigurationLockLevel are locked. • Disabled: All supported properties, as reported in the ConfigurationLockState, that are part of the TargetConfigurationLockLevel are unlocked. • Partial: The properties, as reported in the ConfigurationLockState, that are part of the TargetConfigurationLockLevel are not consistently locked or unlocked. Services shall reject modification requests that contain the value Partial.	Lockdown is used to prohibit the execution of commands submitted to NVM Express controllers and/or Management Endpoints in an NVM subsystem. Commands and Feature Identifiers are defined with the following scopes: • Admin Command Set commands defined by the Opcode field; • Set Features command features defined by the Feature Identifier field; • Management Interface Command Set commands defined by the Opcode field; and • PCIe Command Set command Set commands defined by the Opcode field (refer to the NVM Express Management Interface Specification).
Mandatory	Optional	Mandatory to implement OACS; Lockdown feature is optional. If able to be supported (in log page 14), use the lockdown command to lock and unlock correspond to client requests.
Notes	See section Mapping NVMe Command and Feature Lockdown to "ConfigurationLocked" for detailed behavior and mapping description.	

$6.11.2.31\ NVMe. NVMe Configuration Lock State. Security Send$

The mapping for NVMe.NVMeConfigurationLockState.SecuritySend is summarized in Table 280.

Table 280: NVMe.NVMeConfigurationLockState.SecuritySend mapping

	Redfish/Swordfish	NVMe / NVMe-oF
Property	NVMe.NVMeConfigurationLockState.SecuritySend	NVM Spec: Property / Field: NVMe 2.od: Identify Command / Identify Controller data structure (CNS 01h) - Optional Admin Command Support (OACS) NVM Spec: Section:Figure NVMe 2.od: Section 5.17.2.1: Figure 275 - 257:256, Bytes 13:08) Get log page specifying the Command and Feature Lockdown (Log Page Identifier 14h) NVM Spec: Section:Figure NVMe 2.od: Section 5.16.1.20 (Figure 260)
Type	Drive.v1_20_0.ConfigLockOptions • Unlocked: Command is supported, able to be locked, and the current state is unlocked. • Locked: Command is supported, able to be locked, and the current state is locked. • LockdownUnsupported: Command is supported, able to be locked, and the current state is locked. • CommandUnsupported: Command is not supported, therefore lockdown does not apply.	Log Page
Description	Ability to perform the NVMe defined SecuritySend command.	If the SecuritySend feature is able to be locked down, it's corresponding opcode, 81h, will be reported in the command and feature

	Redfish/Swordfish	NVMe / NVMe-oF
		lockdown log page (bytes 13:08).
LongDescription	This has three states: Enabled, Disabled, and Partial. • Enabled: All supported properties, as reported in the ConfigurationLockState, that are part of the TargetConfigurationLockLevel are locked. • Disabled: All supported properties, as reported in the ConfigurationLockState, that are part of the TargetConfigurationLockLevel are unlocked. • Partial: The properties, as reported in the ConfigurationLockState, that are part of the TargetConfigurationLockLevel are not consistently locked or unlocked. Services shall reject modification requests that contain the value Partial.	Command and Feature Lockdown is used to prohibit the execution of commands submitted to NVM Express controllers and/or Management Endpoints in an NVM subsystem. Commands and Feature Identifiers are defined with the following scopes:
Mandatory	Optional	Mandatory to implement OACS; SecuritySend feature lockdown support is optional. If able to be supported (in log page

	Redfish/Swordfish	NVMe / NVMe-oF
		14), use the lockdown command to lock and unlock correspond to client requests.
Notes	See section Mapping NVMe Command and	
	Feature Lockdown to	
	"ConfigurationLocked" for detailed behavior	
	and mapping description.	

6.11.2.32 NVMe.NVMeConfigurationLockState.VPDWrite

 $The \ mapping \ for \ \texttt{NVMeConfigurationLockState.VPDWrite} \ is \ summarized \ in \ Table \ \textbf{281}.$

Table 281: NVMe.NVMeConfigurationLockState.VPDWrite mapping

	Redfish/Swordfish	NVMe / NVMe-oF
Property	NVMe.NVMeConfigurationLockState.VPDWrite	NVM Spec: Property / Field: NVMe 2.od: Identify Command / Identify Controller data structure (CNS 01h) - Optional Admin Command Support (OACS) NVM Spec: Section: Figure NVMe 2.od: Section 5.17.2.1: Figure 275 - 257:256) Get log page specifying the Command and Feature Lockdown (Log Page Identifier 14h) NVM Spec: Section: Figure NVMe 2.od: Section 5.16.1.20 (Figure 260)
Type	Drive.v1_20_0.ConfigLockOptions • Unlocked: Command is supported, able to be locked, and the current state is unlocked. • Locked: Command is supported, able to be	Log Page

	Redfish/Swordfish	NVMe / NVMe-oF
	locked, and the current state is locked. • LockdownUnsupported: Command is supported, able to be locked, and the current state is locked. • CommandUnsupported: Command is not supported, therefore lockdown does not apply.	
Description	Ability to perform the NVMe defined VPDWrite command.	If the VPDWrite feature is able to be locked down, it's corresponding opcode, 81h, will be reported in the command and feature lockdown log page (bytes 13:08).
LongDescription	This has three states: Enabled, Disabled, and Partial. • Enabled: All supported properties, as reported in the ConfigurationLockState, that are part of the TargetConfigurationLockLevel are locked. • Disabled: All supported properties, as reported in the ConfigurationLockState, that are part of the TargetConfigurationLockLevel are unlocked. • Partial: The properties, as reported in the ConfigurationLockState, that are part of the TargetConfigurationLockState that are part of the TargetConfigurationLockLevel are not consistently locked or unlocked. Services shall reject modification requests that contain the value Partial.	Command and Feature Lockdown is used to prohibit the execution of commands submitted to NVM Express controllers and/or Management Endpoints in an NVM subsystem. Commands and Feature Identifiers are defined with the following scopes: • Admin Command Set commands defined by the Opcode field; • Set Features command features defined by the Feature Identifier field; • Management Interface Command Set commands defined by the Opcode field; and • PCIe Command Set commands defined by the Opcode field (refer to the NVM Express Management Interface Specification).
Mandatory	Optional	Mandatory to implement OACS; VPDWrite feature

	Redfish/Swordfish	NVMe / NVMe-oF
		lockdown support is optional. If able to be supported (in log page 14), use the lockdown command to lock and unlock correspond to client requests.
Notes	See section Mapping NVMe Command and Feature Lockdown to "ConfigurationLocked" for detailed behavior and mapping description.	

6.11.2.33 PhysicalLocation.Info

The mapping for PhysicalLocation. Info is summarized in Table 282.

Table 282: PhysicalLocation.Info mapping

	Redfish/Swordfish	NVMe / NVMe-oF
Property	PhysicalLocation.Info	N/A
Type	String	N/A
Mandatory	Do Not Implement	
Notes	This property has been deprecated.	

6.11.2.34 Physical Location. InfoFormat

The mapping for PhysicalLocation. InfoFormat is summarized in Table 283.

Table 283: PhysicalLocation.InfoFormat mapping

	Redfish/Swordfish	NVMe / NVMe-oF
Property	PhysicalLocation.InfoFormat	N/A
Type	String	N/A
Mandatory	Do Not Implement	
Notes	This property has been deprecated.	

6.11.2.35 PhysicalLocation.PartLocation

The mapping for PhysicalLocation. PartLocation is summarized in Table 284.

Table 284: PhysicalLocation.PartLocation mapping

	Redfish/Swordfish	NVMe / NVMe-oF
Property	PhysicalLocation.PartLocation	N/A
Type	Boolean	N/A
Description	An indication of whether the drive is accessible from multiple paths.	N/A
LongDescription	This property shall indicate whether the drive is accessible by an initiator from multiple paths allowing for failover capabilities upon a path failure.	N/A
Mandatory	Recommended Mandatory if drive is dual-ported.	
Notes	The drive should support this property to be filled in by a layered process (e.g., BMC). Support for any other properties in PhysicalLocation are at the discretion of the vendor.	

6.11.2.36 PredictedMediaLifetLeftPercent

The mapping for PredictedMediaLifetLeftPercent is summarized in Table 285.

Table 285: PredictedMediaLifetLeftPercent mapping

	Redfish/Swordfish	NVMe / NVMe-oF
Property	PredictedMediaLifetLeftPercent	NVM Spec Property / Field: Get Log Page – SMART, Health Information Log (Log Identifier 02h) / Percentage Used NVM Spec: Section:Figure NVMe 2.0: Section 5.16.1.3: Figure 207: Byte 05
Type	Decimal	Decimal range: 0% - 255%
Description	The percentage of reads and writes that are predicted to be available for the media.	Contains a vendor specific estimate of the percentage of NVM subsystem life used based on the actual usage and the manufacturer's prediction of NVM life.
LongDescription	This property shall contain an indicator of the percentage of life	Contains a vendor specific estimate of the percentage of NVM subsystem

	Redfish/Swordfish	NVMe / NVMe-oF
	remaining in the drive's media.	life used based on the actual usage and the manufacturer's prediction of NVM life. A value of 100 indicates that the estimated endurance of the NVM in the NVM subsystem has been consumed, but may not indicate an NVM subsystem failure. The value is allowed to exceed 100. Percentages greater than 254 shall be represented as 255. This value shall be updated once per power-on hour (when the controller is not in a sleep state).
Mandatory	Mandatory	Optional
Notes	Maps to percentage used in SMART information log	This value shall be scaled to a value between 0% - 100% Calculate resulting value as 100 - value reported (PercentageUsed). Refer to the JEDEC JESD218A standard for SSD device life and endurance measurement techniques.

6.11.2.37 Protocol

The mapping for Protocol is summarized in Table 286.

Table 286: Protocol mapping

	Redfish/Swordfish	NVMe / NVMe-oF
Property	Protocol	N/A
Type	Protocol.Protocol	N/A
Description	The protocol that this drive currently uses to communicate to the storage controller.	N/A
LongDescription	This property shall contain the protocol that the associated drive currently uses to communicate to the storage controller for this system.	N/A
Mandatory	Mandatory	

	Redfish/Swordfish	NVMe / NVMe-oF
Notes	Possible values (long list)	NVMe Drives shall report "NVMe".

6.11.2.38 Revision

The mapping for Revision is summarized in Table 287.

Table 287: Revision mapping

	Redfish/Swordfish	NVMe / NVMe-oF
Property	Revision	NVM Spec Property / Field: Identify Command / Identify Controller Data Structure (CNS 01h) / Firmware Revision (FR) NVM Spec: Section:Figure NVMe 2.0: section 5.17.2.1: Figure 275: Bytes 64:71
Type	String	String
Description	The revision of this drive. This is typically the firmware or hardware version of the drive.	Contains the currently active firmware revision, as an ASCII string, for the domain of which this controller is a part.
LongDescription	This property shall contain the manufacturer-defined revision for the associated drive.	Contains the currently active firmware revision, as an ASCII string, for the domain of which this controller is a part.
Mandatory	Mandatory	Mandatory
Notes		Return the currently active firmware revision information. This is the same revision information that may be retrieved with the Get Log Page command, refer to NVMe Base specification 2.0, section 5.16.1.4

6.11.2.39 RotationSpeedRPM

The mapping for RotationSpeedRPM is summarized in Table 288.

Table 288: RotationSpeedRPM mapping

	Redfish/Swordfish	NVMe / NVMe-oF
Property	RotationSpeedRPM	NVM Spec Property / Field: Get Log Page - Rotational Media Information Log (Log ID 16h) / Nominal Rotational Speed (NRS) NVM Spec: Section:Figure NVMe 2.0: section 5.16.1.22: Figure 263: Bytes 4:5
Type	Decimal	Decimal
Description	An indication of whether the drive is accessible from multiple paths.	Nominal rotational speed in revolutions per minute while the current Power State is o
LongDescription	This property shall indicate whether the drive is accessible by an initiator from multiple paths allowing for failover capabilities upon a path failure.	This log page provides rotational media information (refer to section 8.20) for Endurance Groups that store data on rotational media. The information provided is retained across power cycles and resets.
Mandatory	Optional If MediaType == SSD, Do Not Implement.	I/O Controller: Optional Admin Controller: Prohibited Discovery Controller: Prohibited
Notes		Nominal rotational speed in revolutions per minute while the current Power State is 0 Supported Values / Descriptions: 0000h Not reported 0001h This value shall not be used. FFFFh Reserved All other values Nominal rotational speed in revolutions per minute while the current Power State is 0

6.11.2.40 SKU

The mapping for SKU is summarized in Table 289.

Table 289: SKU mapping

	Redfish/Swordfish	NVMe / NVMe-oF
Property	SKU	N/A
Туре	String	N/A

	Redfish/Swordfish	NVMe / NVMe-oF
Description	The SKU for this drive.	N/A
LongDescription	This property shall contain the stock-keeping unit (SKU) number for this drive.	N/A
Mandatory	Mandatory	
Notes	The drive should support this property to be filled in by a layered process (e.g., OEM manufacturing).	

6.11.2.41 SerialNumber

The mapping for SerialNumber is summarized in Table 290.

Table 290: SerialNumber mapping

	Redfish/Swordfish	NVMe / NVMe-oF
Property	SerialNumber	NVM Spec Property / Field: Identify Command / Identify Controller Data Structure (CNS o1h): Serial Number (SN) NVM Spec: Section:Figure NVMe 2.0: section 5.17.2.1: Figure 275: Bytes 04:23
Type	String	String
Description	The serial number for this drive.	Contains the serial number for the NVM subsystem that is assigned by the vendor as an ASCII string.
LongDescription	This property shall contain the manufacturer-allocated number that identifies the drive.	Contains the serial number for the NVM subsystem that is assigned by the vendor as an ASCII string.
Mandatory	Mandatory	I/O Controller: Mandatory Admin Controller: Mandatory Discovery Controller: Restricted
Notes		Each identifier is in big endian format. Refer to NVMe 2.0 Base specification section 4.5.1 for unique identifier requirements. Refer to NVMe 2.0 Base specification section 1.4.2 for ASCII string requirements

6.11.2.42 Status.State

The mapping for Status.state is summarized in Table 291.

Table 291: Status.State mapping

	Redfish/Swordfish	NVMe / NVMe-oF
Property	Status.State	NVM Spec Property / Field: Property Get Command / CSTS (Offset 1Ch) – Controller Status: Ready (RDY) - NVM Spec: Section:Figure NVMe 2.0: section 3.1.3.6: Figure 47: Bit 00
Туре	Resource.State (enum)	Enum
Description	The known state of the resource, such as, enabled.	This bit is set to '1' when the controller is ready to process submission queue entries after CC.EN is set to '1'. This bit shall be cleared to '0' when CC.EN is cleared to '0' once the controller is ready to be re-enabled
LongDescription	This property shall indicate whether and why this component is available. Enabled indicates the resource is available. Disabled indicates the resource has been intentionally made unavailable but can be enabled. Offline indicates the resource is unavailable intentionally and requires action to make it available. InTest indicates that the component is undergoing testing. Starting indicates that the resource is becoming available. Absent indicates the resource is physically unavailable.	This bit is set to '1' when the controller is ready to process submission queue entries after CC.EN is set to '1'. This bit shall be cleared to '0' when CC.EN is cleared to '0' once the controller is ready to be re-enabled
Mandatory	Optional Mandatory for NVM Drives	Mandatory
Notes	Possible values: Enabled / Disabled / StandbyOffline / StandbySpare / InTest / Starting / Absent /	The drive should support this property to be filled in by a higher level client (e.g., BMC). The drive

Redfish/Swordfish	NVMe / NVMe-oF
UnavailableOffline / Deferring / Quiesced / Updating / Qualified	can self-set this drive to Enabled / Disabled / InTest /Updating. If any controller in the drive is set to Enabled, set to "Enabled". If all controllers are set to disabled, set to "Disabled". If a firmware update is in progress, set to "Updating". If the drive is running a self-test, set to "InTest".

6.11.2.43 Status.Health

The mapping for Status. Health is summarized in Table 292.

Table 292: Status. Health mapping

	Redfish/Swordfish	NVMe / NVMe-oF
Property	Status.Health	NVM Spec Property / Field: Get Log Page – SMART / Health Information Log (Log ID 02h) / Critical Warning NVM Spec: Section:Figure NVMe 2.0: Section 5.16.1.3, Figure 207: Byte 00
Type	Resource.Health	Byte field
Description	The health state of this resource in the absence of its dependent resources.	This field indicates critical warnings for the state of the controller. Each bit corresponds to a critical warning type
LongDescription	This property shall represent the health state of the resource without considering its dependent resources. The values shall conform to those defined in the Redfish Specification.	This field indicates critical warnings for the state of the controller. Each bit corresponds to a critical warning type; multiple bits may be set to '1'. If a bit is cleared to '0', then that critical warning does not apply. Critical warnings may result in an asynchronous event notification to the host. Bits in this field represent the current associated state and are not persistent.
Mandatory	Optional	I/O Controller: Mandatory

	Redfish/Swordfish	NVMe / NVMe-oF
	Mandatory for NVM Drives.	Admin Controller: Optional Discovery Controller: Prohibited
Notes	Possible Values: OK / Warning / Critical	Report to same value as set for worst-case controller Status. Health. Bits / Definitions 7:6 Reserved 5 If set to '1', then the Persistent Memory Region has become readonly or unreliable. 4 If set to '1', then the volatile memory backup device has failed. This field is only valid if the controller has a volatile memory backup solution. 3 If set to '1', then all of the media has been placed in read only mode. The controller shall not set this bit to '1' if the read-only condition on the media is a result of a change in the write protection state of a namespace. 2 If set to '1', then the NVM subsystem reliability has been degraded due to significant media related errors or any internal error that degrades NVM subsystem reliability. 1 If set to '1', then a temperature is: a) greater than or equal to an over temperature threshold; or b) less than or equal to an under temperature threshold. o If set to '1', then the available spare capacity has fallen below the threshold.

6.11.2.44 StatusIndicator

The mapping for StatusIndicator is summarized in Table 293.

Table 293: StatusIndicator mapping

	Redfish/Swordfish	NVMe / NVMe-oF
Property	StatusIndicator	N/A
Туре	enum (StatusIndicator)	N/A
Description	An indication of whether the drive is accessible from multiple paths.	N/A
LongDescription	This property shall indicate whether the drive is accessible by an initiator from multiple paths allowing for failover capabilities upon a path failure.	N/A
Mandatory	Mandatory	
Notes	Multiple values possible. Relevant values for NVMe standalone drives: OK, Fail, PredictiveFailureAnalysis.	The drive should support this property to be filled in by a higher level client (e.g., BMC). The drive can self-set this drive only to OK (or potentially fail, but only if the property has not been set by higher-level software).

${\bf 6.11.2.45}\ Target Configuration Lock Level$

The mapping for TargetConfigurationLockLevel is summarized in Table 294.

Table 294: TargetConfigurationLockLevel mapping

	Redfish/Swordfish	NVMe / NVMe-oF
Property	TargetConfigurationLockLevel	N/A
Туре	enum (TargetConfigurationLockLevel)	N/A
Description	Indicates the target configuration lock level for the drive resource. This corresponds to the ConfigurationLock and ConfigurationLockState for the storage subsystem type.	N/A
LongDescription	This property shall indicate the target configuration lock level for the drive resource. This corresponds to the ConfigurationLock and ConfigurationLockState for	N/A

	Redfish/Swordfish	NVMe / NVMe-oF
	the storage subsystem type.	
Mandatory	Optional; Use when the subsystem contains endurance groups and sets, represented by StoragePool resources.	
Notes	The Standard enum is defined as the standard configuration lock level, corresponding to applying firmware, and updating security keys. See section Mapping NVMe Command and Feature Lockdown to "ConfigurationLocked" for detailed behavior and mapping description.	

6.11.2.46 WriteCacheEnabled

The mapping for WriteCacheEnabled is summarized in Table 295.

Table 295: WriteCacheEnabled mapping

	Redfish/Swordfish	NVMe / NVMe-oF
Property	SerialNumber	NVM Spec Property / Field: Get Features / Volatile Write Cache (Feature Identifier o6h) / Volatile Write Cache Enable (WCE) NVM Spec: Section: Figure NVMe 2.0: Section 5.27.1.4: Figure 321: Bit 00
Type	Boolean	Boolean
Description	An indication of whether the drive write cache is enabled.	This property shall indicate whether the drive write cache is enabled.
LongDescription	This property shall indicate whether the drive write cache is enabled.	This property shall indicate whether the drive write cache is enabled.
Mandatory	Optional Mandatory for NVMe Drives.	Optional
Notes		If set to '1', then the volatile write cache is enabled. If cleared to '0', then the volatile write cache is

Redfish/Swordfish	NVMe / NVMe-oF
	disabled

7 Other Feature Mapping

7.1 Introduction

There are additional features and functionality that are also desirable to be exposed via the Redfish/ Swordfish management ecosystems; however, there is not necessarily a clear mapping for these to a specific portion of the NVMe specification, or the functionality has a large component provided by the NVMe device implementer. This section provides an overview of the required functionality and presentation required to present a common, standardized interface to the Redfish/Swordfish clients.

7.2 Firmware Update

Firmware update is a required function to present comprehensive management. This is presented in Redfish through the "Update" service. The Update Service provides a standardized interface to all software and firmware update mechanisms throughout the server, storage, and networking environment, and as such, provides an abstracted, standardized interface that largely manages the acquisition from the client of the image files (and subsequent distribution of those to the designated targets), as well as very coarsegrained scheduling.

Note that this mechanism does not include any "active image" management capability (e.g., rollback).

7.2.1 Firmware update for NVMe Drives

NVMe drives shall support a standard implementation of the Redfish Update service. This is fundamentally a single-step invocation process on the update service that gets the image file from a specified URI using the SimpleUpdate action.

One parameter that shall be specified is the OperationApplyTime; this indicates when to apply the image. If not explicitly specified, the implementation should assume the request is to be applied immediately.

The values of the OperationApplyTime that shall be supported by NVMe drives are:

- Immediate
- OnReset

Example simple update request:

```
POST /redfish/v1/UpdateService/Actions/UpdateService.SimpleUpdate HTTP/1.1
Content-Type: application/json
Content-Length: <computed-length>

{
    "ImageURI": "https://192.168.1.250/images/dev1_update.bin"
    "@Redfish.OperationApplyTime": "OnReset"
}
```

The username and password parameters summarized in Table 296 may be required to access the image. Implementations should support these. Additionally, the implementation may support the Targets parameter to specify the list of devices on which to apply the image. If Targets is not specified, the image will be applied to all applicable devices.

Table 296:	Additional	parameters
------------	------------	------------

Parameter	Туре	Description
Username	String	The user name to access the URI specified by the ImageURI parameter.
Password	String	The password to access the URI specified by the ImageURI parameter.
Targets	Array	An array of strings that are URIs to resources that indicate where to apply the image.

The SimpleUpdate mechanism is fundamentally a "pull" mechanism (the implementation pulls a file from a target); the UpdateService also supports a "push" mechanism (the client "pushes" the image to the implementation as part of the request payload) that may also be implemented. For more information this mechanism, using the MultipartHttpPushUri property, is documented in the Redfish Specification.

7.2.1.1 Mapping Images to NVMe Capabilities

It will be up to the implementation to determine the NVMe specific parameters to use upon receipt of the image from the update service. However, the following general guidelines should be used to ensure behavioral consistency across implementations:

When receiving image:

- If open slots, the implementation can choose what open slot to use, and load the image to that slot
- If all slots are full, the implementation can choose (typically any slot except the currently active image).

After loaded to a slot, the implementation will mark the image as active. Based on the "apply time" setting, the implementation setting will activate the image either immediately, or set to activate on (the next) reset.

7.3 Security Management Protocols

NVMe specifies an optional channel for security protocol communication with controller devices, implemented as a pair of send and receive functions: Security Send (described in section 5.26 of NVMe) and Security Receive (section 5.25). These provide functionality equivalent to the SPC-5 SECURITY PROTOCOL IN and SECURITY PROTOCOL OUT commands.

Swordfish maps these Security Send and Security Receive commands to two StorageController actions:

- #StorageController.SecuritySend
- #StorageController.SecurityReceive

Swordfish restricts the allowable security protocol numbers to 0, 1 or 2 for the Security Receive action, and 1 or 2 for the Security Send action.

Where the security protocol data is passed as a base64-encoded string, opaque to the Swordfish/Redfish implementation.

7.4 Reporting Redfish/Swordfish Service URI to NVMe Subsystem

The NVMe specification provides a mechanism to set the address of the management agent for an NVMe Subsystem, which may then be set and retrieved using the Embedded Management Controller Address feature. Other management consumers may need to have a pointer to the Redfish/Swordfish service responsible for managing an NVMe Subsystem accessible through alternate management interfaces, such as via NVMe-MI.

The address of a management agent contained in a fabric interface manager is indicated in the NVMe 2.0d Base Specification Management Address List log page, in a Management Address Descriptor indicating a Management Address Type of 2h.

7.4.1 Implementation Guidance

The Swordfish service shall send the fully qualified system and redfish root URI as a string to the NVM device, https://<Systemname>:<port>/redfish/v1, where <systemname> and <port> correspond to the Swordfish service.

<Systemname> may be filled in with either FQDN or IP address, depending on the implementation.
Implementations should note network constraints such as certificates and DNS support or registrations when determining how to populate this field.

7.4.2 Background

Various entities on a network are able to request a management agent to perform management operations on NVM subsystems. A controller in an NVM subsystem uses the Management Addresses capability to indicate the network addresses of those management agents. When an NVM subsystem is provisioned in a storage system, the management addresses are established in the controller.

Management agents are able to be located in various networked entities, including:

- NVM subsystems;
- Fabric interface managers;
- · Embedded management controllers; and
- · Host software.

Each management address is represented as a uniform resource indicator as defined by RFC 3986.

7.5 Mapping NVMe Command and Feature Lockdown to "ConfigurationLocked"

7.5.1 NVMe Lockdown Command

In NVMe 2.od, the Lockdown was added. This provides a mechanism for granular control over execution of NVMe commands or Feature Identifiers.

There are many potential NVMe commands and Feature Identifiers that may be exposed, including vendor specific commands. In addition, the entire Lockdown command structure is optional within the NVMe command set.

From a Redfish/Swordfish client perspective, this can be confusing, and contains much more information than needed. In addition, locking the entire set of commands could leave some systems in an unusable state. Current client use cases are only interested in locking a subset of the commands. To address this, a set of properties has been added to Redfish and Swordfish to provide reporting and control.

7.5.2 ConfigurationLock, TargetConfigurationLockLevel, and ConfigurationLockState

The ConfigurationLock, TargetConfigurationLockLevel, and ConfigurationLockState properties are jointly used to manage lockdown of NVMe devices. These properties are enabled on the NVMe Subsystem, and may be mirrored to the Drive object (see "Implementing ConfigurationLock in Storage and Drive Resources" below).

The following example shows the properties in use for the NVMe Subsystem:

```
"ConfigurationLock": "Partial",
"TargetConfigurationLockLevel": "Baseline",
"NVMeSubsystemProperties": {
    "ConfigurationLockState": {
        "FirmwareCommit": "Unlocked",
        "Lockdown": "Locked",
        "SecuritySend": "LockdownUnsupported",
        "FirmwareImageDownload": "LockdownUnsupported",
        "VPDWrite": "CommandUnsupported"
}
```

7.5.2.1 ConfigurationLock

The ConfigurationLock, TargetConfigurationLockLevel, and ConfigurationLockState properties are jointly used to manage lockdown of NVMe devices. These properties are enabled on the NVMe Subsystem, and may be mirrored to the Drive object (see further information below).

The primary command to see the overall state of lockdown is ConfigurationLock. This has three states: Enabled, Disabled, and Partial. These restrict access to in-band configuration requests.

- Enabled: All supported properties, as reported in the ConfigurationLockState, that are part of the TargetConfigurationLockLevel are locked.
- Disabled: All supported properties, as reported in the ConfigurationLockState, that are part of the TargetConfigurationLockLevel are unlocked.
- Partial: The properties, as reported in the ConfigurationLockState, that are part of the TargetConfigurationLockLevel are not consistently locked or unlocked. This value is used for status reporting to indicate that the storage subsystem is partially locked and client action is recommended.

If lockdown is not supported on the subsystem, ConfigurationLock shall not be implemented.

If any or all of the properties or commands that are part of the TargetConfigurationLockLevelare not supported on the subsystem, the service shall ignore the unsupported features when determining whether the lock states match the client requested target state as part of setting ConfigurationLock to either Enabled or Disabled.

The Partial setting indicates that the device is in a state that does not map to either Enabled or Disabled. This may mean that the device has been configured from another interface, or it may indicate an error condition. Partial is to be rejected if specified in PATCH requests.

On initial configuration, if a user sees a Partial value in a response, it's an indicator they should PATCH the property to Enabled or Disabled to put the drive in a known state; however this may result in a failure if

the Lockdown itself is one of the locked commands, such as when the Lockdown NVMe command has been Enabled from the management interface to the drive.

Note: a standard event will be added to the Redfish/Swordfish events in a future release for this scenario.

7.5.2.2 TargetConfigurationLockLevel

As previously noted, the specific set of commands desired to be locked may vary. Groups of these are mapped to the TargetConfigurationLockLevel property for convenience.

The TargetConfigurationLockLevel property is a list of types that each map to a specific set of NVMe command and feature identifiers.

The Target Configuration Lock Level of Baseline maps to the following commands and feature identifiers:

- FirmwareCommit
- · FirmwareImageDownload
- · Lockdown
- SecuritySend
- VPDWrite

Other enums with diffent mappings will be added over time.

If the service receives a request to PATCH TargetConfigurationLockLevel when ConfigurationLock is not Disabled, the service shall attempt to apply the new settings. Any appropriate event notifications should be sent, such as ResourceEvents indicating changes to the TargetConfigurationLockLevel property.

If lockdown is not supported on the subsystem, TargetConfigurationLockLevel shall not be implemented.

7.5.2.3 ConfigurationLockState

The device may not support all of the requested properties in the selected level, particularly if the selected level has many properties, which is why the <code>ConfigurationLockState</code> property is required to also be implemented. The <code>ConfigurationLockState</code> property shows what command and feature identifiers the device has actually implemented, and their current state. It contains properties that correspond to NVMe command and feature identifiers.

The current state of each property may be reported as one of the following four states:

- Unlocked The command is supported, able to be locked, and is currently unlocked.
- Locked The command is supported and is currently locked.
- LockdownUnsupported The command is supported but is not able to be locked.
- CommandUnsupported The command is not supported, therefore lockdown does not apply.

Example:

```
"ConfigurationLockState": {
    "FirmwareCommit": "Unlocked",
    "Lockdown": "Locked",
    "SecuritySend": "LockdownUnsupported",
    "FirmwareImageDownload": "LockdownUnsupported",
    "VPDWriteMI": "CommandUnsupported"
}
```

7.5.3 Lockdown State Management

On the NVMe device, lockdown is not guaranteed to be persistent across resets. Therefore, the service shall routinely update its view of the drive property state relevant to the configuration lock. If changes to the configuration are detected and the service has received an explicit request from a client to set the configuration lock to Enabled or Disabled, the service:

- 1 shall reapply the client requested configuration lock state
- 2 should log the activity
- 3 should send an event indicating the configuration lock was set to the desired state. Note: a standard event will be added to the Redfish/Swordfish events in a future release for this scenario.

7.5.3.1 Expected Behavior from ConfigurationLock

Setting ConfigurationLock to Enabled may prevent the Redfish/Swordfish service itself from sending the specific commands. For example, if the Swordfish service is running in-band, a request for SecuritySend would fail when the ConfigurationLock is set. In this scenario, the Redfish/Swordfish service should return the PropertyValueResourceConflict message (Base message registry) to report that a request cannot be completed due to the ConfigurationLock being set. This message would be a more "user friendly" indicator of the failure.

```
"PropertyValueResourceConflict": {
    "Description": "Indicates that the requested write of a property value could not
    be completed due to the current state or configuration of another resource.",
    "LongDescription": "This message shall indicate that the requested write of a
    property could not be completed because the requested value of the property,
    which is a value supported by the implementation, cannot be accepted due to
    conflicts in the state or configuration of another resource.",
    "Message": "The property '%1' with the requested value of '%2' could not be
    written because the value conflicts with the state or configuration of the
    resource at '%3'.",
    "Severity": "Warning",
    "MessageSeverity": "Warning",
    "VersionAdded": "1.10.0",
    "NumberOfArgs": 3,
```

```
"ParamTypes": [
       "string",
        "string",
       "string"
    "ArgDescriptions": [
       "The name of the property for which a write was requested.",
        "The value of the property that is in conflict.",
        "The URI of the resource in conflict."
    "ArgLongDescriptions": [
       "This argument shall contain the name of the property for which a write was
      requested.",
       "This argument shall contain the value of the property that is in conflict.",
       "This argument shall contain the URI of the resource that is in conflict with
      the value of the requested property."
    "Resolution": "None."
},
```

7.5.4 Implementing ConfigurationLock in Storage and Drive Resources

The ConfigurationLock property of the Subsystem resource (the Storage object) shall be implemented as the primary client point of reference for the functionality. Clients should refer to Subsystem, as some types of NVMe devices may not have Drive objects.

For NVMe drive implementations, ConfigurationLock may also be implemented in the Drive resource. In this configuration, the property value shall reflect the value for the NVMe device's Subsystem. The Drive resource contains ConfigurationLock, TargetConfigurationLevel, and NVMe.ConfigurationLockState properties to mirror those in Storage.

7.6 Namespaces

Namespaces are part of a subsystem.

In order to create a namespace and make it usable, you must:

- Create namespace: this uses NVMe Namespace Management, which primarily involves creation / deletion, and setting/configuring namespace properties). See the following list of use cases in the Swordfish Scalable Storage Management API Users Guide for examples:
 - Provision a Namespace
 - Provision a Namespace with a specific LBA format
 - Provision a Namespace from NVM Set
- Attach namespace to appropriate initiators: this is referred to as NVMe namespace attachment
 which involves configuring access for the namespace through logical IO Controllers to initiators.

See the following list of use cases in the Swordfish Scalable Storage Management API Users Guide for examples:

- Attach a Namespace, and
- Detach a Namespace, for changing attachments

For exported namespaces, the following special rules apply:

- the namespace may not be created or deleted.
- attach and detach commands are supported; the access configuration itself may be modified but the namespace configuration may not

Refer to the Swordfish and NVMe-oF Whitepaper for detailed information on exported namespace creation / usage.

7.7 Managing a Single Namespace

Many NVMe devices only support a single namespace. The majority of these devices come with the Namespace already allocated, so the "Provision Namespace" step does not apply; if these devices are directly connected via PCIe, the Connection management (done through Attach / Detach namespace) may also not be required. If the device supports multiple IO controller attachments, these configuration steps will be required.

If a client attempts to Create or Delete a namespace on a device that has a single, static namespace, the following error types shall be returned: - Create Namespace: Return an error of type "CreateLimitReachedForResource" from the Redfish base message registry - Delete Namespace: Return an error of type "ResourceCannotBeDeleted" from the Redfish base message registry

7.8 Multiple Namespace Management

NVMe devices may support dynamic namespace creation of namespaces, particularly when the device supports more than one namespace. This feature is generally referred to in NVMe as "namespace management". Multiple properties have been instrumented across the Swordfish objects collectively which describe the capabilities and behaviors of the device, distributed through the Domain, Subsystem, Namespace, and Controller (I/O) objects. These properties reflect the aggregate attributes required to describe the current state of the overall NVMe Subsystem. If the Domain object is not implemented, this means that there is an implicit, single domain spanning the NVM Subsystem. If Domain is implemented, the Domain object(s) will provide the scope to which each set of properties applies.

```
Domains:
    ```json
 "MaxNamespacesSupportedPerController": 10
 ...
```

```
Subsystem:

'``json

"NVMeSubsystemProperties": {

 "MaxNamespaceSupported": 2,

 "SharedNamespaceControllerAttachmentSupported": true
}

Namespace:

'``json

"NVMeNamespaceProperties": {

 "SupportsMultipleNamespaceAttachments": true
}

Controllers:

'``json

"NVMeControllerProperties": {

 "MaxNamespaceAttachmentsAllowed": 4
},

...
```

The Swordfish NVMe Namespace Management feature and profile

(SwordfishNVMeNamespaceManagement) correspond to supporting this set of properties. This should be instrumented in the Swordfish Features registry to advertise support for NVMe Namespace Management.

# 7.9 Configuring Connections

When using fabric interfaces, Connection objects are used to describe the links between the target and initiators, as well as to describe / configure the expected access rights across the connection. A single Connection can be used for multiple volumes (namespaces) that are to have the same fabric connectivity between a set of targets and set of initiators.

#### 7.9.1 Connection Properties

Connections are described by defining the access rights for specific volumes (namespaces), as well as linking Endpoints together through either an explicit list, or using the EndpointGroup objects.

#### 7.9.2 NVMe Properties

For NVMe Endpoint definition, both the ConnectedEntities and Identifiers shall follow the below guidance:

- ConnectedEntities shall include an entry corresponding to the object that is the focus of the Endpoint (e.g., NVMe Subsystem or namespace)
- Identifiers shall include a reference to the unique identifier corresponding to the object that is the focus of the Endpoint (e.g., Subsystem NQN, Namespace NQN)
- EndpointProtocol shall be defined.

ConnectedEntities should also include entries for any corresponding NetworkDeviceFunctions, linking specific NDFs of interest to the Endpoint-specified properties.

#### 7.9.2.1 NVMe-oF Specific Usage

When using NVMe-oF, there are specific properties in the Endpoint corresponding to the target side usage that should be populated.

For transports that use IP addressing (e.g., RDMA, TCP), the NVMe transport service identifier shall be mapped to the Port property within the IPTransportDetails for the Endpoint. For NVMe/RoCEv2, NVMe/iWARP and NVMe/TCP, the default value is 4420. For NVMe/TCP, valid port values are TCP port

4420, and the TCP ports in the port number range from 49152 to 65535. The transport service identifier (Port) shall not be implemented for NVMe/FC implementations.

# Appendix A: Objects without a direct mapping to the NVMe model

#### A.1: Overview

There are a number of objects that are required for the proper integration of NVMe support within Redfish and Swordfish, but which are not supported by an entity that can be mapped directly from the various NVM Specifications. Information about these related but un-mapped objects are defined elsewhere in the documentation provided with each Swordfish release.

They are summarized in Table A.1 for ease of use, including:

- · Object Name
- NVMe Device Expected Usage

Table A.1: Related Objects

Object	NVMe Device Expected Usage
NetworkAdapter	NVMe-oF Subysystems, Network-Attach Drives
Port (on NetworkAdapter)	NVMe-oF Subysystems, Network-Attach Drives
NetworkDeviceFunction	NVMe-oF Subysystems, Network-Attach Drives
Fabric	NVMe-oF Subysystems, Network-Attach Drives and arrays
Connection	NVMe-oF Subysystems, Network-Attach Drives and arrays
Endpoint	NVMe-oF Subysystems, Network-Attach Drives and arrays
Endpoint Group	NVMe-oF Subysystems, Network-Attach Drives and arrays
Switch	NVMe-oF Subysystems, Network-Attach Drives and arrays
Port (on switch)	NVMe-oF Subysystems, Network-Attach Drives and arrays
EthernetInterface	NVMe-oF Subysystems, Network-Attach Drives and arrays, EBOF/ JBOF
Manager	EBOF/JBOF, Complex devices, Arrays

Object	NVMe Device Expected Usage	
NetworkProtocol	EBOF/JBOF, Complex devices, Arrays	

Required usage of objects and their properties are contained in the relevant Swordfish profiles. For example, for Ethernet-Attach drives, the NetworkAdapter, Port, and NetworkDeviceFunction required properties are specified as part of the "Ethernet-Attach NVMe Drive" profile.

#### A.2: Related Use Cases

The Swordfish Scalable Storage Management API User's Guide contains real-world examples of how clients will interact with an implementation. Table A.2 summarizes the NVMe use cases as of 28 January 2024.

Table A.2: NVMe Use Case Summary

Title	Description	
Attach a Namespace	Attach a Namespace	
Deprovision a Namespace	Deprovision a Namespace	
Detach a Namespace	Detach a Namespace	
Provision a Namespace	Provision a Namespace	
Provision an NVM Set with a Namespace	Provision an NVM Set associated with a Namespace	
Report capacity for a Namespace	Report capacity for a Namespace	
Report remaining life for a Namespace	Report remaining life for a Namespace	

# **Appendix B: Bibliography**

#### **B.1** Overview

The following referenced documents provide important support for the application of this document. For dated references, only the edition cited applies. For undated references, the latest edition of the referenced document (including any amendments) applies.

## **B.2** Informational references

The informational references are summarized in Table B.1.

Table B.1: Informational References

Tag	Title (Version)	Author	URL
Profiles	Swordfish Profile Bundle	SNIA	https://snia.org/swordfish-profile- bundle/release/latest
UsersGuide	Swordfish Scalable Storage Management API User's Guide	SNIA	https://snia.org/swordfish-users- guide/release/latest